CONTRACT NO: HK/2011/07

WANCHAI DEVELOPMENT PHASE II AND CENTRAL WANCHAI BYPASS SAMPLING, FIELD MEASUREMENT AND TESTING WORK (STAGE 2)

ENVIRONMENTAL PERMIT NO. EP-122/2002/D

MONTHLY ENVIRONMENTAL MONITORING & AUDIT REPORT

- JANUARY 2014 -

CLIENTS:

Civil Engineering and Development Department PREPARED BY:

Lam Geotechnics Limited

11/F Centre Point 181-185 Gloucester Road, Wanchai, H.K.

Telephone: (852) 2882-3939
Facsimile: (852) 2882-3331
E-mail: info@lamenviro.com
Website: http://www.lamenviro.com

CERTIFIED BY:

Raymond Dai

Environmental Team Leader

DATE:

7 February 2014



Ref.: AACWBIECEM00_0_4887L.14

7 February 2014

By Post and Fax (2691 2649)

AECOM Asia Company Limited 11/F, Tower 2 Grand Central Plaza 138 Shatin Rural Committee Road Shatin, New Territories Hong Kong

Attention: Mr. Conrad Ng

Dear Sir,

Re: Wan Chai Development Phase II and Central-Wan Chai Bypass

<u>Monthly Environmental Monitoring and Audit Report (January 2014) for EP-122/2002/D</u>

Reference is made to the Environmental Team's submission of the captioned Monthly Environmental Monitoring and Audit (EM&A) Report for January 2014 received by e-mail on 7 February 2014.

Please be informed that we have no adverse comment on the captioned submission. We write to verify the captioned submission in accordance with Condition 4.6 in the captioned Environmental Permit.

Thank you very much for your kind attention and please do not hesitate to contact the undersigned should you have any queries.

Yours sincerely,

David Yeung

Independent Environmental Checker

c.c.

CEDD AECOM Mr. Patrick Keung

Mr. Francis Leong / Mr. Stephen Lai

Lam

Mr. Raymond Dai

by fax: 2577 5040

by fax: 2691 2649

by fax: 2882 3331

Q:\Projects\AACWBIECEM00\Corr\AACWBIECEM00_0_4887L.14.doc



TABLE OF CONTENTS

EXE	ECUTIV	E SUMMARY	3
1	INTR	ODUCTION	5
	1.1	Scope of the Report	
	1.2	Structure of the Report	
2		JECT BACKGROUND	
2	PROC		
	2.1	Background	
	2.2	Scope of the Project and Site Description	
	2.3	Project Organization and Contact Personnel	8
3	STAT	US OF REGULATORY COMPLIANCE	10
	3.1	Status of Environmental Licensing and Permitting under the Project	10
4	MON	TORING REQUIREMENTS	11
	4.1	Noise Monitoring	11
	4.2	Air Quality Monitoring	12
5	MON	TORING RESULTS	14
	5.1	Noise Monitoring Results	14
	5.2	Air Quality Monitoring Results	15
	5.3	Waste Monitoring Results	16
6	COM	PLIANCE AUDIT	17
	6.1	Noise Monitoring	17
	6.2	Air Quality Monitoring	17
	6.3	Review of the Reasons for and the Implications of Non-compliance	17
	6.4	Summary of action taken in the event of and follow-up on non-compliance	17
7	CUMI	ULATIVE CONSTRUCTION IMPACT DUE TO THE CONCURRENT	
	PRO	JECTS	18
8	ENVI	RONMENTAL SITE AUDIT	19
9	COMPLAINTS, NOTIFICATION OF SUMMONS AND PROSECUTION2		
40	CON		0.4

LIST OF TABLES

Table 2.1	Schedule 2 Designated Projects under this Project
Table 2.2	Contact Details of Key Personnel
Table 3.1	Summary of the current status on licences and/or permits on environmental
	protection pertinent to the Project
Table 3.2	Cumulative Summary of Valid Licences and Permits under Contract no. HK/2012/08
Table 4.1	Continuous Noise Monitoring Stations
Table 4.2	Air Quality Monitoring Stations
Table 5.1	Continuous Noise Monitoring Stations for Contract no. HK/2012/08
Table 5.2	Air Quality Monitoring Station for Contract no. HK/2012/08
Table 5.3	Details of Waste Disposal for Contract no. HK/2012/08
Table 8.1	Summary of Environmental Inspections for Contract no. HK/2012/08
Table 9.1	Cumulative Statistics on Complaints
Table 9.2	Cumulative Statistics on Successful Prosecutions
Table 10.1	Summary of Key Construction Activities of Individual Contract(s) to be
	commenced in Coming Reporting Month

LIST OF FIGURES

Figure 2.1	Project Layout
Figure 2.2	Project Organization Chart
Figure 4.1	Locations of Environmental Monitoring Stations

LIST OF APPENDICES

Appendix 3.1	Environmental Mitigation Implementation Schedule
Appendix 4.1	Action and Limit Level
Appendix 4.2	Copies of Calibration Certificates
Appendix 5.1	Monitoring Schedule for Reporting Month and Coming month
Appendix 5.2	Continuous Noise Monitoring Results and Graphical Presentations
Appendix 5.3	Air Quality Monitoring Results and Graphical Presentations
Appendix 6.1	Event Action Plans
Appendix 6.2	Notification of Exceedance
Appendix 9.1	Complaint Log
Appendix 10.1	Construction Programme of Individual Contracts



EXECUTIVE SUMMARY

- i. This is the Environmental Monitoring and Audit (EM&A) Monthly Report January 2014 specific for Environmental Permit no. EP-122/2002/D. The EM&A report is prepared by the Environmental Team (ET) employed under Contract No. HK/2011/07 Wan Chai Development Phase II and Central Wanchai Bypass Sampling, Field Measurement and Testing Works (Stage 2). This report presents the environmental monitoring findings and information recorded during the period of January 2014. The cut-off date of reporting is the last day of each reporting month.
- ii. In the reporting month, the principal work activities of the contract are included as follows:
 Contract no. HK/2012/08 Wan Chai Development Phase II Central- Wan Chai Bypass at Wan Chai West
 - Site preparation works
 - Site survey
 - Temporary works
 - Stockpiling of fill materials
 - Culvert K diversion
 - Diaphragm wall preparation works

Noise Monitoring

- iii. Continuous noise monitoring was conducted at ACL3 City Hall.
- iv. There were four limit level exceedances recorded on 13 and 28 January 2014 during daytime in the reporting month. The exceedances were concluded as not project-related.
- v. Due to safety concern, the location of the continuous noise monitoring station at City Hall was finely adjusted to the roof of the City Hall, Low Block on 1 May 2013.

Air Quality Monitoring

- vi. 1-hour and 24-hour Total Suspended Particulates (TSP) monitoring were conducted on every six days basis at ACL1 City Hall and ACL2a Contractor HK/2012/08 Site Office.
- vii. Due to lack of electricity supply, the 24hr TSP at ACL2a was rescheduled from 20 Jan 2014 to 21 Jan 2014 and from 24 Jan 2014 to 25 Jan 2014.
- viii. Due to the large scale renovation works at People's Liberation Army Headquarter, a Proposal for Relocation of Air Quality Monitoring Station at People's Liberation Army Headquarter (ACL2) was formally submitted to EPD on 4th November, 2013.
- ix. Air Quality Monitoring at ACL2 was temporarily suspended during the period from 14th November, 2013 to 3rd December, 2013.
- x. The Proposal for Relocation of Air Quality Monitoring Station at People's Liberation Army Headquarter (ACL2) was approved by EPD on 27 November 2013.



- xi. According to the approved proposal for relocation of Air Quality Monitoring station, the action and limit levels of ACL2a shall adopt the reference monitoring result from the baseline air monitoring report for EP/364/2009 in 22 April 2010 in which approved by EPD.
- xii. The air quality monitoring at ACL2a Contractor HK/2012/08 Site Office was commenced on 7 December 2013.
- xiii. No exceedances were recorded in the reporting month.

Complaints, Notifications of Summons and Successful Prosecutions

xiv. There was no environmental complaint received in this reporting month.

Site Inspections and Audit

xv. The Environmental Team (ET) conducted weekly site inspection for Contract no. HK/2012/08 in this reporting period. The Contractors rectified major observations and recommendations made during the audit sessions. No non-conformance was identified during the site inspections.

Future Key Issues

xvi. In the coming reporting month, the principal work activities of the contract is anticipated as follows:

Contract no. HK/2012/08 - Wan Chai Development Phase II - Central- Wan Chai Bypass at Wan Chai West

- Concrete breaking
- Stockpiling of fill materials
- Culvert K diversion
- · Diaphragm wall preparation works

1 INTRODUCTION

1.1 Scope of the Report

- 1.1.1. Lam Geotechnics Limited (LGL) has been appointed take up the role as the Environmental Team (ET) under Environmental Permit no. EP-122/2002/D to implement the Environmental Monitoring and Audit (EM&A) programme as stipulated in the EM&A Manual of the approved Environmental Impact Assessment (EIA) Report for Central Reclamation Phase III Studies, Site Investigation, Design and Construction (Register No.: AEIAR-040/2001) since 1 May 2013.
- 1.1.2. This report documents the finding of EM&A works for Environmental Permit (EP) no. EP-122/2002/D, during the period of January 2014. The cut-off date of reporting is the last day of each reporting month.

1.2 Structure of the Report

- **Section 1** *Introduction* details the scope and structure of the report.
- **Section 2 Project Background** summarizes background and scope of the project, site description, project organization and contact details of key personnel during the reporting period.
- Section 3 Status of Regulatory Compliance summarizes the status of valid Environmental Permits / Licenses during the reporting period.
- **Section 4** *Monitoring Requirements* summarizes all monitoring parameters, monitoring methodology and equipment, monitoring locations, monitoring frequency, criteria and respective event and action plan and monitoring programmes.
- **Section 5** *Monitoring Results* summarizes the monitoring results obtained in the reporting period.
- **Section 6 Compliance Audit** summarizes the auditing of monitoring results, all exceedances environmental parameters.
- Section 7 Cumulative Construction Impact due to the Concurrent Projects summarizes the relevant cumulative construction impact due to the concurrent activities of the concurrent Projects.



Section 8 Site Inspection — summarizes the findings of weekly site inspections undertaken within the reporting period, with a review of any relevant follow-up actions within the reporting period.

Section 9 Complaints, Notification of summons and Prosecution – summarizes the cumulative statistics on complaints, notification of summons and prosecution

Section 10 Conclusion



2 PROJECT BACKGROUND

2.1 Background

2.1.1 Central Reclamation Phase III - Studies, Site Investigation, Design and Construction (hereafter called "the Project") are Designated Project (DP) under the Environmental Impact Assessment Ordinance (Cap. 499) (EIAO). The Environmental Impact Assessment (EIA) Reports for Central Reclamation Phase III - Studies, Site Investigation, Design and Construction (Register No. AEIAR-040/2001) has been approved on 31 August 2001.

2.2 Scope of the Project and Site Description

- 2.2.1. The design and construction of Central Reclamation Phase III involves the permanent reclamation and construction and operation of a trunk road and its road tunnel that is shown at *Figure 2.1*.
- 2.2.2. The key purpose of the study area encompasses the area of Victoria Harbour to the southeast of the new Outlying Islands Ferry Piers and north of Edinburgh Place and Lung Wui Road. The area extends eastward to Fenwick Pier Street and the Fleet Arcade, and includes the existing GPO, Star Ferry Piers, Queens Pier, City Hall, PLA Headquarters, Hong Kong Red Cross Headquarters building and the Tamar Site. The scope of the Central Reclamation, Phase III includes:
 - Reclamation and seawalls, roads and associated services, North Island Line
 Protection Works and Advance Trunk Road Tunnel (ATRT) for the CWB;
 - Reprovisioning of Star Ferry Pier, public landing steps, wallah wallah moorings, and motor boat/launch operators' kiosks;
 - External cooling water systems which consist of the cooling water pumping shells for future developments, and the reprovisioning of existing cooling water pumping stations and associated pipework systems and E&M works;
 - Reprovisioning of existing Leisure and Cultural Services Department (LCSD)'s facilities;
 - Provision of a flood relief path, stormwater culvert extensions, upgrading of hinterland stormwater drainage resulting from the reclamation, demolition of the existing waterfront structures and necessary landscaping;
 - The Hong Kong Station Extended Overrun Tunnel (EOT) and associated ventilation structures entrusted for construction within the CRIII works;
 - Reprovisioning of the Government Heliport at the Wan Chai PCWA and reprovisioning of the Wan Chai PCWA at Chai Wan Basin.



2.2.3. The project also contains various Schedule 2 DPs that, under the EIAO, require Environmental Permits (EPs) to be granted by the DEP before they may be either constructed or operated. *Table 2.1* summarises the four individual DPs under this Project. *Figure 2.1* shows the locations of these Schedule 2 DPs.

Table 2.1 Schedule 2 Designated Projects under this Project

Item	Designated Project	EIAO Reference
DP1	Central-Wanchai Bypass (CWB)	Schedule 2, Part I, A.7
DP2	Road P2 and other roads which are classified as primary/district distributor roads	Schedule 2, Part I, A.1
DP3	Reclamation works	Schedule 2, Part I, C.1
DP4	The North Island Line (NIL) Protection Works within CRIII	Schedule 2, Part I, A.7

2.2.4. The designated project work I (DP1) was awarded to China State-Leader Joint Venture HK/2012/08 as part of the Project works by the Civil Engineering and Development Department (CEDD). The construction work under Contract no. HK/2012/08 was commenced on 27 May 2013.

2.3 Project Organization and Contact Personnel

- 2.3.1 Civil Engineering and Development Department is the overall project controllers for the Central Reclamation Phase III Project. For the construction phase of the Project, Project Engineer, Contractor(s), Environmental Team and Independent Environmental Checker are appointed to manage and control environmental issues.
- 2.3.2 The proposed project organization and lines of communication with respect to environmental protection works are shown in *Figure 2.2*. Key personnel and contact particulars are summarized in *Table 2.2*:

Table 2.2 Contact Details of Key Personnel

Party	Role	Post	Name	Contact No.	Contact Fax
AECOM	Engineer's Representative for WDII	Principal Resident Engineer	Mr. Frankie Fan	2587 1778	2587 1877
	Engineer's Representative for CWB	Principal Resident Engineer	Mr. Peter Poon	3922 3388	3912 3010

Lam Geotechnics Limited

Party	Role	Post	Name	Contact No.	Contact Fax
China State- Leader JV	Contractor under Contract no. HK/2012/08	Project Director	Mr. Andrew Tse	9137 1811	2877 1522
		Project Manager	Mr. Victor Wu	9193 8871	
		Deputy Project Manager	Mr. Eddie Chung	9189 8118	
		Site Agent	Mr. Paul Lui	9095 7922	
		Environmental Officer	Mr. James Ma	9130 9549	
		Environmental Supervisor	Mr. Ching Man, Chan	6050 4919	
ENVIRON Hong Kong Limited	Independent Environmental Checker (IEC)	Independent Environmental Checker (IEC)	Mr. David Yeung	3465 2888	3465 2899
Lam Geotechnics Limited	Environmental Team (ET)	Environmental Team Leader (ETL)	Mr. Raymond Dai	2882 3939	2882 3331

- 2.3.3 In this reporting month, the principal work activities of the contract is included as follows:

 <u>Contract no. HK/2012/08 Wan Chai Development Phase II Central- Wan Chai Bypass at Wan Chai West</u>
 - Site preparation works
 - Site survey
 - Temporary works
 - Stockpiling of fill materials
 - Culvert K diversion
 - Diaphragm wall preparation works
- 2.3.4 In coming reporting month, the principal work activities of the contract is anticipated as follows:

 <u>Contract no. HK/2012/08 Wan Chai Development Phase II Central- Wan Chai Bypass at Wan Chai West</u>
 - Concrete breaking
 - Stockpiling of fill materials
 - Culvert K diversion
 - Diaphragm wall preparation works

3 STATUS OF REGULATORY COMPLIANCE

3.1 Status of Environmental Licensing and Permitting under the Project

3.1.1. A summary of the current status on licences and/or permits on environmental protection pertinent to the Project is shown in *Table 3.1*.

Table 3.1 Summary of the current status on licences and/or permits on environmental protection pertinent to the Project

Permits and/or Licences	Reference No.	Issued Date	Status
Environmental Permit	EP-122/2002/D	1 Sep 2009	Valid

3.1.2. The current status on licences and/or permits on environmental protection pertinent for contract no. HK/2012/08 showed in *Table 3.2.*

Table 3.2 Cumulative Summary of Valid Licences and Permits under Contract no. HK/2012/08

Permits and/or Licences	Reference No.	Issued Date	Valid Period/ Expiry Date	Status
Notification of Works Under APCO	355439	4 Feb 2013	N/A	Valid
Registration as a Chemical Waste Producer	5213-134- C3790-01	8 Mar 2013	N/A	Valid
Billing Account under Waste Disposal Ordinance	7016883	18 Feb 2013	18 Jul 2017	Valid
Construction Noise Permit (if any)	GW- RS1357-13	2 Dec 2013	4 Dec 2013 to 1 Jun 2014	Valid

3.1.3. Implementation status of the recommended mitigation measures during this reporting month is presented in *Appendix 3.1*.



4 Monitoring Requirements

4.1 Noise Monitoring

NOISE MONITORING STATIONS

4.1.1. The continuous noise monitoring station for the Project is listed and shown in *Table 4.1* and *Figure 4.1.*. *Appendix 4.1* shows the established Action/Limit Levels for the monitoring works.

Table 4.1 Continuous Noise Monitoring Stations

District	Station	Description
Central	ACL3	City Hall

NOISE MONITORING PARAMETERS, FREQUENCY AND DURATION

- 4.1.2. Continuous 24-hour noise monitoring shall be carried out at the designated monitoring stations. The following is an initial guide on the regular monitoring frequency for each station on a 24 hours daily basis when noise generating activities are underway:
 - One set of measurements between 0700 and 1900 hours on normal weekdays.
 - One set of measurements between 1900 and 2300 hours on normal weekdays and 0700 and 2300 hours on public holidays.
 - One set of measurements between 2300 and 0700 hours on next day on every day.
- 4.1.3. If construction works are extended to include works during the hours of 1900 0700 as well as public holidays and Sundays, additional weekly impact monitoring shall be carried out during respective restricted hours periods. Applicable permits under NCO shall be obtained by the Contractor.

MONITORING EQUIPMENT

- 4.1.4. As referred to in the Technical Memorandum ™ issued under the NCO, sound level meters in compliance with the International Electrotechnical Commission Publications 651: 1979 (Type 1) and 804: 1985 (Type 1) specifications shall be used for carrying out the noise monitoring. Immediately prior to and following each noise measurement the accuracy of the sound level meter shall be checked using an acoustic calibrator generating a known sound pressure level at a known frequency. Measurements may be accepted as valid only if the calibration level from before and after the noise measurement agrees to within 1.0 dB.
- 4.1.5. Noise measurements shall not be made in fog, rain, wind with a steady speed exceeding 5 m/s or wind with gusts exceeding 10 m/s. The wind speed shall be checked with a portable wind speed meter capable of measuring the wind speed in m/s.



4.1.6. The sound level meter shall be checked using an acoustic calibrator generating a known sound pressure level at a known frequency before deployment to the site and during each site visit. Measurements will be accepted as valid only if the calibration level from before and after the noise measurement agrees to within 1.0 dB.

4.2 Air Quality Monitoring

AIR QUALITY MONITORING STATIONS

4.2.1. The air quality monitoring stations for the Project are listed and shown in *Table 4.2* and *Figure 4.1*. Appendix 4.1 shows the established Action/Limit Levels for the monitoring works.

Table 4.2 Air Quality Monitoring Stations

Station ID	Description
ACL1	City Hall
ACL2a	Contractor HK/2012/08 Site Office

AIR QUALITY MONITORING PARAMETERS, FREQUENCY AND DURATION

- 4.2.2. One-hour and 24-hour TSP levels should be measured to indicate the impacts of construction dust on air quality. The 24-hour TSP levels shall be measured by following the standard high volume sampling method as set out in the Title 40 of the Code of Federal Regulations, Chapter 1 (Part 50), Appendix B.
- 4.2.3. All relevant data including temperature, pressure, weather conditions, elapsed-time meter reading for the start and stop of the sampler, identification and weight of the filter paper, and any other local atmospheric factors affecting or affected by site conditions, etc., shall be recorded down in detail.
- 4.2.4. For regular impact monitoring, the sampling frequency of at least once in every six-days, shall be strictly observed at all the monitoring stations for 24-hour TSP monitoring. For 1-hour TSP monitoring, the sampling frequency of at least three times in every six-days should be undertaken when the highest dust impact occurs.

SAMPLING PROCEDURE AND MONITORING EQUIPMENT

- 4.2.5. High volume samplers (HVSs) in compliance with the following specifications shall be used for carrying out the 1-hour and 24-hour TSP monitoring:
 - 0.6 − 1.7 m³ per minute adjustable flow range;
 - Equipped with a timing / control device with +/- 5 minutes accuracy for 24 hours operation;



- Installed with elapsed-time meter with +/- 2 minutes accuracy for 24 hours operation;
- Capable of providing a minimum exposed area of 406 cm2;
- Flow control accuracy: +/- 2.5% deviation over 24-hour sampling period;
- Equipped with a shelter to protect the filter and sampler;
- Incorporated with an electronic mass flow rate controller or other equivalent devices;
- Equipped with a flow recorder for continuous monitoring;
- Provided with a peaked roof inlet;
- Incorporated with a manometer;
- Able to hold and seal the filter paper to the sampler housing at horizontal position;
- Easily changeable filter; and
- Capable of operating continuously for a 24-hour period.
- 4.2.6. Initial calibration of dust monitoring equipment shall be conducted upon installation and thereafter at bi-monthly intervals. The transfer standard shall be traceable to the internationally recognized primary standard and be calibrated annually. The concern parties such as IEC shall properly document the calibration data for future reference. All the data should be converted into standard temperature and pressure condition.

LABORATORY MEASUREMENT / ANALYSIS

- 4.2.7. A clean laboratory with constant temperature and humidity control, and equipped with necessary measuring and conditioning instruments to handle the dust samples collected, shall be available for sample analysis, and equipment calibration and maintenance. The laboratory should be HOKLAS accredited.
- 4.2.8. Filter paper of size 8" x 10" shall be labelled before sampling. It shall be a clean filter paper with no pinholes, and shall be conditioned in a humidity-controlled chamber for over 24-hours and be pre-weighed before use for the sampling.
- 4.2.9. After sampling, the filter paper loaded with dust shall be kept in a clean and tightly sealed plastic bag. The filter paper shall then be returned to the laboratory for reconditioning in the humidity controlled chamber followed by accurate weighing by an electronic balance with readout down to 0.1 mg. The balance shall be regularly calibrated against a traceable standard.
- 4.2.10. All the collected samples shall be kept in a good condition for 6 months before disposal.
- 4.2.11. Current calibration certificates of equipment are presented in *Appendix 4.2*.



5 MONITORING RESULTS

- 5.0.1. The environmental monitoring will be implemented based on the division of works areas of each designated project managed under different contracts with separate FEP applied by individual contractors. Overall layout showing work areas of various contracts, latest status of work commencement and monitoring stations is shown in *Figure 2.1* and *Figure 4.1*. The monitoring results are presented in according to the Individual Contract(s).
- 5.0.2. In the reporting month, the concurrent contract is:
 - Contract no. HK/2012/08 Wan Chai Development Phase II Central Wan Chai Bypass at Wan Chai West.
- 5.0.3. The environment monitoring schedules for reporting month and coming month are presented in *Appendix 5.1*.

5.1 Noise Monitoring Results

- 5.1.1 Due to safety concerned, the location of the continuous noise monitoring station at City Hall was finely adjusted to the roof of the City Hall, Low Block on 1 May 2013.
- 5.1.2 The proposed division of noise monitoring stations is summarized in Table 5.1 below.

Table 5.1 Continuous Noise Monitoring Stations for Contract no. HK/2012/08

Location ID	District	Description
ACL3	Central	City Hall

Remarks: Continuous noise monitoring results and graphical presentation for ACL3 during restricted hours and night time period are for information only.

- 5.1.3 There were four limit level exceedances recorded at ACL3 City Hall during daytime on 13 and 28 January 2014 in the reporting month. The exceedances were concluded as not project-related.
- 5.1.4 On 13 Jan 2014, after checking work activities of contractor HK/2012/08, it was found that no major noisy activities were performed during the recorded period. Flag raising ceremony near the lower block of City Hall was observed on 13 Jan 2014. As the exceedances were non-continuous, they were considered as non-project related and contributed by the ceremony and nearby traffic.
- 5.1.5 On 28 Jan 2014, after checking work activities of contractor HK/2012/08, it was found that no major noisy activities were performed during the recorded period. Lifting works for City Hall's



renovation were observed during the monitoring period and the exceedance was not continuous. As such, the exceedance was not contributed by Project works and considered as non-project related.

5.1.6 Continuous noise monitoring results measured in this reporting period are reviewed and summarized. Details of continuous noise monitoring results and graphical presentation can be referred to <u>Appendix 5.2</u>.

5.2 Air Quality Monitoring Results

5.2.1 The proposed division of air quality monitoring stations are summarized in *Table 5.2* below.

Table 5.2 Air Quality Monitoring Station for Contract no. HK/2012/08

Station	Description
ACL1	City Hall
ACL2a	Contractor HK/2012/08 Site Office

- 5.2.2 Due to lack of electricity supply, the 24hr TSP at ACL2a was rescheduled from 20 Jan 2014 to 21 Jan 2014 and from 24 Jan 2014 to 25 Jan 2014.
- 5.2.3 Due to the large scale renovation works at People's Liberation Army Headquarter, a Proposal for Relocation of Air Quality Monitoring Station at People's Liberation Army Headquarter (ACL2) was formally submitted to EPD on 4th November, 2013.
- 5.2.4 Air Quality Monitoring at ACL2 was temporarily suspended during the period from 14th November, 2013 to 3rd December, 2013.
- 5.2.5 The Proposal for Relocation of Air Quality Monitoring Station at People's Liberation Army Headquarter (ACL2) was approved by EPD on 27 November 2013.
- 5.2.6 According to the approved proposal for relocation of Air Quality Monitoring station, the action and limit levels of ACL2a shall adopt the reference monitoring result from the baseline air monitoring report for EP/364/2009 in 22 April 2010 in which approved by EPD.
- 5.2.7 The air quality monitoring at ACL2a Contractor HK/2012/08 Site Office was commenced on 7 December 2013.
- 5.2.8 No action or limit level exceedance was recorded at ACL1 City Hall and ACL2a Contractor HK/2012/08 Site Office in the reporting month.



5.2.9 The air quality monitoring results measured in this reporting period are reviewed and summarized. Details of air quality monitoring results and graphical presentation can be referred in *Appendix 5.3*.

5.3 Waste Monitoring Results

5.3.1 Only non-inert C&D wastes were disposed in this reporting month. Details of the waste flow table are summarized in *Table 5.3*.

Table 5.3 Details of Waste Disposal for Contract no. HK/2012/08

Waste Type	Quantity this month	Cumulative Quantity- to-Date	Disposal / Dumping Grounds
Inert C&D materials disposed, m3	NIL	288	TM38
Inert C&D materials recycled, m3	NIL	NIL	NIL
Non-inert C&D materials disposed, m3	15	110	SENT Landfill
Non-inert C&D materials recycled, m3	NIL	NIL	NIL
Chemical waste disposed, kg	NIL	NIL	NIL



6 Compliance Audit

6.0.1. The Event Action Plan for construction noise and air quality are presented in *Appendix 6.1*.

6.1 Noise Monitoring

6.1.1. No exceedance was recorded at ACL3 – City Hall in this reporting month.

6.2 Air Quality Monitoring

6.2.1. No action or limit level exceedance was recorded at ACL1 – City Hall and ACL2a – Contractor HK/2012/08 Site Office in this reporting month.

6.3 Review of the Reasons for and the Implications of Non-compliance

6.3.1. There was no non-compliance from the site audits in the reporting period. The observations and recommendations made in each individual site audit session were presented in Section 8.

6.4 Summary of action taken in the event of and follow-up on non-compliance

6.4.1 There was no particular action taken since no non-compliance was recorded from the site audits in the reporting period.



7 Cumulative Construction Impact due to the Concurrent Projects

- 7.0.1. This section addresses the relevant cumulative construction impact due to the concurrent activities of the current projects including the Central Reclamation Phase III (CRIII), Wan Chai Development Phase II (WDII), Central-WanChai Bypass (CWB), Island Eastern Corridor Link projects (IECL) and Wan Chai Development Phase II Central Wan Chai Bypass at Wan Chai East (CWB Tunnel).
- 7.0.2. According to the Monthly EM&A report (December 2013) of Central Reclamation Phase III (CRIII) for Contract HK 12/02, installation of directional sign at Road P2, removal of two existing E&M drawpits at East Bound Road P2 near Road D8 and additional surface drain at ACL CER office compound were performed in January 2014 reporting month. The water quality monitoring was completed in October 2011 and no Project-related exceedance was recorded for air and noise monitoring. It can be concluded that cumulative construction impact due to the concurrent activities of the current projects with the Central Reclamation Phase III (CRIII) undertaken by contractor HK12/02 was insignificant.
- 7.0.3. According to the construction programme of Wan Chai Development Phase II, Central-Wan Chai Bypass and Island Eastern Corridor Link projects, the major construction activity under Wan Chai Development Phase II were marine works at HKCEC areas, cross-harbour Watermains, Fresh Watermains and Cooling Watermains Installations, tunnel works at Wan Chai East. The major construction activities under Central-Wan Chai Bypass and Island Eastern Corridor Link Projects were tunnel construction at TS4 and tunnel construction and dismantling of struts at TPCWAE. Bridge construction and tunnel works at Central Interchange, ELS segment launching works and IEC parapet demolition at North Point area. The major environmental impact was water quality impact at Causeway Bay and Wan Chai. Land-based construction activities were tunnel works at TS2, ELS work and tunnel construction at TS4 and tunnel construction and dismantling of struts at TPCWAE, tunnel works at Central and ELS work at North Point and tunnel works at Wan Chai East in the reporting month.
- 7.0.4. The major environmental impacts generated from tunnel works at Central and tunnel works at Wan Chai East, IECL and Causeway Bay Typhoon Shelter were undertaken in the reporting month. No significant air impact from construction activities was anticipated in the reporting month. Besides, no project-related exceedances were recorded during the air and noise environmental monitoring events in the reporting month. Thus, it is evaluated that the cumulative construction impact from the concurrent projects including Wan Chai Development Phase II was insignificant.

8 Environmental Site Audit

8.0.1. Four site inspections for Contract no. HK/2012/08 were carried out on 7, 14, 21 and 29 January 2014 in the reporting month. The results of the inspection and outcome are summarized in **Table 8.1**.

Table 8.1 Summary of Environmental Inspections for Contract no. HK/2012/08

Item	Date		Action taken by Contractor	Outcome
140114_01		covered properly or provided	Stockpiles were covered.	Completion as observed on 21
		with water spraying.		Jan 2014

9 COMPLAINTS, NOTIFICATION OF SUMMONS AND PROSECUTION

- 9.0.1. No environmental complaint was received in the reporting period.
- 9.0.2. The details of cumulative complaint log and updated summary of complaints are presented in <u>Appendix 9.1</u>
- 9.0.3. Cumulative statistic on complaints and successful prosecutions are summarized in *Table 9.1* and *Table 9.2* respectively.

Table 9.1 Cumulative Statistics on Complaints

Reporting Period	No. of Complaints
May - December 2013	0
January 2014	0
Total	0

Table 9.2 Cumulative Statistics on Successful Prosecutions

Environmental Parameters	Cumulative No. Brought Forward	No. of Successful Prosecutions this month (Offence Date)	Cumulative No. Project-to-Date
Air 0		0	0
Noise	0	0	0
Water 0		0	0
Waste 0		0	0
Total	0	0	0

10 CONCLUSION

- 10.0.1. The EM&A programme was carried out in accordance with the EM&A Manual requirements, minor alterations to the programme proposed were made in response to changing circumstances.
- 10.0.2. The scheduled construction activities and the recommended mitigation measures for the coming month are listed in *Table 10.1*. The construction programmes of individual contracts are provided in *Appendix 10.1*.

Table 10.1 Summary of Key Construction Activities of Individual Contract(s) to be commenced in Coming Reporting Month

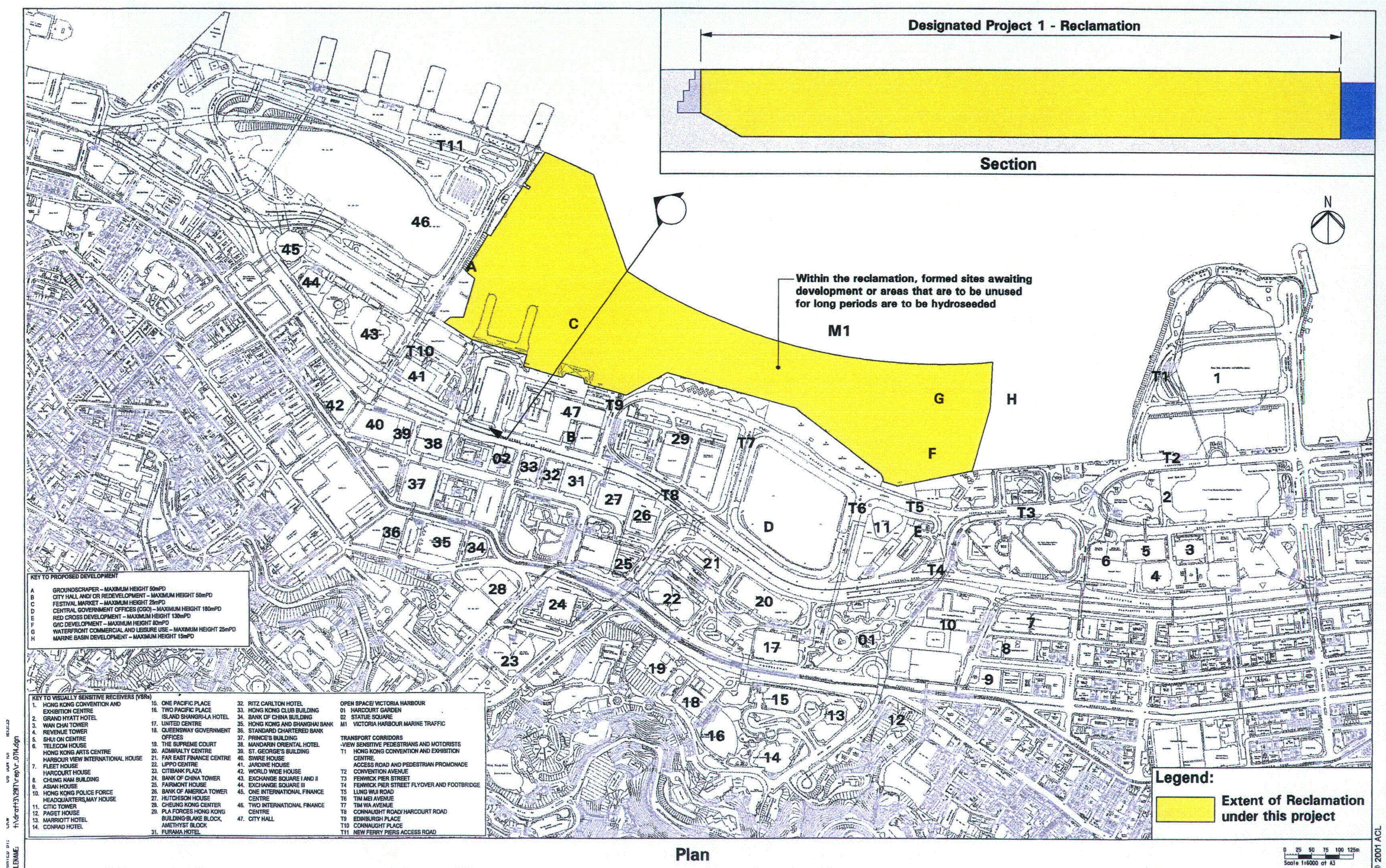
Contract	Key Construction Works	Recommended Mitigation Measures			
No.					
HK/2012/08	 Concrete breaking Stockpiling of fill materials Culvert K diversion Diaphragm wall preparation works 	 Dust control during dust generating works; Open stockpiles of construction materials should be covered; Implementation of proper noise pollution control; and Provision of protection to ensure no runoff out of site area or direct 			
		discharge into public drainage system.			

Figure 2.1

Project Layout

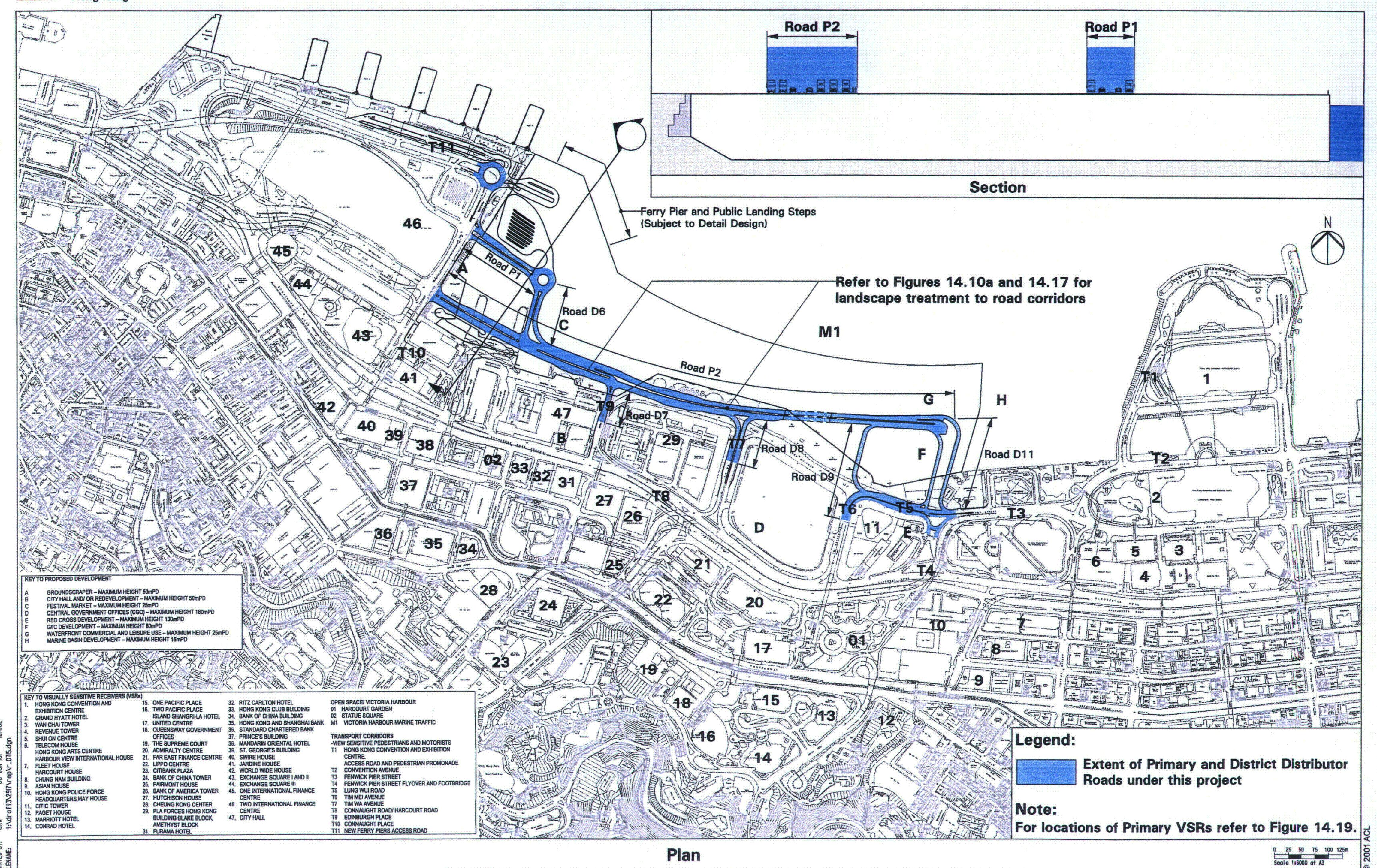
Studies, Site Investigation, Design and Construction SUPPLEMENTARY AGREEMENT NO. 2 TO AGREEMENT No. CE 15/94

英雄順 周公司 Atkins China Ltd

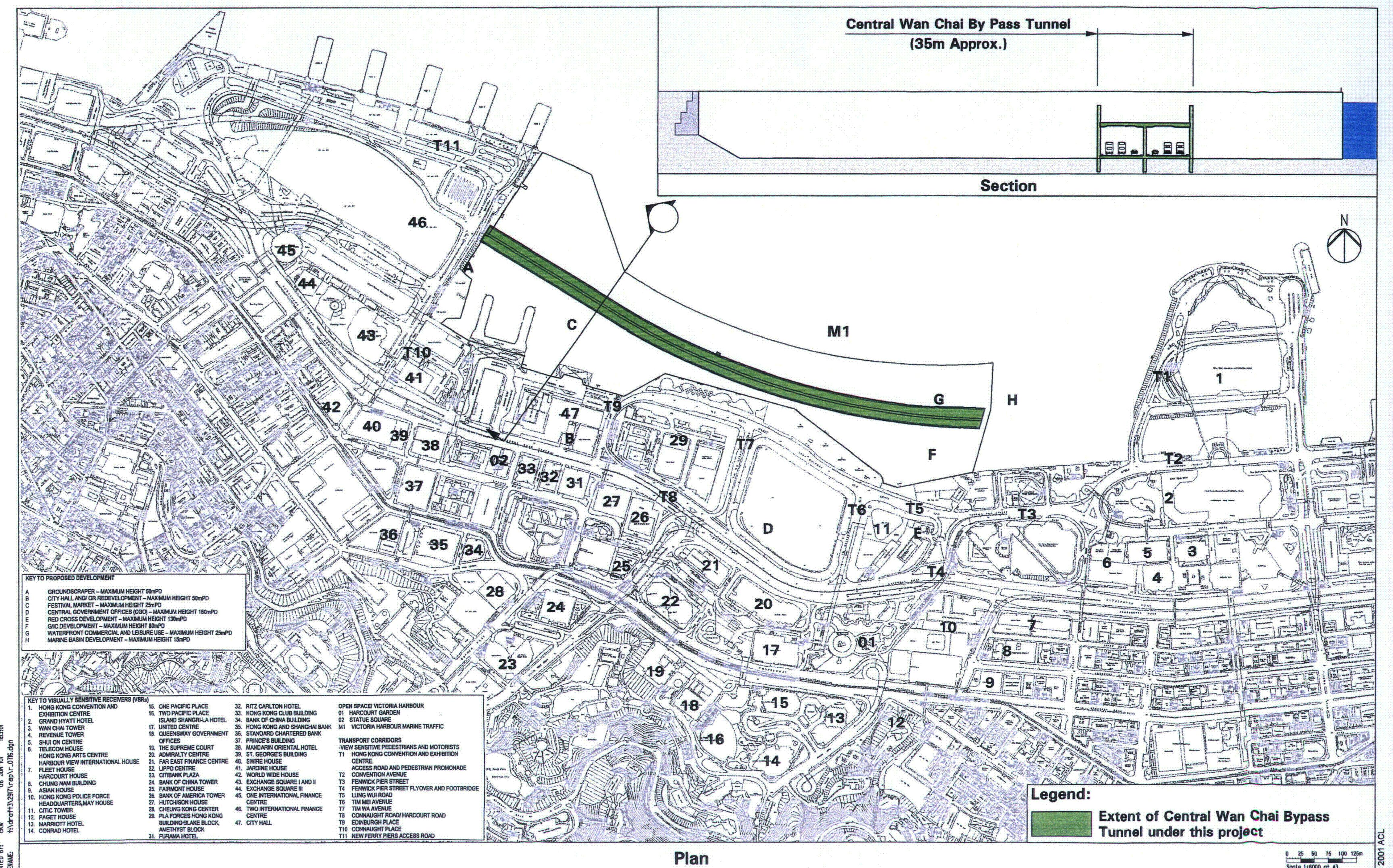


Studies, Site Investigation, Design and Construction SUPPLEMENTARY AGREEMENT NO. 2 TO AGREEMENT No. CE 15/94

菜 建 旗 間 公 司 Alkins China Ltd



Studies, Site Investigation, Design and Construction SUPPLEMENTARY AGREEMENT NO. 2 TO AGREEMENT No. CE 15/94



Studies, Site Investigation, Design and Construction SUPPLEMENTARY AGREEMENT NO. 2 TO AGREEMENT No. CE 15/94

菜 建 順 問 公 司 Atkins China Ltd

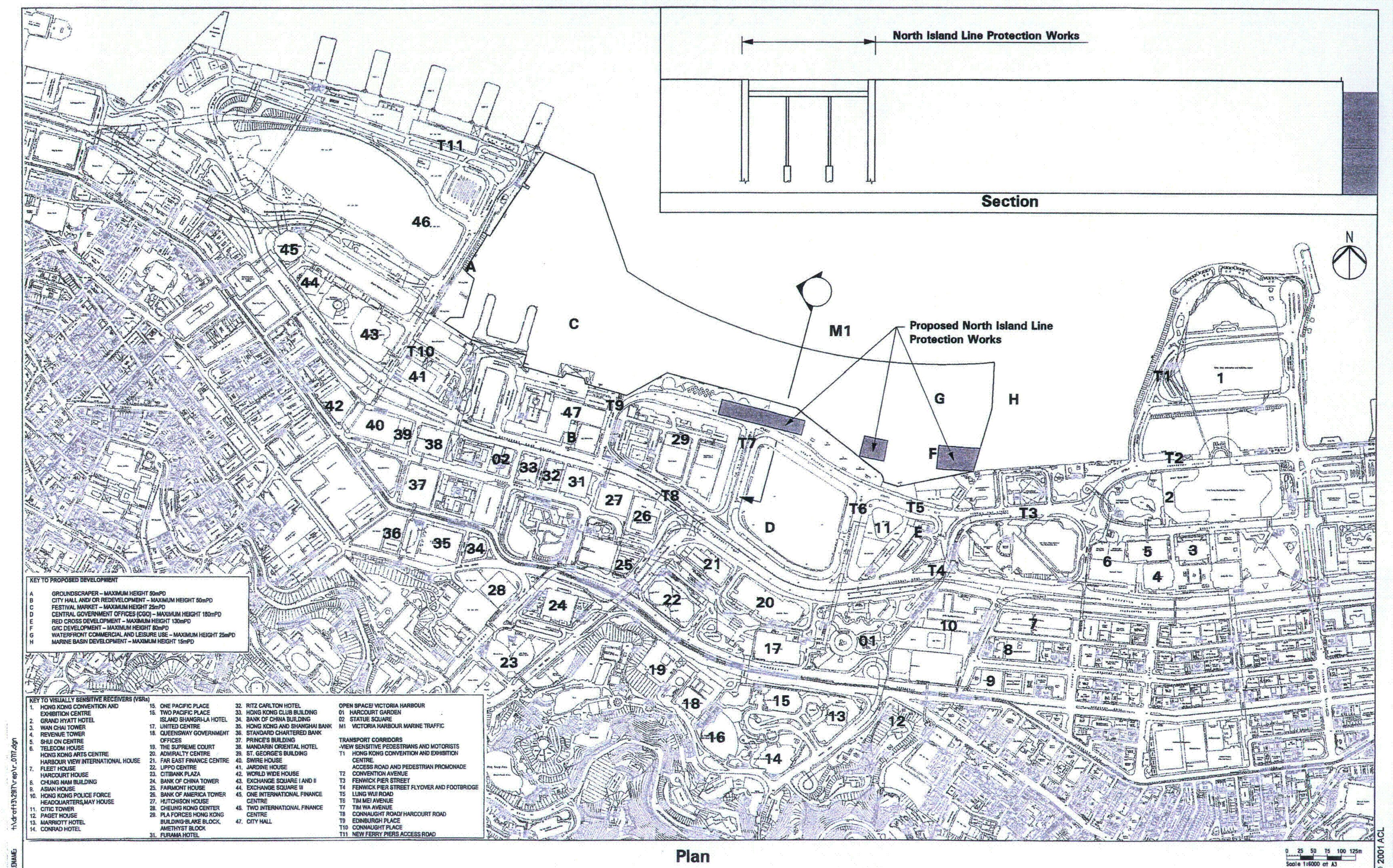


Figure 2.2

Project Organization Chart

Project Organization Chart

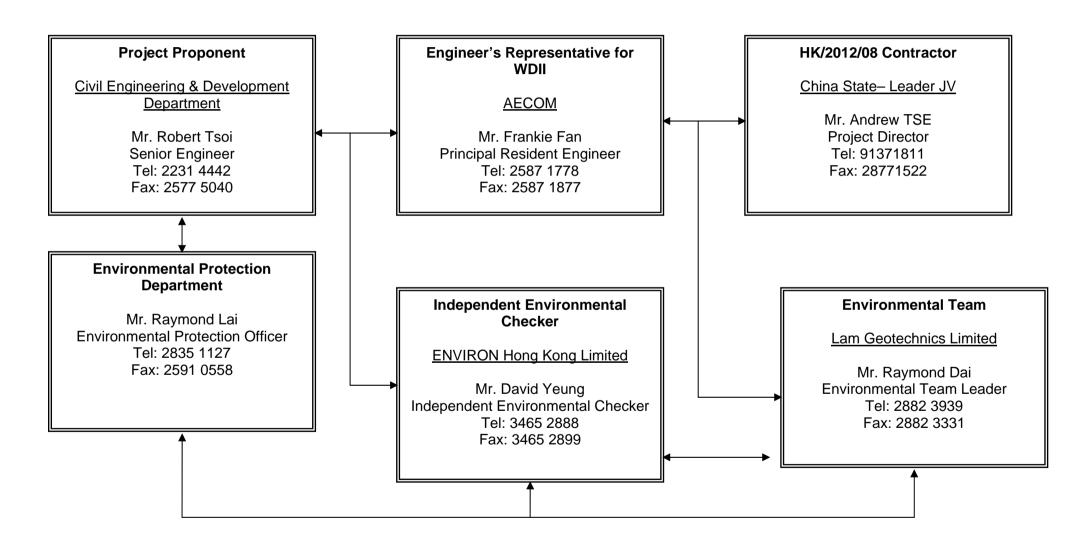
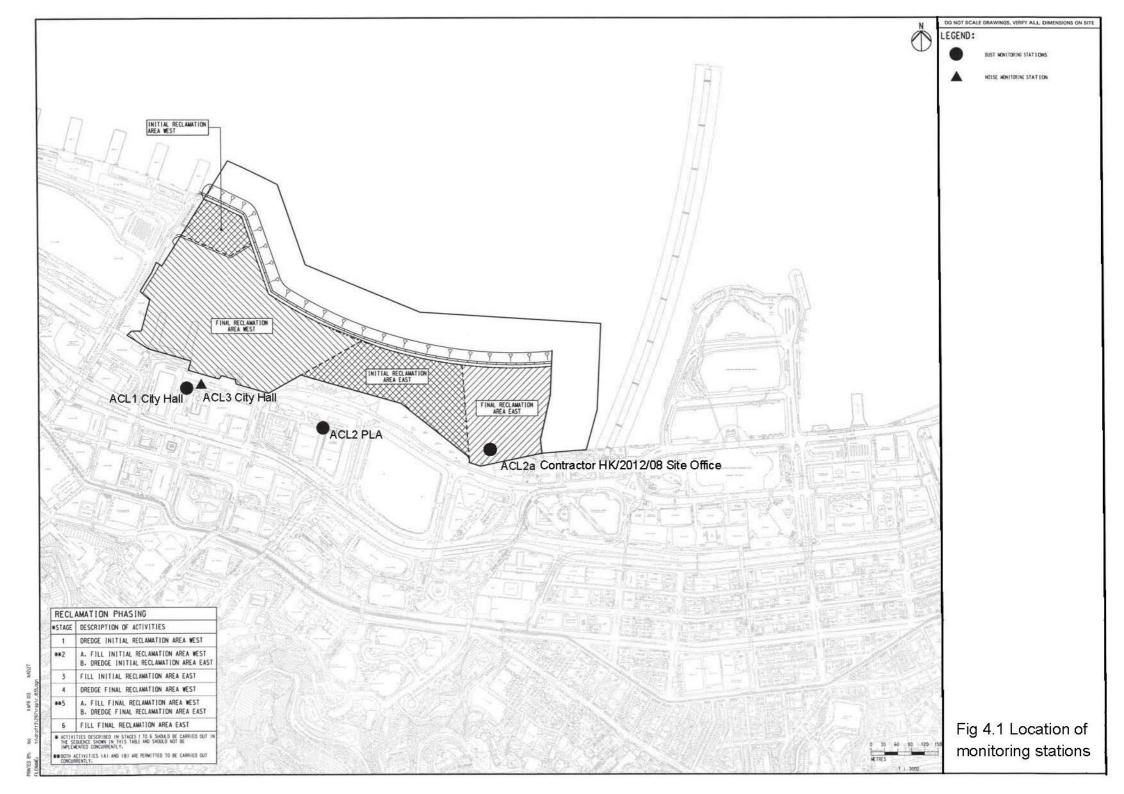


Figure 4.1

Locations of Monitoring Stations



Appendix 3.1

Environmental Mitigation Implementation Schedule

IMPLEMENTATION SCHEDULE OF THE PROPOSED MITIGATION MEASURES

No.	Activity	Mitigation/EIA Recommendations	Responsibility for Implementation	Location Duration completion of measures	Implementation Stage C: Construction D: Design	Permit Conditions apply to	Relevant Guidelines Legislation
1	Operational Traffic Noise*	The openings of ventilation buildings or ventilation shafts should be placed carefully and ideally should be such that they are not facing directly onto any NSR.	Various	Area Wide, Proposals at design stage for Implementation during construction	D/C	N/A	
2	Operational Air Quality	Air intakes for commercial/G/IC buildings should be placed such that they are at locations where contours indicate AQOs are met.	ArchSD/Private sector +	CRIII During development of sites Completion of CRIII	Development of CRIII	Carry forward to design stage	6
3	Operational Water Quality	Provision of grit traps for surface drainage	TDD's Contractor	New roads and paved areas During construction End of construction	С	P, R, A, C	7
4	Operational Landscape and Visual	Operational stage landscape and visual mitigation measures should include +					
		· Implementation of the Waterfront Promenade, Statue Square Corridor, Historic Corridor, Civic Corridor, Arts and Entertainment Corridor, Streetscape Network, Landscape Decks, and Supplementary Landscape Spaces;	Various	Area wide, proposals at design stage for implementation during construction	D/C	Р	
		-provision of a legible, integrated pedestrian circulation system linking major activity nodes, reinforcing links with adjoining areas, and providing an international quality hard and soft landscape treatment;					
		· provision of a grade separated pedestrian system to minimise vehicular/ pedestrian conflict;					
		· provision of an integrated network of local and regional open spaces for passive and active recreation;					
		 preservation of selected architectural features; preservation insitu of existing significant vegetation, principally the two Banyan Trees flanking the Tamar Site; 					
		· new roads to incorporate suitable streetscape amenity and landscape planting to minimise visual and environmental impacts;					



Lam Geotechnics Limited

No.	Activity	Mitigation/EIA Recommendations	Responsibility for Implementation	Location Duration completion of measures	Implementation Stage C : Construction D : Design	Permit Conditions apply to	Relevant Guidelines Legislation
		 existing roads upgraded to 'marry' with the proposed landscape framework; Hydroseeding of reclamation if there is no immediate use of the site, periphery of the reclamation; Designated service corridors beneath footpaths to prevent potential impacts upon vegetation during services maintenance; Sensitively designed colour themes to footpath paving areas; and Sensitively designed seawall to enhance the recreational value of the future promenade can be included. 	Various	Area wide, proposals at design stage for implementation during construction	D/C	P	
5	Construction Noise Control Requirements	Use of the following quiet mechanical equipment for construction works: -air compressor; paver; hand held breaker; breaker, excavator mounted; bulldozer; concrete lorry mixer; concrete pump; crane; dump truck; excavator/ loader; grader; lorry; poker; road roller; vibratory roller;	TDD's Contractor	Works Area During construction End of construction	С	P, R, A, C	-
		Use of noise barriers (in the form if purpose built site hoarding of 3 - 5 m height and surface density of at least 7 kgm² with cranked top) for the following works: Hong Kong Station Extended Overrun Tunnels to north of Central Barracks. North Island Line Protection Works to north of Central Barracks; Road/Drainage Works to north of Central Barracks; Culvert F Piling Works to north of City Hall.	TDD's Contractor	Work Sites as stated Start of activity stated End of activity stated	С	P, A	
		Only well-maintained plant should be operated on-site and plant should be serviced regularly during the construction programme.	TDD's Contractor	Works Area During construction End of construction	С	P,R,A,C	4
		Silencers or mufflers on construction equipment should be utilised and should be properly maintained during the construction programme.	TDD's Contractor	Works Area During construction End of construction	С	P,R,A,C	4
		· Mobile plant, if any, should be sited as far away from noise sensitive facilities as possible.	TDD's Contractor	Works Area During construction End of construction	С	P,R,A,C	4

Lam Geotechnics Limited

No.	Activity	Mitigation/EIA Recommendations	Responsibility for Implementation	Location Duration completion of measures	Implementation Stage C : Construction D : Design	Permit Conditions apply to	Relevant Guidelines Legislation
		· Machines and plant (such as trucks) that may be in intermittent use should be shut down between works periods or should be throttled down to a minimum.	TDD's Contractor	Works Area During construction End of construction	С	P,R,A,C	4
		· Plant known to emit noise strongly in one direction should, wherever possible, be orientated so that the noise is directed away from nearby noise sensitive facilities.	TDD's Contractor	Works Area During construction End of construction	С	P,R,A,C	4
		 Material stockpiles and other structures should be effectively utilised, wherever practicable, in screening noise from on-site construction activites. 	TDD's Contractor	Works Area During construction End of construction	С	P,R,A,C	4
6	Construction Air Quality Control Requirements	· Strictly limit truck speed on site to below 10 km per hour and water spraying to keep the haul roads in wet condition.	TDD's Contractor	Works Area During construction End of construction	С	P,R,A,C	6,7
		· Twice daily watering of the site with active operations when the weather and the work site are dry.	TDD's Contractor	Works Area During construction End of construction	С	P,R,A,C	6,7
		Watering during excavation and material handling.	TDD's Contractor	Works Area During construction End of construction	С	P,R,A,C	6,7
		Provision of vehicle wheel and body washing facilities at the exit points of the site, combined with cleaning of public roads where necessary.	TDD's Contractor	Works Area During construction End of construction	С	P,R,A,C	6,7
		·Tarpaulin covering of all dusty vehicle loads transported to, from and between site locations.	TDD's Contractor	Works Area During construction End of construction	С	P,R,A,C	6,7
		· Covers for dusty stockpiles	TDD's Contractor	Works Area During construction End of construction	С	P,R,A,C	6
		· All plant shall be maintained ot prevent any undue air emmissions	TDD's Contractor	Works Area	С	P,R,A,C	6



No.	Activity	Mitigation/EIA Recommendations	Responsibility for Implementation	Location Duration completion of measures During construction	Implementation Stage C : Construction D : Design	Permit Conditions apply to	Relevant Guidelines Legislation
7	Construction W	Specific Measures Associated with Dredging Works		End of construction			
	ater Quality Control Requirements	 the use of closed clamshell (water-tight) grab dredgers to remove seriously contaminated material such that the amount of SS and other pollutants released from the marine mud and pore water can be minimised; the prohibition of stockpiling of any moderately or seriously contaminated marine sediment, and careful control of stockpiling of any uncontaminated sediment to prevent runoff, resuspension and odour nuisances; and the control of dredging and bulk reclamation filling rates within acceptable limits. Based upon the construction sequence developed for this study the maximum dredging and filling rates adopted for Final Reclamation Area East were: Maximum Dredging Rate: 184 m²/hour Maximum Daily Filling Rate: 17,727 m³/day (for bulk reclamation filling) Maximum dredging and filling rates for other reclamation sites should take account of information contained in Table 10.14 of the EIA Report and envisaged construction sequence. no dredging should take place under very bad weather conditions. 	TDD's Contractor	Whole reclamation area During reclamation works End of reclamation works	С	R	7
		silt curtain around dredging sites to be provided as necessary. Specific Measure for Marine Disposal of Dredged Materials and Maine Sand Filling Works all vessels should be sized such that adequate clearance is maintained between vessels and the sea bed at all states of the tide to ensure that undue turbidity is not generated by turbulence from vessel movement or propeller wash; all hopper barges and dredgers should be fitted with tight fitting seals to their bottom openings to prevent leakage of material; loading of hopper barges should be controlled to prevent splashing of dredged or filling material to the surrounding water, and barges or hoppers should not be filled to a level which will cause the overflow of materials or polluted water during loading or	TDD's Contractor	Whole reclamation area During reclamation works End of reclamation works	С	R	7



No.	Activity	Mitigation/EIA Recommendations	Responsibility for Implementation	Location Duration completion of measures	Implementation Stage C : Construction D : Design	Permit Conditions apply to	Relevant Guidelines Legislation
		transportation;					
		the works should cause no visible foam, oil, grease, scum, litter or other objectionable matter to be present on the water within the site or dumping grounds;	TDD's Contractor	Whole reclamation area During reclamation works End of reclamation works	С	R	7
		 bulk filling should be carried out, where feasible, behind completed seawall to above high water mark. In general and where physically practical, filling should not be carried out without the seawall having been substantially completed for a distance of 100m – 200m ahead of filling; and 					
		· fill materials should comply with technical specification requirements and be taken from approved sources only. The maximum fines content of marine sand should be limited to 5% as assumed in the water quality assessments.					
		• transport of contaminated mud (or filling material) to the marine disposal site (or works site) should, wherever possible, be by split barge of not less than 750 m³ capacity, well maintained and capable of rapid opening and discharge at the disposal site;					
		· the dredged material should be disposed in the pit by bottom dumping, at a location within the pit specified by the MFC;					
		· discharge should be undertaken rapidly and the hoppers should then immediately be closed. Material adhering to the sides of the hopper should not be washed out of the hopper and the hopper should remain closed until the barge next return to the disposal					
		site;					
		the dumping vessel is not required to station but will be guided by the site staff managing the disposal facility. The vessel crew should be familiar with such operational procedures;					
		· monitoring of the barge loading to ensure that loss of material does not take place during transportation; and					
		· Transport barges or vessels shall be equipped with automatic self-monitoring devices.					



No.	Activity	Mitigation/EIA Recommendations	Responsibility for Implementation	Location Duration completion of measures	Implementation Stage C : Construction D : Design	Permit Conditions apply to	Relevant Guidelines Legislation
		Specific Measures Associated with Dredging and Filling Works when CRIII Dredging and Filling Works are being constructed concurrently with WDII Dredging and Filling Works					
		 deployment of silt curtains around the dredging and fill release points to contain SS within the construction site during dredging and filling; deployment of silt screens at the cooling water intakes and WSD salt water intakes to further minimise the intake of SS within the sea water. 	TDD's Contractor	Reclamation Areas as appropriate When CRIII and WDII - Dredging and Filling Works occur concurrently End of Concurrent Works	С	R	-
		Specific Measures Associated with Floating Debris The result of the floating debris simulation has shown that the intermediate layout of the proposed reclamation has potential to trap floating rubbish. Monitoring and control of the construction activities should be taken to prevent the release of construction waste and rubbish from the construction site. Collection of floating debris should be carried out at least once every day by the CRIII Contractor, and more frequently (two or three times per day) at the water body south of the Initial Reclamation Area West and near the cooling water intakes where large substances could block the screens and filter pipes of the intakes and reduce their efficiency. Debris should be collected and taken to landfill sites for disposal.	TDD's Contractor	Whole reclamation area During construction At end of construction	С	R	-
		Specific Measures for Dealing with Culvert L Outfall at Completion of CRIII Eastern Seawall As a mitigation measure, to avoid the accumulation of water borne pollutants within a temporary embayment to the east of CRIII, an impermeable barrier, suspended from a floating boom on the water surface and extending down to the seabed, will be erected by the CRIII Contractor on completion of the CRIII eastern seawall. The barrier will channel the stormwater discharge flows from Culvert L to the outside of the embayment. The CRIII Contractor will maintain this barrier until the WDII Contractor takes possession of this site, whereupon the WDII Contractor will takeover the maintenance of this barrier until the reclamation works in this area are carried out and the new Culvert L extension is constructed.	TDD's Consultant	Culvert L Outfall During Construction To handover to WDII Contractor	С	R	



No.	Activity	Mitigation/EIA Recommendations	Responsibility for Implementation	Location Duration completion of measures	Implementation Stage C : Construction D : Design	Permit Conditions apply to	Relevant Guidelines Legislation
		Construction Run-off and Drainage Control of Site Surface Runoff: Surface run-off from construction sites should be discharged into storm drains via adequately designed sand/silt removal facilities such as sand traps, silt traps and sediment basins. Channels or earth bunds or sand bag barriers should be provided on site to properly direct stormwater to such silt removal facilities. Perimeter channels at site boundaries should be provided where necessary. Catchpits and perimeter channels should be constructed in advance of site formation works and earthworks. Silt removal facilities, channels and manholes should be maintained. Construction works should be programmed to minimise soil excavation works in rainy seasons (April to September). If excavation in soil cannot be avoided, temporarily exposed slope surfaces should be covered and temporary access roads should be protected by crushed stone or gravel, as excavation proceeds. Intercepting channels should be provided. Earthworks final surfaces should be well compacted and the subsequent permanent work or surface protection should be carried out immediately after the final surfaces are formed to prevent erosion caused by rainstorms. Appropriate drainage such as intercepting channels should be provided where necessary. Measures should be taken to minimise the ingress of rainwater into trenches. If excavation of trenches in wet seasons is necessary, they should be dug and backfilled in short sections. Rainwater pumped out from trenches or foundation excavations should be discharged into storm drains via silt removal facilities.	TDD's Contractor	Works Area During construction End of construction	С	P,R,A,C	7
		- Manholes should be adequately covered and temporarily sealed. - Groundwater - Groundwater pumped out of tunnels or caverns should be discharged into storm drains after the removal of silt.					



No.	Activity	Mitigation/EIA Recommendations	Responsibility for Implementation	Location Duration completion of measures	Implementation Stage C: Construction D: Design	Permit Conditions apply to	Relevant Guidelines Legislation
		 Boring and Drilling Water Water used in ground boring and drilling for site investigation or rock/soil anchoring should as far as practicable be recirculated after sedimentation. Wastewater should be discharged into storm drains via silt removal facilities. Wastewater from Concrete Batching and Precast Concrete Casting Wastewater generated from the washing down of mixer trucks and drum mixers and similar equipment should wherever practicable be recycled. The discharge of wastewater should be kept to a minimum. To prevent pollution from wastewater overflow, the pump sump of any water recycling system should be provided with an on-line standby pump of adequate capacity and with automatic alternating devices. Under normal circumstances, surplus wastewater may be discharged into foul sewers after treatment in silt removal and pH adjustment facilities (to within the pH range of 6 to 10). Disposal of wastewater into storm drains will require more elaborate treatment. Surface run-off should be segregated from the concrete mixing and casting yard area as much as possible, and diverted to the stormwater drainage system. Surface run-off contaminated by materials in a concrete mixing area or casting yard should be adequately treated before disposal into stormwater drains. 	TDD's Contractor	Work Area During construction End of construction	С	P,R,A,C	7
		 Wheel Washing Water All vehicles and plant should be cleaned before they leave the construction site. A wheel washing bay should be provided at every site exit if practicable and wash-water should have sand and silt settled out or removed before discharging into storm drains. The section of construction road between the wheel washing bay and the public road should be paved with backfall to reduce vehicle tracking of soil and to prevent site run-off from entering public road drains. Bentonite Slurries Bentonite slurries should be reconditioned and reused wherever practicable. If the disposal of a certain residual quantity cannot be avoided, the used slurry may be disposed of at the marine spoil site subject to obtaining a marine dumping licence from EPD (on a case-by-case basis). 		Work Area During construction End of construction	С	P,R,A,C	7



No.	Activity	Mitigation/EIA Recommendations	Responsibility for Implementation	Location Duration completion of measures	Implementation Stage C : Construction D : Design	Permit Conditions apply to	Relevant Guidelines Legislation
		- If the used bentonite slurry is intended to be disposed of through the public drainage system, it should be treated to the respective effluent standards applicable to foul sewers, storm drains or the receiving waters as set out in the WPCO Technical Memorandum on Effluent Standards.					
		Wastewater from Building Construction Before commencing any demolition works, all sewer and drainage connections should be sealed to prevent building debris, soil, sand etc. from entering public sewers/drains. Wastewater generated from building construction activities including concreting, plastering, internal decoration, cleaning of works and similar activities should not be discharged into the stormwater drainage system. If the wastewater is to be discharged into foul sewers, it should undergo the removal of settleable solids in a silt removal facility, and pH adjustment as necessary.					
		-Licensing of Construction Site Discharges within Water Control Zones -All discharges into any drainage or sewerage systems, or inland or coastal waters, or into the ground (e.g. from septic tanks) within a Water Control Zone are controlled under the Water Pollution control Ordinance (WPCO), except the discharge of domestic sewage into foul sewers or the discharge of unpolluted water into storm drains or into the waters of Hong Kong. Construction site discharges are controlled under the WPCODischarges controlled under the WPCO must comply with the terms and conditions of a valid WPCO licence.					

No.	Activity	Mitigation/EIA Recommendations		Location Duration completion of measures	Implementation Stage C : Construction D : Design	Permit Conditions apply to	Relevant Guidelines Legislation
8.	Construction Waste Control Requirements	Specific Measures Associated with Marine sediments					
		In accordance with the WBTC No. 3/2000, the seriously contaminated material must be dredged and transported with great care. Mitigation measures, includeding the use of close-grab dredgers, shall be incorporated. The dredged contaminated sediment must be effectively isolated from the environment upon final disposal and shall be disposed of at the East Sha Chau Contaminated Mud Pits.	TDD's Contractor	Whole Reclamation Area During Reclamation Works End of Reclamation Work	С	R	7
		Segregation and Disposal of Wastes · inert demolition/construction waste material when deemed suitable for reclamation or land formation should be re-used on-site; · non-inert demolition / construction waste material should be disposed of at landfills; · chemical waste as defined by Schedule 1 of the Waste Disposal (Chemical Waste) (General) Regulation, should be stored in accordance with approved methods defined in the Regulation and Code of Practice and the chemical waste disposed of at the Chemical Waste Treatment Facility located at Tsing Yi or an approved recycler; · general refuse should be recycled where possible or disposed of at public landfill.	TDD's Contractor	Works Areas During Construction End of Construction	С	P, R, A, C	1,8, 9
		Storage, Collection and Transport of Waste wastes should be handled and stored in a manner which ensures that they are held securely without loss or leakage thereby minimising the potential for pollution. Release of these potential pollutants into marine waters during storage, handling or barge transportation should not be permitted as introduction of polluted waters is likely to have detrimental effects on water quality and water sensitive receivers; only reputable waste hauliers authorised to collect the specific category of waste concerned should be employed; appropriate measures should be employed to minimise windblown litter and dust during transportation by using enclosed bins, covering trucks or transporting wastes in enclosed containers; the necessary waste disposal permits and registrations should be obtained from the appropriate authorities, if they are required, in accordance with the Waste Disposal	TDD's Contractor	Works Areas During Construction End of Construction	С	P, R, A, C	1, 8, 9



No.	Activity	Mitigation/EIA Recommendations	Responsibility for Implementation	Location Duration completion of measures	Implementation Stage C : Construction D : Design	Permit Conditions apply to	Relevant Guidelines Legislation
9	Construction Landscape and Visual Control Requirements	Ordinance (Cap 354), Waste Disposal (Chemical Waste) (General) Regulation (Cap 354) and the Crown Land Ordinance; · collection of general refuse should be carried out frequently, preferably daily; · waste should only be disposed of at licensed sites and the civil engineering contractor should develop procedures to ensure that illegal disposal of wastes does not occur; · waste storage areas should be well maintained and cleaned regularly; · records should be maintained of the quantities of wastes generated, recycled and disposed, determined by weighing each load or other method; and · A "trip ticket" system should be implemented, if required by Government. Construction stage landscape and visual mitigation measures should include: · Minimising contractors accesses and working areas as far as possible; · Protection and retention of existing vegetation where possible in accordance with the Hong Kong Government "A Guide to Tree Planting and Maintenance in Urban Hong Kong, Section 5" Care of Trees on Development Sites' and the Country Parks Ordinance · Transplanting of trees where appropriate; · Advance planting and visual screening; · Conservation of top soil; · Design of the temporary works areas so as to optimise eventual use as promenade and public open space; and · Sensitively designed site hoarding.	TDD's design consultant	Area wide during design and contract preparation	D	P, R, A, C	11, 12, 13,14
10	Monitoring and Audit	To be carried out in accordance with the Schedule in the EM and A Manual	TDD*/Contractor/ RSS TDD's design	Works areas During construction End of construction and within one year of operational phase Area wide during design and	C/O D	P, R, A, C	1 11,12,13,14
			consultant	contract preparation	D	Ι, Ιζ, Α, Ο	11,12,10,14



Relevant Guidelines Legislation

- 1. Environmental Impact Assessment Ordinance Technical Memorandum (EIAO)
- 2. HKPSG
- 3. ExCo Criteria for ITR
- 4. Noise Control Ordinance
- 5. The ProPECC Note PN2/93 (Construction Noise daytime limits)
- 6. Air Pollution Control Ordinance (APCO)
- 7. Water Pollution Control Ordinance (WPCO)(Cap. 358)
- 8. Waste Disposal Ordinance (Cap 354)
- 9. Waste Disposal (Chemical Waste)(General) Regulation (Cap 354)
- 10. Land Ordinance (Cap 28)
- 11. WBTC 25/92 Allocation of Space for Urban Trees
- 12. WBTC 25/93 Control of Visual Impact of Slopes
- 13. WBTC 18/94 Management and Maintenance of both Natural Vegetation and Landscape Works
- 14. WBTC 24/94 and PELBTC 3/94 "Tree Preservation"
- 15. Antiquities and Monuments Ordinance (Cap 53)

Permit Conditions apply to

- P Primary and District Distributor Roads
- R Reclamation
- A North Island Line Protection Works
- C Central and Wanchai Bypass
- + These items should be excluded from any Environmental Permit conditions as these refer to future development of the area (which is not designated under the EIAO), and are not related to reclamation and dredging activities which are designated, and can hence be controlled through EP conditions.
- * Normally undertaken by a specialist monitoring team employed directly by the proponent and audited by the Environmental Works Checker.

Appendix 4.1

Action and Limit Level

Action and Limit Level

Action and Limit Level for Noise Monitoring

Time Period	Action Level	Limit Level	
07:00 - 19:00 hours on normal weekdays	When one documented complaint is received.	70 dB(A)	

Action and Limit Level for Air Monitoring

Monitoring Locations	1-hour TSP Le	vel inµg/m3	24-hour TSP Level inµg/m3		
	Action Level	Limit Level	Action Level	Limit Level	
ACL1 - City Hall	460	500	163	260	
ACL2a - Contractor HK/2012/08 Site Office	300.1	500	187.3	260	

Appendix 4.2

Copies of Calibration Certificates

Calibration Data for High Volume Sampler (TSP Sampler)

Location	:	ACL1	Calbration Date	:	18-Dec-13
Equipment no.	:	EL222	Calbration Due Dat	:	18-Feb-14

CALIBRATION OF CONTINUOUS FLOW RECORDER

Ambient Condition							
Temperature, T _a	284	Kelvin	Pressure, P _a	1020	mmHg		

Orifice Transfer Standard Information								
Equipment No.	EL086	Slope, m _c	Slope, m _c 2.01968 Intercept, bc -0.02					
Last Calibration Date	15-Jul-13		$(HxP_a/1013.3x298/T_a)^{1/2}$					
Next Calibration Date	15-Jul-14	$= m_c \times Q_{std} + b_c$						

	Calibration of RSP									
Calibration	Mar	Manometer Reading		Q _{std}	Continuous Flow	IC				
Point	H (inches of water)		(m ³ / min.)	Recorder, W	(W(P _a /1013.3x298/T _a) ^{1/2} /35.31)					
	(up)	(down)	(difference)	X-axis	(CFM)	Y-axis				
1	6.1	6.1	12.2	1.7910	62	63.7194				
2	5.0	5.0	10.0	1.6227	53	54.4698				
3	4.0	4.0	8.0	1.4529	45	46.2480				
4	2.5	2.5	5.0	1.1514	31	31.8597				
5	1.5	1.5	3.0	0.8950	20	20.5546				

By Linear Regression of Y on X

Slope, m = 47.9532 Intercept, b = -22.9296

Correlation Coefficient* = 0.9994

Calibration Accepted = Yes/Ne**

Remarks :

 Calibrated by Date
 :
 Henry
 Checked by
 :
 Derek Lo

 Date
 :
 18-Dec-13

 $^{^{\}star}$ if Correlation Coefficient < 0.990, check and recalibration again.

^{**} Delete as appropriate.



Calibration Data for High Volume Sampler (TSP Sampler)

Location :		ACL2a				Calbra	tion Date	:	4-Dec-13
Equipment no.		EL111				Calbra	tion Due Dat	:	4-Feb-14
CALIBRATION OF CON	ITINUOUS	S FLOW RE	CORDER						
			A	mbient Co	ndition				
Temperature, T _a		295		Kelvin	Pressure, P	a		1020	0 mmHg
Orifice Transfer Standard Information									
Equipment No.		EL086		Slope, m _c	2.019	68	Intercept, be	С	-0.02746
Last Calibration Date		15-Jul-1	3		(HxI	P _a / 101	3.3 x 298	/ T	a) ^{1/2}
Next Calibration Date		15-Jul-1	4		=	m _c x	$Q_{std} + b_c$		
			C	alibration	of RSP				
Calibration	Manometer Reading		d) _{std}	Continuous Flow		IC		
Point	Н(inches of	water)	(m ³	/ min.)	Reco	rder, W	(W(P _a /1013.3x298/T _a) ^{1/2} /35.31)	
	(up)	(down)	(difference)	X-	axis	(CFM)		Y-axis	
1	6.2	6.2	12.4	1.	7717	61		61.5117	
2	4.9	4.9	9.8	1.	5766	55		55.4614	
3	3.9	3.9	7.8	1.	4080	49		49.4111	
4	2.5	2.5	5.0	1.	1300		40	40.3356	
5	1.5	1.5	3.0	0.	8784		32		32.2685
By Linear Regression of	Y on X								
	Slope, m	=	32.9	378	Int	ercept, b	= 3	3.234	14
Correlation Co	oefficient*	=	0.99	999					
Calibration	Accepted	=	Yes/	¥e**					
* if Correlation Coefficien	nt < 0.990,	check and	recalibration	n again.					
** Delete as appropriate.									
Remarks :									
Calibrated by		Henry				Checke	ed by	:	Derek Lo
Date :		1-Dec-13				Date		:	4-Dec-13



TISCH ENVIROMENTAL, INC.
145 SOUTH MIAMI AVE.
VILLAGE OF CLEVES, OH 45002
513.467.9000
877.263.7610 TOLL FREE
513.467.9009 FAX
WWW.TISCH-ENV.COM

AIR POLLUTION MONITORING EQUIPMENT

ORIFICE TRANSFER STANDARD CERTIFICATION WORKSHEET TE-5025A

Date - Jul 15, 2013 Rootsmeter S/N 0438320 Ta (K) - Operator Tisch Orifice I.D 0005 Pa (mm) -								
			========		METER	ORFICE		
PLATE	VOLUME	VOLUME	DIFF	DIFF	DIFF	DIFF		
OR	START	STOP	VOLUME	TIME	Hg	H2O		
Run #	(m3)	(m3)	(m3)	(min)	(mm)	(in.)		
1	NA	NA	1.00	1.3910	3.2	2.00		
2	NA	NA	1.00	0.9830	6.4	4.00		
3	NA	NA	1.00	0.8800	7.9	5.00		
4	NA	NA	1.00	0.8380	8.8	5.50		
5	NA	NA	1.00	0.6930	12.7	8.00		

DATA TABULATION

Vstd	(x axis) Qstd	(y axis)		Va	(x axis) Qa	(y axis)
0.9884 0.9843 0.9822 0.9811 0.9760	0.7106 1.0013 1.1161 1.1708 1.4084	1.4090 1.9926 2.2278 2.3365 2.8180		0.9958 0.9916 0.9895 0.9884 0.9832	0.7159 1.0087 1.1244 1.1795 1.4188	0.8888 1.2570 1.4054 1.4740 1.7777
Qstd slop intercept coefficie	(b) = ent (r) =	2.01968 -0.02746 0.99999	Ta) 1	Qa slope intercept coefficie	t (b) =	1.26469 -0.01732 0.99999
y axis =	POKI [HZO (F	2a//60)(298/1	ra)]	y axis =	20K1 [H20 (1	.a/Pa)]

CALCULATIONS

Vstd = Diff. Vol[(Pa-Diff. Hg)/760](298/Ta)
Qstd = Vstd/Time

Va = Diff Vol [(Pa-Diff Hg)/Pa]
Qa = Va/Time

For subsequent flow rate calculations:

Qstd = $1/m\{ [SQRT (H2O (Pa/760) (298/Ta))] - b\}$ Qa = $1/m\{ [SQRT H2O (Ta/Pa)] - b\}$



Certificate of Calibration and Conformance

Certificate Number 2013-172795

Instrument Model 831, Serial Number 0003227, was calibrated on 16APR2013. The instrument meets factory specifications per Procedure D0001.8310, ANSI S1.4-1983 (R 2006) Type 1; S1.4A-1985; S1.43-1997 Type 1; S1.11-2004 Octave Band Class 1; S1.25-1991; IEC 61672-2002 Class 1; 60651-2001 Type 1; 60804-2000 Type 1; 61260-2001 Class 1; 61252-2002.

New Instrument

Date Calibrated: 16APR2013

Calibration due:

Calibration Standards Used

MANUFACTURER	MODEL	SERIAL NUMBER	INTERVAL	CAL. DUE	TRACEABILITY NO.
Stanford Research Systems	DS360	61889	12 Months	30JAN2014	61889-013013

Reference Standards are traceable to the National Institute of Standards and Technology (NIST)

Calibration Environmental Conditions

Temperature: 23 ° Centigrade

Relative Humidity: 30 %

Affirmations

This Certificate attests that this instrument has been calibrated under the stated conditions with Measurement and Test Equipment (M&TE) Standards traceable to the U.S. National Institute of Standards and Technology (NIST). All of the Measurement Standards have been calibrated to their manufacturers' specified accuracy / uncertainty. Evidence of traceability and accuracy is on file at Provo Engineering & Manufacturing Center. An acceptable accuracy ratio between the Standard(s) and the item calibrated has been maintained. This instrument meets or exceeds the manufacturer's published specification unless noted.

The collective uncertainty of the Measurement Standard used does not exceed 25% of the applicable tolerance for each characteristic calibrated unless otherwise noted.

The results documented in this certificate relate only to the item(s) calibrated or tested. A one year calibration is recommended, however calibration interval assignment and adjustment are the responsibility of the end user. This certificate may not be reproduced, except in full, without the written approval of the issuer.

Tested with PRM831-023959

Signed

echnician: Ron Harris

Page 1 of 1

~ Certificate of Calibration and Compliance ~

Microphone Model: 377B02

Serial Number: LW135892

Manufacturer: PCB

Calibration Environmental Conditions

Environmental test conditions as printed on microphone calibration chart.

Reference Equipment

Manufacturer	Model #	Serial #	PCB Control #	Cal Date	Due Date
Hewlett Packard	34401A	MY41045214	LD-001	3/8/12	3/8/13
Bruel & Kjaer	4192	2657834	CA1270	11/16/12	11/15/13
Newport	BTH-W/N	8410668	CA1187	not required	not required
Larson Davis	PRM915	124	CA-1024	12/6/12	12/6/13
Larson Davis	PRM902	4709	CA1453	10/16/12	10/16/13
Larson Davis	2559LF	3216	CA-883	not required	not required
Larson Davis	ADP005	1	LD-017	not required	not required
Larson Davis	PRM916	127	CA-924	4/4/12	4/4/13
Larson Davis	CAL250	5025	CA1277	3/7/12	3/7/13
Larson Davis	2201	140	CA-891	4/20/12	4/19/13
Larson Davis	2900	1079	CA-521A	6/10/11	6/10/13
Larson Davis	PRA951-4	234	CA1154	9/19/12	9/19/13
0	0	0	0	not required	not required
0	0	0	0	not required	not required

Frequency sweep performed with B&K UA0033 electrostatic actuator.

Condition of Unit

As Found: N/A

As Left: New unit in tolerance

Notes

- 1. Calibration of reference microphone is traceable through PTB.
- 2. This certificate shall not be reproduced, except in full, without written approval from PCB Piezotronics, Inc.
- 3. Calibration is performed in compliance with ISO 9001, ISO 10012-1, ANSI/NCSL Z540.3 and ISO 17025.
- 4. See Manufacturer's Specification Sheet for a detailed listing of performance specifications.
- 5. Open circuit sensitivity is measured using the insertion voltage method following procedure AT603-5.
- 6. Measurement uncertainty (95% confidence level with coverage factor of 2) for sensitivity is +/-0.20 dB.
- 7. Unit calibrated per ACS-20.

Technician:

Milton Munger m/m

Date:

February 25, 2013





3425 Walden Avenue, Depew, New York, 14043

TEL: 888-684-0013

FAX: 716-685-3886

www.pcb.com

~ Calibration Report ~

Microphone Model: 377B02

Serial Number: LW135892

Description: 1/2" Free-Field Microphone

Calibration Data

Open Circuit Sensitivity @ 251.2 Hz: 47.69 mV/Pa

Polarization Voltage, External: 0 V

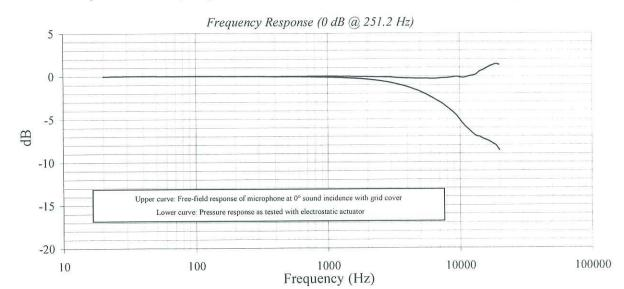
-26.43 dB re 1V/Pa

Capacitance: 12.6 pF

Temperature: 71 °F (22°C)

Ambient Pressure: 996 mbar

Relative Humidity: 25 %



Freq	Lower	Upper	Freq	Lower	Upper	Freq	Lower	Upper	Freq	Lower	Upper
(Hz)	(dB)	(dB)	(Hz)	(dB)	(dB)	(Hz)	(dB)	(dB)	(Hz)	(dB)	(dB)
20.0	-0.01	-0.01	1584.9	-0.23	-0.02	6683.4	-2.79	-0.27	-		W.
25.1	0.02	0.02	1678.8	-0.25	-0.02	7079.5	-3.01	-0.23	170	-	-
31.6	0.04	0.04	1778.3	-0.28	-0.03	7498.9	-3.26	-0.19	±6	(#)	170
39.8	0.04	0.04	1883.7	-0.31	-0.03	7943.3	-3.58	-0.19	(*)	-	*
50.1	0.03	0.03	1995.3	-0.35	-0.04	8414.0	-3.88	-0.15	141	-	120
63.1	0.03	0.03	2113.5	-0.39	-0.05	8912.5	-4.21	-0.10	-	-	120
79.4	0.02	0.02	2238.7	-0.43	-0.06	9440.6	-4.57	-0.05	(7)	(7)	170
100.0	0.02	0.02	2371.4	-0.48	-0.07	10000.0	-5.07	-0.12	199		-
125.9	0.02	0.02	2511.9	-0.53	-0.07	10592.5	-5.57	-0.17	141	1,000	
158.5	0.01	0.01	2660.7	-0.59	-0.08	11220.2	-5.96	-0.10	121	200	-
199.5	0.01	0.01	2818.4	-0.65	-0.09	11885.0	-6.31	0.01		-	12
251.2	0.00	0.00	2985.4	-0.72	-0.10	12589.3	-6.68	0.09	0.50	1075	170
316.2	-0.01	0.00	3162.3	-0.82	-0.14	13335.2	-6.97	0.22	250	(1996)	-
398.1	-0.02	-0.02	3349.7	-0.90	-0.16	14125.4	-7.05	0.54	1(4)	((4)	(4)
501.2	-0.03	0.01	3548.1	-1.00	-0.18	14962.4	-7.27	0.70	72	12	-
631.0	-0.04	0.00	3758.4	-1.10	-0.20	15848.9	-7.43	0.92	47	1.0	-
794.3	-0.07	0.02	3981.1	-1.22	-0.22	16788.0	-7.59	1.13	100	2	
1000.0	-0.10	0.02	4217.0	-1.34	-0.23	17782.8	-7.83	1.28	-	=	0.50
1059.3	-0.11	0.02	4466.8	-1.47	-0.24	18836.5	-8.09	1.42	12	=	-
1122.0	-0.12	0.02	4731.5	-1.62	-0.25	19952.6	-8.61	1.32	2	2	12
1188.5	-0.14	0.01	5011.9	-1.78	-0.25		070	37	=	-	- 2
1258.9	-0.15	0.01	5308.8	-1.96	-0.26	: w	100	: e-	Ħ.	5	*
1333.5	-0.17	0.01	5623.4	-2.14	-0.26	0.50	((4)	S#1	-	+	=
1412.5	-0.19	0.00	5956.6	-2.35	-0.28	12	12	250	-	×	=
1496.2	-0.21	-0.01	6309.6	-2.56	-0.27	107	-	(42)	2	2	ω.

Technician:

Milton Munger MIM

Date:

February 25, 2013





3425 Walden Avenue, Depew, New York, 14043

TEL: 888-684-0013 FAX: 716-685-3886

www.pcb.com

ID:CAL60-3444681319.486



Calibration Certificate

Certificate No.

34228

Page

1 of 2 Pages

Customer: Lam Geotechnics Limited

Address: 11/F, Centre Point, 181-185 Gloucester Road, Wanchai, Hong Kong.

Order No.: Q31610

Date of receipt

21-Jun-13

Item Tested

Description: Sound Level Calibrator

Manufacturer: Rion

Model

: NC-73

Serial No.

: 10707358

Test Conditions

Date of Test: 25-Jun-13

 $(23 \pm 3)^{\circ}C$

Supply Voltage : --

Relative Humidity: (50 ± 25) %

Test Specifications

Ambient Temperature :

Calibration check.

Ref. Document/Procedure: F21, Z02.

Test Results

All results were within the manufacturer's specification.

The results are shown in the attached page(s).

Main Test equipment used:

			T bla to
Equipment No.	Description Description	Cert. No.	Traceable to
S014	Spectrum Analyzer	30259	NIM-PRC & SCL-HKSAR
S024	Sound Level Calibrator	30620	NIM-PRC & SCL-HKSAR
S041	Universal Counter	28347	SCL-HKSAR
S206	Sound Level Meter	30655	SCL-HKSAR
0200			

The values given in this Calibration Certificate only relate to the values measured at the time of the test and any uncertainties quoted will not include allowance for the equipment long term drift, variations with environmental changes, vibration and shock during transportation, overloading, mis-handling, or the capability of any other laboratory to repeat the measurement. Hong Kong Calibration Ltd. shall not be liable for any loss or damage resulting from the use of the equipment.

The test equipment used for calibration are traceable to International System of Units (SI). The test results apply to the above Unit-Under-Test only

Calibrated by

25-Jun-13

Date:

This Certificate is issued by:

Hong Kong Calibration Ltd.

Unit 8B, 24/F., Well Fung Industrial Centre, No. 58-76, Ta Chuen Ping Street, Kwai Chung, NT, Hong Kong.

Tel: 2425 8801 Fax: 2425 8646

The copyright of this certificate is owned by Hong Kong Calibration Ltd.. It may not be reproduced except in full.

E



Calibration Certificate

Certificate No. 34228

Page 2 of 2 Pages

Results:

1. Level Accuracy (at 1 kHz)

	Managed Value	Mfr's Spec.
UUT Nominal Value	Measured Value	
94 dB	93.88 dB	± 1 dB
7T UD		14 it

Uncertainty: ± 0.2 dB

2. Frequency Accuracy

UUT Nominal Value	Measured Value	Mfr's Spec.
1 kHz	0.995 kHz	± 2 %

Uncertainty: ± 0.1 %

3. Level Stability: 0.0 dB Uncertainty: ± 0.01 dB

4. Total Harmonic Distortion : < 0.2 %

Mfr's Spec. : < 3 %

Uncertainty: ± 2.3 % of reading

Remark: 1. UUT: Unit-Under-Test

- 2. The uncertainty claimed is for a confidence probability of not less than 95%.
- 3. The above measured values were the mean of 3 measurements.
- 4. Atmospheric Pressure: 999 hPa

----- END -----

Appendix 5.1

Monitoring Schedules for Reporting Month and Coming Reporting Month

Contract No. HK/2011/07

Wan Chai Development Phase II and Central-Wan Chai Bypass Sampling, Field Measurement and Testing Works (Stage 2)

Environmental Monitoring Schedule January 2014

Sunday	Monday	Tuesday	Wednesday		Thursday		Friday		Saturday	
			01	1-Jan		02-Jan		03-Jan		04-Jan
							24hr TSP		1hr TSP	
05-Jan	06-Jan	07-Jan	80	3-Jan		09-Jan		10-Jan		11-Jan
					24hr TSP		1hr TSP			
12-Jan	13-Jan	14-Jan	15	5-Jan		16-Jan		17-Jan		18-Jan
			24hr TSP		1hr TSP					
19-Jan	20-Jan	21-Jan	22	2-Jan		23-Jan		24-Jan		25-Jan
	24hr TSP (ACL1)						24h- TCD (ACI 4)			
	2 (3.02.1)	1hr TSP 24hr TSP (ACL2a)					24hr TSP (ACL1)		1hr TSP 24hr TSP (ACL2a)	
		, ,								
26-Jan	27-Jan	28-Jan	29	9-Jan		30-Jan		31-Jan		
			24hr TSP		1hr TSP					

^{*} Due to lack of electricity supply, the 24hr TSP at ACL2a was rescheduled from 20 Jan 2014 to 21 Jan 2014 and from 24 Jan 2014 to 25 Jan 2014.

Contract No. HK/2011/07

Wan Chai Development Phase II and Central-Wan Chai Bypass Sampling, Field Measurement and Testing Works (Stage 2)

Tentative Environmental Monitoring Schedule February 2014

Sunday	Monday	Tuesday	Wednesday	Thursday	Friday	Saturday	
						01)1-Fe
02-Feb	03-Feb	04-Feb	05-Feb	06-Feb	07-Feb	08)8-Fe
		24hr TSP	1hr TSP				
09-Feb	10-Feb	11-Feb	12-Feb	13-Feb	14-Feb	18	5-Fe
	24hr TSP	1hr TSP				24hr TSP	
16-Feb	17-Feb	18-Feb	19-Feb	20-Feb	21-Feb	22	22-F
	1hr TSP				24hr TSP	1hr TSP	
23-Feb	24-Feb	25-Feb					
				24hr TSP	1hr TSP		

Appendix 5.2

Continuous Noise Monitoring Results and Graphical Presentations

Ocadiovana Naisa Madiania a	0-1-				
Continuous Noise Monitoring I Normal Day 07:00-19:00	Data ACL3 (City Hall) 06/01/2014 12:31 61.6	11/01/2014 07:01 58.1	16/01/2014 13:31 61.2	22/01/2014 08:01 60.4	27/01/2014 14:31 63.4
01/01/2014 07:01 56.8	06/01/2014 13:01 61.5	11/01/2014 07:31 59.4	16/01/2014 14:01 61.4	22/01/2014 08:31 61.2	27/01/2014 15:01 61.7
	06/01/2014 13:31 61.8	11/01/2014 08:01 61.2	16/01/2014 14:31 61.0	22/01/2014 09:01 61.5	27/01/2014 15:31 62.0
01/01/2014 07:31 58.0	06/01/2014 14:01 62.0	11/01/2014 08:31 60.9	16/01/2014 15:01 61.2	22/01/2014 09:31 64.4	27/01/2014 16:01 62.5
01/01/2014 08:01 57.5	06/01/2014 14:31 61.8	11/01/2014 09:01 62.0	16/01/2014 15:31 61.8	22/01/2014 10:01 66.9	27/01/2014 16:31 62.6
01/01/2014 08:31 57.4	06/01/2014 15:01 61.6	11/01/2014 09:31 62.5	16/01/2014 16:01 61.7	22/01/2014 10:31 62.1	27/01/2014 17:01 62.2
01/01/2014 09:01 57.7	06/01/2014 15:31 62.2	11/01/2014 10:01 59.6	16/01/2014 16:31 63.8	22/01/2014 11:01 45.3	27/01/2014 17:31 62.4
01/01/2014 09:31 57.9	06/01/2014 16:01 62.5	11/01/2014 10:31 64.1	16/01/2014 17:01 61.8	22/01/2014 11:31 62.2	27/01/2014 18:01 62.1
01/01/2014 10:01 59.2	06/01/2014 16:31 62.8	11/01/2014 11:01 62.5	16/01/2014 17:31 61.6	22/01/2014 12:01 60.9	27/01/2014 18:31 62.7
01/01/2014 10:31 58.8	06/01/2014 17:01 62.8	11/01/2014 11:31 63.5	16/01/2014 18:01 62.2	22/01/2014 12:31 60.6	28/01/2014 07:01 59.1
01/01/2014 11:01 59.4	06/01/2014 17:31 62.6	11/01/2014 12:01 61.6	16/01/2014 18:31 62.6	22/01/2014 13:01 60.5	28/01/2014 07:31 61.3
01/01/2014 11:31 60.5	06/01/2014 18:01 62.3	11/01/2014 12:31 61.8	17/01/2014 07:01 59.3	22/01/2014 13:31 62.6	28/01/2014 08:01 62.0
01/01/2014 12:01 59.8	06/01/2014 18:31 61.6	11/01/2014 13:01 61.5	17/01/2014 07:31 60.8	22/01/2014 14:01 58.6	28/01/2014 08:31 62.9
01/01/2014 12:31 60.0	07/01/2014 07:01 60.2	11/01/2014 13:31 61.8	17/01/2014 08:01 61.5	22/01/2014 14:31 60.9	28/01/2014 09:01 63.2
01/01/2014 13:01 61.3	07/01/2014 07:31 61.3	11/01/2014 14:01 52.4	17/01/2014 08:31 61.8	22/01/2014 15:01 60.9	28/01/2014 09:31 69.7
01/01/2014 13:31 60.9	07/01/2014 08:01 62.5	11/01/2014 14:31 57.2	17/01/2014 09:01 62.5	22/01/2014 15:31 60.9	28/01/2014 10:01 71.4
01/01/2014 14:01 61.9	07/01/2014 08:31 62.3	11/01/2014 15:01 57.5	17/01/2014 09:31 62.0	22/01/2014 16:01 61.0	28/01/2014 11:01 67.2
01/01/2014 14:31 62.1	07/01/2014 09:01 62.6	11/01/2014 15:31 62.7	17/01/2014 10:01 63.1	22/01/2014 16:31 61.4	28/01/2014 11:31 63.8
01/01/2014 15:01 62.3	07/01/2014 09:31 63.0	11/01/2014 16:01 64.0	17/01/2014 10:31 62.3	22/01/2014 17:01 61.0	28/01/2014 12:01 61.8
01/01/2014 15:31 63.0	07/01/2014 10:01 62.0	11/01/2014 16:31 56.8	17/01/2014 11:01 62.3	22/01/2014 17:31 61.1	28/01/2014 12:31 61.5
01/01/2014 16:01 63.3 01/01/2014 16:31 64.4	07/01/2014 10:31 62.4	11/01/2014 17:01 61.9	17/01/2014 11:31 61.8	22/01/2014 18:01 61.0 22/01/2014 18:31 61.0	28/01/2014 13:01 61.3
01/01/2014 17:01 62.4	07/01/2014 11:01 61.7 07/01/2014 11:31 62.0	11/01/2014 17:31 61.1 11/01/2014 18:01 61.1	17/01/2014 12:01 61.4 17/01/2014 12:31 61.4	23/01/2014 07:01 59.6	28/01/2014 13:31 62.1 28/01/2014 14:01 61.7
01/01/2014 17:31 62.6	07/01/2014 12:01 62.1	11/01/2014 18:31 60.5	17/01/2014 13:01 60.8	23/01/2014 07:31 60.4	28/01/2014 14:31 61.4
01/01/2014 18:01 61.8	07/01/2014 12:31 62.1	13/01/2014 07:01 59.4	17/01/2014 13:31 61.2	23/01/2014 08:01 62.5	28/01/2014 15:01 61.1
01/01/2014 18:31 62.5	07/01/2014 13:01 61.4	13/01/2014 07:31 61.8	17/01/2014 14:01 61.4	23/01/2014 08:31 61.8	28/01/2014 15:31 61.9
02/01/2014 07:01 59.2	07/01/2014 13:31 61.7	13/01/2014 08:01 63.8	17/01/2014 14:31 61.0	23/01/2014 09:01 62.9	28/01/2014 16:01 62.8
02/01/2014 07:31 61.4	07/01/2014 14:01 62.1	13/01/2014 08:31 63.6	17/01/2014 15:01 61.2	23/01/2014 09:31 62.7	28/01/2014 16:31 61.4
02/01/2014 08:01 61.6	07/01/2014 14:31 61.3	13/01/2014 09:01 63.8 13/01/2014 09:31 68.8	17/01/2014 15:31 61.8	23/01/2014 10:01 63.4	28/01/2014 17:01 61.8
02/01/2014 08:31 62.3	07/01/2014 15:01 62.8	13/01/2014 10:01 70.1	17/01/2014 16:01 61.7	23/01/2014 10:31 53.9	28/01/2014 17:31 61.9
02/01/2014 09:01 62.3	07/01/2014 15:31 62.1		17/01/2014 16:31 63.8	23/01/2014 11:01 63.9	28/01/2014 18:01 61.6
02/01/2014 09:31 62.5	07/01/2014 16:01 63.1	13/01/2014 10:31 59.4	17/01/2014 17:01 61.8	23/01/2014 11:31 59.4	28/01/2014 18:31 61.9
02/01/2014 10:01 62.1	07/01/2014 16:31 62.4	13/01/2014 11:01 61.2	17/01/2014 17:31 61.6	23/01/2014 12:01 61.6	29/01/2014 07:01 62.0
02/01/2014 10:31 52.2	07/01/2014 17:01 61.3	13/01/2014 11:31 63.1	17/01/2014 18:01 62.2	23/01/2014 12:31 61.1	29/01/2014 07:31 61.1
02/01/2014 11:01 61.6	07/01/2014 17:31 61.6	13/01/2014 12:01 67.4	17/01/2014 18:31 62.6	23/01/2014 13:01 61.7	29/01/2014 08:01 60.5
02/01/2014 11:31 61.1	07/01/2014 18:01 61.8	13/01/2014 12:31 59.8	18/01/2014 07:01 57.8	23/01/2014 13:31 62.0	29/01/2014 08:31 60.0
02/01/2014 12:01 60.6	07/01/2014 18:31 61.6	13/01/2014 13:01 62.7	18/01/2014 07:31 58.6	23/01/2014 14:01 61.6	29/01/2014 09:01 59.2
02/01/2014 12:31 61.5	08/01/2014 07:01 59.7	13/01/2014 13:31 62.8	18/01/2014 08:01 60.2	23/01/2014 14:31 62.1	29/01/2014 09:31 59.3
02/01/2014 13:01 61.0	08/01/2014 07:31 61.7	13/01/2014 14:01 67.0	18/01/2014 08:31 59.7	23/01/2014 15:01 62.1	29/01/2014 10:01 60.1
02/01/2014 13:31 62.0	08/01/2014 08:01 62.3	13/01/2014 14:31 70.1	18/01/2014 09:01 60.2	23/01/2014 15:31 61.7	29/01/2014 10:31 59.1
02/01/2014 14:01 61.4	08/01/2014 08:31 57.3	13/01/2014 15:01 47.4	18/01/2014 09:31 59.9	23/01/2014 16:01 62.0	29/01/2014 11:01 59.2
02/01/2014 14:31 61.6	08/01/2014 09:01 63.6	13/01/2014 15:31 62.1	18/01/2014 10:01 61.2	23/01/2014 16:31 63.4	29/01/2014 11:31 57.4
02/01/2014 15:01 61.3	08/01/2014 09:31 64.2	13/01/2014 16:01 60.6	18/01/2014 10:31 61.3	23/01/2014 17:01 62.3	29/01/2014 12:01 57.0
02/01/2014 15:31 61.6	08/01/2014 10:01 64.4	13/01/2014 16:31 69.7	18/01/2014 11:01 60.4	23/01/2014 17:31 61.7	29/01/2014 12:31 55.6
02/01/2014 16:01 62.0	08/01/2014 10:31 63.0	13/01/2014 17:01 70.6	18/01/2014 11:31 60.6	23/01/2014 18:01 61.8	29/01/2014 13:01 56.1
02/01/2014 16:31 61.8	08/01/2014 11:01 64.5	13/01/2014 17:31 62.3	18/01/2014 12:01 61.5	23/01/2014 18:31 61.9	29/01/2014 13:31 54.8
02/01/2014 17:01 62.4	08/01/2014 11:31 69.0	13/01/2014 18:01 63.2	18/01/2014 12:31 61.5	24/01/2014 07:01 59.5	29/01/2014 14:01 55.4
02/01/2014 17:31 62.4	08/01/2014 12:01 62.4	13/01/2014 18:31 63.2	18/01/2014 13:01 61.0	24/01/2014 07:31 61.4	29/01/2014 14:31 54.8
02/01/2014 18:01 62.4	08/01/2014 12:31 61.4	14/01/2014 07:01 59.4	18/01/2014 13:31 60.9	24/01/2014 08:01 62.2	29/01/2014 15:01 55.0
02/01/2014 18:31 61.8	08/01/2014 13:01 61.9	14/01/2014 07:31 60.7	18/01/2014 14:01 61.4	24/01/2014 08:31 62.7	29/01/2014 15:31 56.4
03/01/2014 07:01 59.2	08/01/2014 13:31 63.3	14/01/2014 08:01 62.9	18/01/2014 14:31 60.8	24/01/2014 09:01 57.1	29/01/2014 16:01 54.6
03/01/2014 07:31 60.8	08/01/2014 14:01 64.9	14/01/2014 08:31 62.3	18/01/2014 15:01 60.8	24/01/2014 09:31 62.8	29/01/2014 16:31 54.5
03/01/2014 08:01 62.0	08/01/2014 14:31 64.9	14/01/2014 09:01 62.7	18/01/2014 15:31 60.9	24/01/2014 10:01 63.1	29/01/2014 17:01 55.5
03/01/2014 08:31 62.5	08/01/2014 15:01 67.6	14/01/2014 09:31 62.5	18/01/2014 16:01 60.9	24/01/2014 10:31 62.4	29/01/2014 17:31 56.3
03/01/2014 09:01 62.8	08/01/2014 15:31 64.0	14/01/2014 10:01 63.6	18/01/2014 16:31 60.7	24/01/2014 11:01 62.1	29/01/2014 18:01 56.7
03/01/2014 09:31 63.1	08/01/2014 16:01 67.9	14/01/2014 10:31 62.7	18/01/2014 17:01 61.2	24/01/2014 11:31 62.1	29/01/2014 18:31 57.9
03/01/2014 10:01 63.2	08/01/2014 16:31 62.1	14/01/2014 11:01 62.0	18/01/2014 17:31 60.0	24/01/2014 12:01 61.5	30/01/2014 07:01 58.8
03/01/2014 10:31 62.5	08/01/2014 17:01 56.4	14/01/2014 11:31 61.7	18/01/2014 18:01 59.9	24/01/2014 12:31 61.4	30/01/2014 07:31 60.2
03/01/2014 11:01 61.6	08/01/2014 17:31 61.7	14/01/2014 12:01 61.5	18/01/2014 18:31 60.3	24/01/2014 13:01 61.3 24/01/2014 13:31 61.9	30/01/2014 08:01 61.1 30/01/2014 08:31 61.3
03/01/2014 11:31 61.0 03/01/2014 12:01 61.0	08/01/2014 18:01 61.4 08/01/2014 18:31 61.2	14/01/2014 12:31 61.0 14/01/2014 13:01 62.1	20/01/2014 07:01 61.2 20/01/2014 07:31 59.9	24/01/2014 14:01 62.7	30/01/2014 09:01 61.4
03/01/2014 12:31 61.0	09/01/2014 07:01 59.3	14/01/2014 13:31 62.5	20/01/2014 08:01 61.3	24/01/2014 14:31 62.0	30/01/2014 09:31 60.9
03/01/2014 13:01 60.9	09/01/2014 07:31 61.0	14/01/2014 14:01 54.9	20/01/2014 08:31 61.5	24/01/2014 15:01 62.2	30/01/2014 10:01 61.2
03/01/2014 13:31 61.9	09/01/2014 08:01 62.9	14/01/2014 14:31 62.5	20/01/2014 09:01 61.6	24/01/2014 15:31 62.1	30/01/2014 10:31 61.1
03/01/2014 14:01 61.6	09/01/2014 08:31 62.5	14/01/2014 15:01 61.8	20/01/2014 09:31 61.7	24/01/2014 16:01 62.4	30/01/2014 11:01 61.9
03/01/2014 14:31 61.6	09/01/2014 09:01 63.3	14/01/2014 15:31 61.6	20/01/2014 10:01 62.8	24/01/2014 16:31 62.4	30/01/2014 11:31 61.4
03/01/2014 15:01 61.6	09/01/2014 09:31 63.0	14/01/2014 16:01 63.2	20/01/2014 10:31 63.3	24/01/2014 17:01 62.6	30/01/2014 12:01 61.5
03/01/2014 15:31 61.3	09/01/2014 10:01 62.5		20/01/2014 11:01 60.1	24/01/2014 17:31 62.1	30/01/2014 12:31 61.1
03/01/2014 16:01 61.6	09/01/2014 10:31 63.2	14/01/2014 16:31 62.8 14/01/2014 17:01 64.5	20/01/2014 11:31 56.5	24/01/2014 18:01 61.9	30/01/2014 13:01 61.3
03/01/2014 16:31 61.9	09/01/2014 11:01 61.5	14/01/2014 17:31 60.2	20/01/2014 12:01 60.4	24/01/2014 18:31 62.1	30/01/2014 13:31 61.0
03/01/2014 17:01 62.4	09/01/2014 11:31 61.8	14/01/2014 18:01 61.0	20/01/2014 12:31 60.5	25/01/2014 07:01 61.7	30/01/2014 14:01 60.4
03/01/2014 17:31 62.5	09/01/2014 12:01 62.1	14/01/2014 18:31 61.6	20/01/2014 13:01 62.3	25/01/2014 07:31 61.5	30/01/2014 14:31 61.1
03/01/2014 18:01 61.7	09/01/2014 12:31 62.9	15/01/2014 07:01 59.4	20/01/2014 13:31 63.8	25/01/2014 08:01 60.7	30/01/2014 15:01 60.7
03/01/2014 18:31 61.3	09/01/2014 13:01 61.7	15/01/2014 07:31 60.3	20/01/2014 14:01 65.4	25/01/2014 08:31 59.5	30/01/2014 15:31 61.2
04/01/2014 07:01 58.4	09/01/2014 13:31 61.5	15/01/2014 08:01 61.6	20/01/2014 14:31 66.8	25/01/2014 09:01 58.9	30/01/2014 16:01 61.4
04/01/2014 07:31 60.0	09/01/2014 14:01 61.4	15/01/2014 08:31 61.5	20/01/2014 15:01 64.6	25/01/2014 09:31 59.0	30/01/2014 16:31 61.1
04/01/2014 08:01 61.3	09/01/2014 14:31 62.0	15/01/2014 09:01 61.6	20/01/2014 15:31 61.7	25/01/2014 10:01 58.7	30/01/2014 17:01 61.1
04/01/2014 08:31 61.4	09/01/2014 15:01 62.5	15/01/2014 09:31 61.6	20/01/2014 16:01 49.3	25/01/2014 10:31 58.9	30/01/2014 17:31 61.2
04/01/2014 09:01 61.9	09/01/2014 15:31 62.6	15/01/2014 10:01 62.4	20/01/2014 16:31 61.3	25/01/2014 11:01 58.4	30/01/2014 18:01 61.1
04/01/2014 09:31 62.4	09/01/2014 16:01 62.4	15/01/2014 10:31 61.6	20/01/2014 17:01 61.7	25/01/2014 11:31 57.8	30/01/2014 18:31 61.1
04/01/2014 10:01 62.3	09/01/2014 16:31 62.3	15/01/2014 11:01 61.7	20/01/2014 17:31 64.2	25/01/2014 12:01 56.7	Normal Day 19:00-23:00,
04/01/2014 10:31 62.7	09/01/2014 17:01 61.9	15/01/2014 11:31 61.1	20/01/2014 18:01 60.5	25/01/2014 12:31 55.8	
04/01/2014 11:01 61.8	09/01/2014 17:31 61.7	15/01/2014 12:01 60.6	20/01/2014 18:31 60.3	25/01/2014 13:01 55.1	Sunday & Holiday
04/01/2014 11:31 62.5	09/01/2014 18:01 61.5	15/01/2014 12:31 60.6	21/01/2014 07:01 58.2	25/01/2014 13:31 54.7	07:00-23:00
04/01/2014 12:01 61.3	09/01/2014 18:31 61.5	15/01/2014 13:01 60.9	21/01/2014 07:31 59.9	25/01/2014 14:01 56.0	
04/01/2014 12:31 60.6	10/01/2014 07:01 59.8	15/01/2014 13:31 61.4	21/01/2014 08:01 61.3	25/01/2014 14:31 54.6	01/01/2014 19:01 62.1
04/01/2014 13:01 62.1	10/01/2014 07:31 61.5	15/01/2014 14:01 61.0	21/01/2014 08:31 61.5	25/01/2014 15:01 54.4	01/01/2014 19:06 62.1
04/01/2014 13:31 61.6	10/01/2014 08:01 62.4	15/01/2014 14:31 60.7	21/01/2014 09:01 61.6	25/01/2014 15:31 55.1	01/01/2014 19:01 62.1
04/01/2014 14:01 61.0	10/01/2014 08:31 62.6	15/01/2014 15:01 61.4	21/01/2014 09:31 61.7	25/01/2014 16:01 54.7	01/01/2014 19:06 62.1
04/01/2014 14:31 60.9	10/01/2014 09:01 62.9	15/01/2014 15:31 61.6	21/01/2014 10:01 62.8	25/01/2014 16:31 54.1	01/01/2014 19:11 61.7
04/01/2014 15:01 65.3	10/01/2014 09:31 63.8	15/01/2014 16:01 61.4	21/01/2014 10:31 63.3	25/01/2014 17:01 55.4	01/01/2014 19:16 61.3
04/01/2014 15:31 61.4	10/01/2014 10:01 66.8	15/01/2014 16:31 61.4	21/01/2014 11:01 60.1	25/01/2014 17:31 56.2	01/01/2014 19:21 62.0
04/01/2014 16:01 61.3	10/01/2014 10:31 65.6	15/01/2014 17:01 61.3	21/01/2014 11:31 56.5	25/01/2014 18:01 56.7	01/01/2014 19:26 63.2
04/01/2014 16:31 61.1	10/01/2014 11:01 66.5	15/01/2014 17:31 61.7	21/01/2014 12:01 60.4	25/01/2014 18:31 57.7	01/01/2014 19:31 62.1
04/01/2014 17:01 60.0	10/01/2014 11:31 62.2	15/01/2014 18:01 62.0	21/01/2014 12:31 60.5	27/01/2014 07:01 59.8	01/01/2014 19:36 61.9
04/01/2014 17:31 60.4	10/01/2014 12:01 61.3	15/01/2014 18:31 60.8	21/01/2014 13:01 62.3	27/01/2014 07:31 61.5	01/01/2014 19:41 61.2
04/01/2014 18:01 60.1	10/01/2014 12:31 61.5	16/01/2014 07:01 59.3	21/01/2014 13:31 63.8	27/01/2014 08:01 61.6	01/01/2014 19:46 61.2
04/01/2014 18:31 61.5	10/01/2014 13:01 62.2	16/01/2014 07:31 60.8	21/01/2014 14:01 58.6	27/01/2014 08:31 62.3	01/01/2014 19:51 61.5
06/01/2014 07:01 59.8	10/01/2014 13:31 62.2	16/01/2014 08:01 61.5	21/01/2014 14:31 63.2	27/01/2014 09:01 62.7	01/01/2014 19:56 61.6
06/01/2014 07:31 61.6	10/01/2014 14:01 58.0	16/01/2014 08:31 61.8	21/01/2014 15:01 52.0	27/01/2014 09:31 63.0	01/01/2014 20:01 61.0
06/01/2014 08:01 62.5	10/01/2014 14:31 67.2	16/01/2014 09:01 62.5	21/01/2014 15:31 61.7	27/01/2014 10:01 62.9	01/01/2014 20:06 61.6
06/01/2014 08:31 62.7	10/01/2014 15:01 55.2	16/01/2014 09:31 62.0	21/01/2014 16:01 49.3	27/01/2014 10:31 62.1	01/01/2014 20:11 61.7
06/01/2014 09:01 62.8	10/01/2014 15:31 61.7	16/01/2014 10:01 63.1	21/01/2014 16:31 61.3	27/01/2014 11:01 62.1	01/01/2014 20:16 61.9
06/01/2014 09:31 62.6	10/01/2014 16:01 63.5	16/01/2014 10:31 62.3	21/01/2014 17:01 61.7	27/01/2014 11:31 61.5	01/01/2014 20:21 59.2
06/01/2014 10:01 63.0	10/01/2014 16:31 63.3	16/01/2014 11:01 62.3	21/01/2014 17:31 64.2	27/01/2014 12:01 61.6	01/01/2014 20:26 59.7
06/01/2014 10:31 62.7	10/01/2014 17:01 63.2	16/01/2014 11:31 61.8	21/01/2014 18:01 60.5	27/01/2014 12:31 61.2	01/01/2014 20:31 62.2
06/01/2014 11:01 62.3	10/01/2014 17:31 59.3	16/01/2014 12:01 61.4	21/01/2014 18:31 60.3	27/01/2014 13:01 61.5	01/01/2014 20:36 61.1
06/01/2014 11:31 61.1	10/01/2014 18:01 61.7	16/01/2014 12:31 61.4	22/01/2014 07:01 58.3	27/01/2014 13:31 61.7	01/01/2014 20:41 63.2
06/01/2014 11:31 61:1	10/01/2014 18:31 61.8	16/01/2014 13:01 60.8	22/01/2014 07:01 36:3	27/01/2014 13:31 61:7	01/01/2014 20:46 63.2

Continuous Noise Monitoring I					
01/01/2014 20:51 57.9	03/01/2014 21:56 57.7	05/01/2014 11:01 60.2	05/01/2014 20:06 59.8	07/01/2014 21:11 57.6	09/01/2014 22:16 58.5
01/01/2014 20:56 58.0	03/01/2014 22:01 58.4	05/01/2014 11:06 61.6	05/01/2014 20:11 60.2	07/01/2014 21:16 58.1	09/01/2014 22:21 58.5
01/01/2014 21:01 58.9	03/01/2014 22:06 58.4	05/01/2014 11:11 62.6	05/01/2014 20:16 60.3	07/01/2014 21:21 58.3	09/01/2014 22:26 58.9
01/01/2014 21:06 58.6	03/01/2014 22:11 58.5	05/01/2014 11:16 63.4	05/01/2014 20:21 59.2	07/01/2014 21:26 57.8	09/01/2014 22:31 59.7
01/01/2014 21:11 58.3	03/01/2014 22:16 58.6	05/01/2014 11:21 63.0	05/01/2014 20:26 59.5	07/01/2014 21:31 59.8	09/01/2014 22:36 58.8
01/01/2014 21:16 58.1	03/01/2014 22:21 59.3	05/01/2014 11:26 59.5	05/01/2014 20:31 60.5	07/01/2014 21:36 58.0	09/01/2014 22:41 59.1
01/01/2014 21:21 59.0	03/01/2014 22:26 57.9	05/01/2014 11:31 59.7	05/01/2014 20:36 60.7	07/01/2014 21:41 58.4	09/01/2014 22:46 59.4
01/01/2014 21:26 59.5	03/01/2014 22:31 60.3	05/01/2014 11:36 60.8	05/01/2014 20:41 60.4	07/01/2014 21:46 57.6	09/01/2014 22:51 58.1
01/01/2014 21:31 60.6	03/01/2014 22:36 58.4	05/01/2014 11:41 59.9	05/01/2014 20:46 59.1	07/01/2014 21:51 58.0	09/01/2014 22:56 58.0
01/01/2014 21:36 57.8	03/01/2014 22:41 58.4	05/01/2014 11:46 59.9	05/01/2014 20:51 58.6	07/01/2014 21:56 57.6	10/01/2014 19:01 61.2
01/01/2014 21:41 58.7	03/01/2014 22:46 57.4	05/01/2014 11:51 59.2	05/01/2014 20:56 59.1	07/01/2014 22:01 57.6	10/01/2014 19:06 60.9
01/01/2014 21:46 61.3	03/01/2014 22:51 58.7	05/01/2014 11:56 59.6	05/01/2014 21:01 59.7	07/01/2014 22:06 58.2	10/01/2014 19:11 60.6
01/01/2014 21:51 59.1	03/01/2014 22:56 60.2	05/01/2014 12:01 59.4	05/01/2014 21:06 61.0	07/01/2014 22:11 58.9	10/01/2014 19:16 62.3
01/01/2014 21:56 59.1 01/01/2014 22:01 59.7	04/01/2014 19:01 59.8 04/01/2014 19:06 60.6	05/01/2014 12:06 60.2 05/01/2014 12:11 60.5	05/01/2014 21:11 59.2	07/01/2014 22:16 57.9	10/01/2014 19:21 61.2 10/01/2014 19:26 62.9
01/01/2014 22:06 59.3	04/01/2014 19:11 59.5	05/01/2014 12:16 60.3	05/01/2014 21:16 58.9 05/01/2014 21:21 58.7	07/01/2014 22:21 58.4 07/01/2014 22:26 57.2	10/01/2014 19:31 61.4
01/01/2014 22:11 57.6	04/01/2014 19:16 59.8	05/01/2014 12:21 61.1	05/01/2014 21:26 58.6	07/01/2014 22:31 58.5	10/01/2014 19:36 62.2
01/01/2014 22:16 58.0	04/01/2014 19:21 59.2	05/01/2014 12:26 60.2	05/01/2014 21:31 58.3	07/01/2014 22:36 57.5	10/01/2014 19:41 61.0
01/01/2014 22:21 57.9	04/01/2014 19:26 60.4	05/01/2014 12:31 59.9	05/01/2014 21:36 59.6	07/01/2014 22:41 61.2	10/01/2014 19:46 61.6
01/01/2014 22:26 58.0	04/01/2014 19:31 59.6	05/01/2014 12:36 60.1	05/01/2014 21:41 62.9	07/01/2014 22:46 57.4	10/01/2014 19:51 61.3
01/01/2014 22:31 58.7	04/01/2014 19:36 60.5	05/01/2014 12:41 61.2	05/01/2014 21:46 59.0	07/01/2014 22:51 57.4	10/01/2014 19:56 60.7
01/01/2014 22:36 58.1	04/01/2014 19:41 60.5	05/01/2014 12:46 60.9	05/01/2014 21:51 58.5	07/01/2014 22:56 57.8	10/01/2014 20:01 60.1
01/01/2014 22:41 58.3	04/01/2014 19:46 60.9	05/01/2014 12:51 61.2	05/01/2014 21:56 59.2	08/01/2014 19:01 60.8	10/01/2014 20:06 60.1
01/01/2014 22:46 58.1	04/01/2014 19:51 61.2	05/01/2014 12:56 59.7	05/01/2014 22:01 58.6	08/01/2014 19:06 61.0	10/01/2014 20:11 60.2
01/01/2014 22:51 59.9	04/01/2014 19:56 60.5	05/01/2014 13:01 62.0	05/01/2014 22:06 58.9	08/01/2014 19:11 59.9	10/01/2014 20:16 60.1
01/01/2014 22:56 57.9	04/01/2014 20:01 59.5	05/01/2014 13:06 60.6	05/01/2014 22:11 57.7	08/01/2014 19:16 60.8	10/01/2014 20:21 62.0
02/01/2014 19:01 62.7	04/01/2014 20:06 60.7	05/01/2014 13:11 60.0	05/01/2014 22:16 58.9	08/01/2014 19:21 61.1	10/01/2014 20:26 60.4
02/01/2014 19:06 61.4	04/01/2014 20:11 60.1	05/01/2014 13:16 60.6	05/01/2014 22:21 58.1	08/01/2014 19:26 60.5	10/01/2014 20:31 60.5
02/01/2014 19:11 61.3	04/01/2014 20:16 59.8	05/01/2014 13:21 60.7	05/01/2014 22:26 58.5	08/01/2014 19:31 60.0	10/01/2014 20:36 60.7
02/01/2014 19:16 61.3	04/01/2014 20:21 59.9	05/01/2014 13:26 60.8	05/01/2014 22:31 57.9	08/01/2014 19:36 60.7	10/01/2014 20:41 59.1
02/01/2014 19:21 60.9	04/01/2014 20:26 60.6	05/01/2014 13:31 60.6	05/01/2014 22:36 57.3	08/01/2014 19:41 60.4	10/01/2014 20:46 59.2
02/01/2014 19:26 60.9	04/01/2014 20:31 58.5	05/01/2014 13:36 60.2	05/01/2014 22:41 57.4	08/01/2014 19:46 59.2	10/01/2014 20:51 58.9
02/01/2014 19:31 63.1	04/01/2014 20:36 58.9	05/01/2014 13:41 61.6	05/01/2014 22:46 57.0	08/01/2014 19:51 60.1	10/01/2014 20:56 58.6
02/01/2014 19:36 60.8	04/01/2014 20:41 63.1	05/01/2014 13:46 60.3	05/01/2014 22:51 57.4	08/01/2014 19:56 59.3	10/01/2014 21:01 60.0
02/01/2014 19:41 61.8	04/01/2014 20:46 58.4	05/01/2014 13:51 62.7	05/01/2014 22:56 57.1	08/01/2014 20:01 60.0	10/01/2014 21:06 59.4
02/01/2014 19:46 62.0	04/01/2014 20:51 58.2	05/01/2014 13:56 60.8	06/01/2014 19:01 61.7	08/01/2014 20:06 59.3	10/01/2014 21:11 60.1
02/01/2014 19:51 61.0	04/01/2014 20:56 59.0	05/01/2014 14:01 60.2	06/01/2014 19:06 61.5	08/01/2014 20:11 59.8	10/01/2014 21:16 60.9
02/01/2014 19:56 60.3	04/01/2014 21:01 59.7 04/01/2014 21:06 59.5	05/01/2014 14:06 61.7 05/01/2014 14:11 60.7	06/01/2014 19:11 60.6	08/01/2014 20:16 59.3	10/01/2014 21:21 59.4
02/01/2014 20:01 60.8 02/01/2014 20:06 59.8	04/01/2014 21:10 59.5	05/01/2014 14:11 60.7	06/01/2014 19:16 62.0 06/01/2014 19:21 61.7	08/01/2014 20:21 60.3 08/01/2014 20:26 60.9	10/01/2014 21:26 58.8 10/01/2014 21:31 59.2
02/01/2014 20:11 60.7	04/01/2014 21:16 60.3	05/01/2014 14:21 61.8	06/01/2014 19:26 61.0	08/01/2014 20:31 59.5	10/01/2014 21:36 61.0
02/01/2014 20:16 60.1	04/01/2014 21:21 60.9	05/01/2014 14:26 61.5	06/01/2014 19:31 61.3	08/01/2014 20:36 59.6	10/01/2014 21:41 58.6
02/01/2014 20:21 60.1	04/01/2014 21:26 62.3	05/01/2014 14:31 61.7	06/01/2014 19:36 61.1	08/01/2014 20:41 59.4	10/01/2014 21:46 59.4
02/01/2014 20:26 60.2	04/01/2014 21:31 58.4	05/01/2014 14:36 58.1	06/01/2014 19:41 62.6	08/01/2014 20:46 58.8	10/01/2014 21:51 59.1
02/01/2014 20:31 59.8	04/01/2014 21:36 59.8	05/01/2014 14:41 61.2	06/01/2014 19:46 61.6	08/01/2014 20:51 59.9	10/01/2014 21:56 62.4
02/01/2014 20:36 60.2	04/01/2014 21:41 62.3	05/01/2014 14:46 61.2	06/01/2014 19:51 62.2	08/01/2014 20:56 58.4	10/01/2014 22:01 60.1
02/01/2014 20:41 59.0	04/01/2014 21:46 59.5	05/01/2014 14:51 63.1	06/01/2014 19:56 61.5	08/01/2014 21:01 58.7	10/01/2014 22:06 59.2
02/01/2014 20:46 58.9	04/01/2014 21:51 57.1	05/01/2014 14:56 62.8	06/01/2014 20:01 60.6	08/01/2014 21:06 57.8	10/01/2014 22:11 59.2
02/01/2014 20:51 60.4	04/01/2014 21:56 57.5	05/01/2014 15:01 61.6	06/01/2014 20:06 61.8	08/01/2014 21:11 58.6	10/01/2014 22:16 59.5
02/01/2014 20:56 59.5	04/01/2014 22:01 60.3	05/01/2014 15:06 62.4	06/01/2014 20:11 60.1	08/01/2014 21:16 60.2	10/01/2014 22:21 58.8
02/01/2014 21:01 61.2	04/01/2014 22:06 59.4	05/01/2014 15:11 61.4	06/01/2014 20:16 60.0	08/01/2014 21:21 60.0	10/01/2014 22:26 59.5
02/01/2014 21:06 61.4	04/01/2014 22:11 59.0	05/01/2014 15:16 61.7	06/01/2014 20:21 60.1	08/01/2014 21:26 59.3	10/01/2014 22:31 59.7
02/01/2014 21:11 58.8	04/01/2014 22:16 60.9	05/01/2014 15:21 60.7	06/01/2014 20:26 59.5	08/01/2014 21:31 59.1	10/01/2014 22:36 59.5
02/01/2014 21:16 59.8	04/01/2014 22:21 58.3	05/01/2014 15:26 61.1	06/01/2014 20:31 60.2	08/01/2014 21:36 58.3 08/01/2014 21:41 60.8	10/01/2014 22:41 59.2
02/01/2014 21:21 58.5	04/01/2014 22:26 58.4	05/01/2014 15:31 62.2	06/01/2014 20:36 60.1	08/01/2014 21:46 58.7	10/01/2014 22:46 59.5
02/01/2014 21:26 59.3	04/01/2014 22:31 59.0	05/01/2014 15:36 61.7	06/01/2014 20:41 60.5		10/01/2014 22:51 58.9
02/01/2014 21:31 60.6	04/01/2014 22:36 58.3	05/01/2014 15:41 61.5	06/01/2014 20:46 58.6	08/01/2014 21:51 59.4	10/01/2014 22:56 58.5
02/01/2014 21:36 58.6	04/01/2014 22:41 61.2	05/01/2014 15:46 63.1	06/01/2014 20:51 58.5	08/01/2014 21:56 57.7	11/01/2014 19:01 59.6
02/01/2014 21:41 58.5	04/01/2014 22:46 58.6	05/01/2014 15:51 52.9	06/01/2014 20:56 59.9	08/01/2014 22:01 59.6	11/01/2014 19:06 59.8
02/01/2014 21:46 59.2	04/01/2014 22:51 57.9	05/01/2014 15:56 62.5	06/01/2014 21:01 58.8	08/01/2014 22:06 58.9	11/01/2014 19:11 59.5
02/01/2014 21:51 58.9	04/01/2014 22:56 58.0	05/01/2014 16:01 47.9	06/01/2014 21:06 59.2	08/01/2014 22:11 57.2	11/01/2014 19:16 59.7
02/01/2014 21:56 59.0	05/01/2014 07:01 56.6	05/01/2014 16:06 52.1	06/01/2014 21:11 58.2	08/01/2014 22:16 58.8	11/01/2014 19:21 59.7
02/01/2014 22:01 58.8	05/01/2014 07:06 56.7	05/01/2014 16:11 54.5	06/01/2014 21:16 58.3	08/01/2014 22:21 59.0	11/01/2014 19:26 59.6
02/01/2014 22:06 57.7	05/01/2014 07:11 55.9	05/01/2014 16:16 62.6	06/01/2014 21:21 60.4	08/01/2014 22:26 58.2	11/01/2014 19:31 61.7
02/01/2014 22:11 57.3	05/01/2014 07:16 57.0	05/01/2014 16:21 54.0	06/01/2014 21:26 59.8	08/01/2014 22:31 58.2	11/01/2014 19:36 59.3
02/01/2014 22:16 57.6	05/01/2014 07:21 56.7	05/01/2014 16:26 62.6	06/01/2014 21:31 58.7	08/01/2014 22:36 58.4	11/01/2014 19:41 60.9
02/01/2014 22:21 57.8	05/01/2014 07:26 57.4	05/01/2014 16:31 63.1	06/01/2014 21:36 58.7	08/01/2014 22:41 60.1	11/01/2014 19:46 60.8
02/01/2014 22:26 57.7	05/01/2014 07:31 58.1	05/01/2014 16:36 63.4	06/01/2014 21:41 58.8	08/01/2014 22:46 62.3	11/01/2014 19:51 60.0
02/01/2014 22:31 58.6	05/01/2014 07:36 56.9	05/01/2014 16:41 59.9	06/01/2014 21:46 59.2	08/01/2014 22:51 57.4	11/01/2014 19:56 59.3
02/01/2014 22:36 58.3	05/01/2014 07:41 58.0	05/01/2014 16:46 63.6	06/01/2014 21:51 58.2	08/01/2014 22:56 57.2	11/01/2014 20:01 61.1
02/01/2014 22:41 57.2	05/01/2014 07:46 58.5	05/01/2014 16:51 62.8	06/01/2014 21:56 57.9	09/01/2014 19:01 60.9	11/01/2014 20:06 58.6
02/01/2014 22:46 59.5	05/01/2014 07:51 58.3	05/01/2014 16:56 63.1	06/01/2014 22:01 59.1	09/01/2014 19:06 60.8	11/01/2014 20:11 59.9
02/01/2014 22:51 56.8	05/01/2014 07:56 57.9	05/01/2014 17:01 62.4	06/01/2014 22:06 61.5	09/01/2014 19:11 61.4	11/01/2014 20:16 61.1
02/01/2014 22:56 56.8	05/01/2014 08:01 58.9	05/01/2014 17:06 61.2	06/01/2014 22:11 57.7	09/01/2014 19:16 61.1	11/01/2014 20:21 63.0
03/01/2014 19:01 60.8	05/01/2014 08:06 58.1	05/01/2014 17:11 63.7	06/01/2014 22:16 57.7	09/01/2014 19:21 61.1	11/01/2014 20:26 63.5
03/01/2014 19:06 61.4	05/01/2014 08:11 58.9	05/01/2014 17:16 63.1	06/01/2014 22:21 57.8	09/01/2014 19:26 61.4	11/01/2014 20:31 61.9
03/01/2014 19:11 60.8	05/01/2014 08:16 57.9	05/01/2014 17:21 63.3	06/01/2014 22:26 58.1	09/01/2014 19:31 61.6	11/01/2014 20:36 60.0
03/01/2014 19:16 60.1	05/01/2014 08:21 58.3	05/01/2014 17:26 51.3	06/01/2014 22:31 58.3	09/01/2014 19:36 59.8	11/01/2014 20:41 61.7
03/01/2014 19:21 60.8	05/01/2014 08:26 57.1	05/01/2014 17:31 63.2	06/01/2014 22:36 57.9	09/01/2014 19:41 61.3	11/01/2014 20:46 61.3
03/01/2014 19:26 60.2	05/01/2014 08:31 57.5	05/01/2014 17:36 62.9	06/01/2014 22:41 57.2	09/01/2014 19:46 62.7	11/01/2014 20:51 61.2
03/01/2014 19:31 60.5	05/01/2014 08:36 57.5	05/01/2014 17:41 62.6	06/01/2014 22:46 57.0	09/01/2014 19:51 62.2	11/01/2014 20:56 60.2
03/01/2014 19:36 61.2	05/01/2014 08:41 57.7	05/01/2014 17:46 62.4	06/01/2014 22:51 59.8	09/01/2014 19:56 60.9	11/01/2014 21:01 58.8
03/01/2014 19:41 60.7	05/01/2014 08:46 58.5	05/01/2014 17:51 62.3	06/01/2014 22:56 60.4	09/01/2014 20:01 61.1	11/01/2014 21:06 59.2
03/01/2014 19:46 61.5	05/01/2014 08:51 57.0	05/01/2014 17:56 62.3	07/01/2014 19:01 60.8	09/01/2014 20:06 61.0	11/01/2014 21:11 58.9
03/01/2014 19:51 60.7	05/01/2014 08:56 59.3	05/01/2014 18:01 62.8	07/01/2014 19:06 62.4	09/01/2014 20:11 61.2	11/01/2014 21:16 58.9
03/01/2014 19:56 60.6	05/01/2014 09:01 58.9	05/01/2014 18:06 62.6	07/01/2014 19:11 61.2	09/01/2014 20:16 60.6	11/01/2014 21:21 60.6
03/01/2014 20:01 60.2	05/01/2014 09:06 58.9	05/01/2014 18:11 62.5	07/01/2014 19:16 61.9	09/01/2014 20:21 61.2	11/01/2014 21:26 60.9
03/01/2014 20:06 60.4	05/01/2014 09:11 58.4	05/01/2014 18:16 62.8	07/01/2014 19:21 60.7	09/01/2014 20:26 60.9	11/01/2014 21:31 42.0
03/01/2014 20:11 60.7	05/01/2014 09:16 59.4	05/01/2014 18:21 62.1	07/01/2014 19:26 61.5	09/01/2014 20:31 59.4	11/01/2014 21:36 62.6
03/01/2014 20:16 61.1	05/01/2014 09:21 57.7	05/01/2014 18:26 62.2	07/01/2014 19:31 61.0	09/01/2014 20:36 60.2	11/01/2014 21:41 62.0
03/01/2014 20:21 60.5	05/01/2014 09:26 58.9	05/01/2014 18:31 61.5	07/01/2014 19:36 60.2	09/01/2014 20:41 59.4	11/01/2014 21:46 60.8
03/01/2014 20:26 61.5	05/01/2014 09:31 58.8	05/01/2014 18:36 62.1	07/01/2014 19:41 61.1	09/01/2014 20:46 59.7	11/01/2014 21:51 59.8
03/01/2014 20:31 59.3	05/01/2014 09:36 58.7	05/01/2014 18:41 62.0	07/01/2014 19:46 60.7	09/01/2014 20:51 59.4	11/01/2014 21:56 60.2
03/01/2014 20:36 59.3	05/01/2014 09:41 61.3	05/01/2014 18:46 62.0	07/01/2014 19:51 60.0	09/01/2014 20:56 58.8	11/01/2014 22:01 61.2
03/01/2014 20:41 59.6	05/01/2014 09:46 59.3	05/01/2014 18:51 61.8	07/01/2014 19:56 59.7	09/01/2014 21:01 58.7	11/01/2014 22:06 61.3
03/01/2014 20:46 59.2	05/01/2014 09:51 60.2	05/01/2014 18:56 61.3	07/01/2014 20:01 60.2	09/01/2014 21:06 59.2	11/01/2014 22:11 60.0
03/01/2014 20:51 59.1	05/01/2014 09:56 58.6	05/01/2014 19:01 60.9	07/01/2014 20:06 59.2	09/01/2014 21:11 58.2	11/01/2014 22:16 60.6
03/01/2014 20:56 59.4	05/01/2014 10:01 59.0	05/01/2014 19:06 61.1	07/01/2014 20:11 59.2	09/01/2014 21:16 61.5	11/01/2014 22:21 61.3
03/01/2014 21:01 61.0	05/01/2014 10:06 59.8	05/01/2014 19:11 61.0	07/01/2014 20:16 59.2	09/01/2014 21:21 59.2	11/01/2014 22:26 60.2
03/01/2014 21:06 58.2	05/01/2014 10:11 59.4	05/01/2014 19:16 61.0	07/01/2014 20:21 59.4	09/01/2014 21:26 60.3	11/01/2014 22:31 61.0
03/01/2014 21:11 58.9	05/01/2014 10:16 59.6	05/01/2014 19:21 61.5	07/01/2014 20:26 60.0	09/01/2014 21:31 58.7	11/01/2014 22:36 60.5
03/01/2014 21:16 58.9	05/01/2014 10:21 59.7	05/01/2014 19:26 61.0	07/01/2014 20:31 59.8	09/01/2014 21:36 58.3	11/01/2014 22:41 60.3
03/01/2014 21:21 59.7	05/01/2014 10:26 61.9	05/01/2014 19:31 61.5	07/01/2014 20:36 59.2	09/01/2014 21:41 58.8	11/01/2014 22:46 60.4
03/01/2014 21:26 59.2	05/01/2014 10:31 60.7	05/01/2014 19:36 60.9	07/01/2014 20:41 61.8	09/01/2014 21:46 59.0	11/01/2014 22:51 59.7
03/01/2014 21:31 58.1	05/01/2014 10:36 60.7	05/01/2014 19:41 61.3	07/01/2014 20:46 59.3	09/01/2014 21:51 59.4	11/01/2014 22:56 59.7
03/01/2014 21:36 58.8	05/01/2014 10:41 60.3	05/01/2014 19:46 61.5	07/01/2014 20:51 60.4	09/01/2014 21:56 60.8	12/01/2014 07:01 60.4
03/01/2014 21:41 59.2	05/01/2014 10:46 59.1	05/01/2014 19:51 60.6	07/01/2014 20:56 58.4	09/01/2014 22:01 58.4	12/01/2014 07:06 59.8
03/01/2014 21:46 59.1	05/01/2014 10:51 61.3	05/01/2014 19:56 60.4	07/01/2014 21:01 59.5	09/01/2014 22:06 59.3	12/01/2014 07:11 60.5
03/01/2014 21:51 57.9	05/01/2014 10:56 59.8	05/01/2014 20:01 59.8	07/01/2014 21:06 57.6	09/01/2014 22:11 58.2	12/01/2014 07:16 59.1

Continuous Noise Monitoring I		1	1	1	
12/01/2014 07:21 61.7	12/01/2014 16:26 61.6	13/01/2014 21:31 61.4	15/01/2014 22:36 59.8	18/01/2014 19:41 62.5	19/01/2014 12:46 62.0
12/01/2014 07:26 59.7	12/01/2014 16:31 62.3	13/01/2014 21:36 59.5	15/01/2014 22:41 58.6	18/01/2014 19:46 60.3	19/01/2014 12:51 59.9
12/01/2014 07:31 62.7	12/01/2014 16:36 62.5	13/01/2014 21:41 61.2 13/01/2014 21:46 58.1	15/01/2014 22:46 58.6 15/01/2014 22:51 59.8	18/01/2014 19:51 60.0	19/01/2014 12:56 62.8
12/01/2014 07:36 61.0 12/01/2014 07:41 60.2	12/01/2014 16:41 62.5 12/01/2014 16:46 61.9	13/01/2014 21:46 58.1	15/01/2014 22:56 58.5	18/01/2014 19:56 59.0 18/01/2014 20:01 59.1	19/01/2014 13:01 60.9 19/01/2014 13:06 60.5
12/01/2014 07:46 60.6	12/01/2014 16:51 53.9	13/01/2014 21:56 58.0	16/01/2014 19:01 61.3	18/01/2014 20:06 60.3	19/01/2014 13:11 60.6
12/01/2014 07:51 60.4	12/01/2014 16:56 62.2	13/01/2014 22:01 59.8	16/01/2014 19:06 61.1	18/01/2014 20:11 60.1	19/01/2014 13:16 60.3
12/01/2014 07:56 59.1	12/01/2014 17:01 63.1	13/01/2014 22:06 58.4	16/01/2014 19:11 60.6	18/01/2014 20:16 58.9	19/01/2014 13:21 60.3
12/01/2014 08:01 60.7	12/01/2014 17:06 62.6	13/01/2014 22:11 57.8	16/01/2014 19:16 61.5	18/01/2014 20:21 59.4	19/01/2014 13:26 63.2
12/01/2014 08:06 60.4	12/01/2014 17:11 61.8	13/01/2014 22:16 58.3	16/01/2014 19:21 60.8	18/01/2014 20:26 59.0	19/01/2014 13:31 61.5
12/01/2014 08:11 61.4	12/01/2014 17:16 62.3	13/01/2014 22:21 58.5 13/01/2014 22:26 60.4	16/01/2014 19:26 61.1	18/01/2014 20:31 60.8	19/01/2014 13:36 59.9
12/01/2014 08:16 62.7	12/01/2014 17:21 61.3	13/01/2014 22:31 57.0	16/01/2014 19:31 62.0	18/01/2014 20:36 59.4	19/01/2014 13:41 60.7
12/01/2014 08:21 62.2	12/01/2014 17:26 61.6		16/01/2014 19:36 62.6	18/01/2014 20:41 58.8	19/01/2014 13:46 61.1
12/01/2014 08:26 63.2	12/01/2014 17:31 60.9	13/01/2014 22:36 59.3	16/01/2014 19:41 60.4	18/01/2014 20:46 57.7	19/01/2014 13:51 61.2
12/01/2014 08:31 62.5	12/01/2014 17:36 63.4	13/01/2014 22:41 58.5	16/01/2014 19:46 61.4	18/01/2014 20:51 58.3	19/01/2014 13:56 62.5
12/01/2014 08:36 62.1	12/01/2014 17:41 53.8	13/01/2014 22:46 59.6	16/01/2014 19:51 60.4	18/01/2014 20:56 58.5	19/01/2014 14:01 62.2
12/01/2014 08:41 60.6	12/01/2014 17:46 62.2	13/01/2014 22:51 58.3	16/01/2014 19:56 60.6	18/01/2014 21:01 58.5	19/01/2014 14:06 61.7
12/01/2014 08:46 61.1	12/01/2014 17:51 63.1	13/01/2014 22:56 57.9	16/01/2014 20:01 59.5	18/01/2014 21:06 58.2	19/01/2014 14:11 61.4
12/01/2014 08:51 61.9	12/01/2014 17:56 54.2	14/01/2014 19:01 61.0	16/01/2014 20:06 59.9	18/01/2014 21:11 58.2	19/01/2014 14:16 62.5
12/01/2014 08:56 61.2	12/01/2014 18:01 63.1	14/01/2014 19:06 61.2	16/01/2014 20:11 59.6	18/01/2014 21:16 58.7	19/01/2014 14:21 62.8
12/01/2014 09:01 60.7	12/01/2014 18:06 63.5	14/01/2014 19:11 61.7	16/01/2014 20:16 60.7	18/01/2014 21:21 58.5	19/01/2014 14:26 62.2
12/01/2014 09:06 60.3	12/01/2014 18:11 48.9	14/01/2014 19:16 59.8	16/01/2014 20:21 60.4	18/01/2014 21:26 57.8	19/01/2014 14:31 63.4
12/01/2014 09:11 61.2	12/01/2014 18:16 51.0	14/01/2014 19:21 61.1	16/01/2014 20:26 59.7	18/01/2014 21:31 58.4	19/01/2014 14:36 63.0
12/01/2014 09:16 61.4	12/01/2014 18:21 55.1	14/01/2014 19:26 60.2	16/01/2014 20:31 61.6	18/01/2014 21:36 59.0	19/01/2014 14:41 62.9
12/01/2014 09:21 62.3	12/01/2014 18:26 54.1	14/01/2014 19:31 61.2	16/01/2014 20:36 60.0	18/01/2014 21:41 58.6	19/01/2014 14:46 62.8
12/01/2014 09:26 61.7	12/01/2014 18:31 63.1	14/01/2014 19:36 61.0	16/01/2014 20:41 59.7	18/01/2014 21:46 58.7	19/01/2014 14:51 47.5
12/01/2014 09:31 60.7	12/01/2014 18:36 63.5	14/01/2014 19:41 61.7	16/01/2014 20:46 59.6	18/01/2014 21:51 59.1	19/01/2014 14:56 61.7
12/01/2014 09:36 57.3	12/01/2014 18:41 62.3	14/01/2014 19:46 61.0	16/01/2014 20:51 60.6	18/01/2014 21:56 59.3	19/01/2014 15:01 62.1
12/01/2014 09:41 61.1	12/01/2014 18:46 57.4	14/01/2014 19:51 60.8	16/01/2014 20:56 59.2	18/01/2014 22:01 62.6	19/01/2014 15:06 62.3
12/01/2014 09:46 60.8	12/01/2014 18:51 58.1	14/01/2014 19:56 60.8	16/01/2014 21:01 63.6	18/01/2014 22:06 59.9	19/01/2014 15:11 62.0
12/01/2014 09:51 48.0	12/01/2014 18:56 43.3	14/01/2014 20:01 63.0	16/01/2014 21:06 58.7	18/01/2014 22:11 60.0	19/01/2014 15:16 62.1
12/01/2014 09:56 61.4	12/01/2014 19:01 61.8	14/01/2014 20:06 60.1	16/01/2014 21:11 59.5	18/01/2014 22:16 59.8	19/01/2014 15:21 61.4
12/01/2014 10:01 60.4	12/01/2014 19:06 61.8	14/01/2014 20:11 59.6	16/01/2014 21:16 58.6	18/01/2014 22:21 58.5	19/01/2014 15:26 61.5
12/01/2014 10:06 61.0	12/01/2014 19:11 62.1	14/01/2014 20:16 58.8	16/01/2014 21:21 61.5	18/01/2014 22:26 58.9	19/01/2014 15:31 61.7
12/01/2014 10:11 62.7	12/01/2014 19:16 62.4	14/01/2014 20:21 60.7	16/01/2014 21:26 59.0	18/01/2014 22:31 58.9	19/01/2014 15:36 61.4
12/01/2014 10:16 61.3	12/01/2014 19:21 61.6	14/01/2014 20:26 59.5	16/01/2014 21:31 59.3	18/01/2014 22:36 58.7	19/01/2014 15:41 61.6
12/01/2014 10:21 61.4	12/01/2014 19:26 62.1	14/01/2014 20:31 59.4	16/01/2014 21:36 59.4	18/01/2014 22:41 58.9	19/01/2014 15:46 62.7
12/01/2014 10:26 60.9	12/01/2014 19:31 61.3	14/01/2014 20:36 60.0	16/01/2014 21:41 59.7	18/01/2014 22:46 58.4	19/01/2014 15:51 62.1
12/01/2014 10:31 61.6	12/01/2014 19:36 60.7	14/01/2014 20:41 59.8	16/01/2014 21:46 60.2	18/01/2014 22:51 58.6	19/01/2014 15:56 61.8
12/01/2014 10:36 62.2	12/01/2014 19:41 61.4	14/01/2014 20:46 59.3	16/01/2014 21:51 59.4	18/01/2014 22:56 58.9	19/01/2014 16:01 61.5
12/01/2014 10:41 61.8	12/01/2014 19:46 63.1	14/01/2014 20:51 57.8	16/01/2014 21:56 58.4	19/01/2014 07:01 56.5	19/01/2014 16:06 61.9
12/01/2014 10:46 60.7	12/01/2014 19:51 61.4	14/01/2014 20:56 59.0	16/01/2014 22:01 60.0	19/01/2014 07:06 56.4	19/01/2014 16:11 62.6
12/01/2014 10:51 61.2	12/01/2014 19:56 62.1	14/01/2014 21:01 58.0	16/01/2014 22:06 60.3	19/01/2014 07:11 56.5	19/01/2014 16:16 62.3
12/01/2014 10:56 61.4	12/01/2014 20:01 60.9	14/01/2014 21:06 57.8	16/01/2014 22:11 59.1	19/01/2014 07:16 59.1	19/01/2014 16:21 63.0
12/01/2014 11:01 60.7	12/01/2014 20:06 60.8	14/01/2014 21:11 61.4	16/01/2014 22:16 58.6	19/01/2014 07:21 56.6	19/01/2014 16:26 52.9
12/01/2014 11:06 60.9	12/01/2014 20:11 61.4	14/01/2014 21:16 58.6	16/01/2014 22:21 58.4	19/01/2014 07:26 57.6	19/01/2014 16:31 62.5
12/01/2014 11:11 60.4	12/01/2014 20:16 61.1	14/01/2014 21:21 59.8	16/01/2014 22:26 58.7	19/01/2014 07:31 60.9	19/01/2014 16:36 62.0
12/01/2014 11:16 62.0	12/01/2014 20:21 60.8	14/01/2014 21:26 60.7	16/01/2014 22:31 59.6	19/01/2014 07:36 57.6	19/01/2014 16:41 62.5
12/01/2014 11:21 61.8	12/01/2014 20:26 61.7	14/01/2014 21:31 57.9	16/01/2014 22:36 59.1	19/01/2014 07:41 57.1	19/01/2014 16:46 56.6
12/01/2014 11:26 63.2	12/01/2014 20:31 61.6	14/01/2014 21:36 59.0	16/01/2014 22:41 59.0	19/01/2014 07:46 57.7	19/01/2014 16:51 63.3
12/01/2014 11:31 62.9	12/01/2014 20:36 60.5	14/01/2014 21:41 62.8	16/01/2014 22:46 57.6	19/01/2014 07:51 57.0	19/01/2014 16:56 63.4
12/01/2014 11:36 62.4	12/01/2014 20:41 60.3	14/01/2014 21:46 58.9	16/01/2014 22:51 57.8	19/01/2014 07:56 56.8	19/01/2014 17:01 62.7
12/01/2014 11:41 62.5	12/01/2014 20:46 62.8	14/01/2014 21:51 58.0	16/01/2014 22:56 57.8	19/01/2014 08:01 57.4	19/01/2014 17:06 63.2
12/01/2014 11:46 63.6	12/01/2014 20:51 60.4	14/01/2014 21:56 59.5	17/01/2014 19:01 62.0	19/01/2014 08:06 57.3	19/01/2014 17:11 55.1
12/01/2014 11:51 65.6	12/01/2014 20:56 59.9	14/01/2014 22:01 60.4	17/01/2014 19:06 61.0	19/01/2014 08:11 57.7	19/01/2014 17:16 63.6
12/01/2014 11:56 62.2	12/01/2014 21:01 60.9	14/01/2014 22:06 58.5	17/01/2014 19:11 61.0	19/01/2014 08:16 57.7	19/01/2014 17:21 63.3
12/01/2014 12:01 62.8	12/01/2014 21:06 61.2	14/01/2014 22:11 58.8	17/01/2014 19:16 61.4	19/01/2014 08:21 58.5	19/01/2014 17:26 44.7
12/01/2014 12:06 55.3	12/01/2014 21:11 61.7	14/01/2014 22:16 58.5	17/01/2014 19:21 61.1	19/01/2014 08:26 59.0	19/01/2014 17:31 50.0
12/01/2014 12:11 63.3	12/01/2014 21:16 60.2	14/01/2014 22:21 58.8	17/01/2014 19:26 61.6	19/01/2014 08:31 60.7	19/01/2014 17:36 62.9
12/01/2014 12:16 61.6	12/01/2014 21:21 58.8	14/01/2014 22:26 58.3	17/01/2014 19:31 61.7	19/01/2014 08:36 59.0	19/01/2014 17:41 63.3
12/01/2014 12:21 60.6	12/01/2014 21:26 59.0	14/01/2014 22:31 58.4	17/01/2014 19:36 60.7	19/01/2014 08:41 57.5	19/01/2014 17:46 63.5
12/01/2014 12:26 60.9	12/01/2014 21:31 58.0	14/01/2014 22:36 56.9	17/01/2014 19:41 60.5	19/01/2014 08:46 58.4	19/01/2014 17:51 63.7
12/01/2014 12:31 60.8	12/01/2014 21:36 61.9	14/01/2014 22:41 57.5	17/01/2014 19:46 61.2	19/01/2014 08:51 60.2	19/01/2014 17:56 52.5
12/01/2014 12:36 60.5	12/01/2014 21:41 59.5	14/01/2014 22:46 59.6	17/01/2014 19:51 61.7	19/01/2014 08:56 60.2	19/01/2014 18:01 62.7
12/01/2014 12:41 60.5	12/01/2014 21:46 58.7	14/01/2014 22:51 57.9	17/01/2014 19:56 60.9	19/01/2014 09:01 59.1	19/01/2014 18:06 62.9
12/01/2014 12:46 60.9	12/01/2014 21:51 58.5	14/01/2014 22:56 57.5	17/01/2014 20:01 60.5	19/01/2014 09:06 58.1	19/01/2014 18:11 60.9
12/01/2014 12:51 62.1	12/01/2014 21:56 58.3	15/01/2014 19:01 61.0	17/01/2014 20:06 60.1	19/01/2014 09:11 59.2	19/01/2014 18:16 55.1
12/01/2014 12:56 62.4	12/01/2014 22:01 58.0	15/01/2014 19:06 61.3	17/01/2014 20:11 61.9	19/01/2014 09:16 60.3	19/01/2014 18:21 60.2
12/01/2014 13:01 62.4	12/01/2014 22:06 58.4	15/01/2014 19:11 60.2	17/01/2014 20:16 63.3	19/01/2014 09:21 62.4	19/01/2014 18:26 48.2
12/01/2014 13:06 60.3	12/01/2014 22:11 56.8	15/01/2014 19:16 60.6	17/01/2014 20:21 61.3	19/01/2014 09:26 62.7	19/01/2014 18:31 59.8
12/01/2014 13:11 60.1	12/01/2014 22:16 59.0	15/01/2014 19:21 60.4	17/01/2014 20:26 61.8	19/01/2014 09:31 61.4	19/01/2014 18:36 55.1
12/01/2014 13:16 60.6	12/01/2014 22:21 57.8	15/01/2014 19:26 61.0	17/01/2014 20:31 60.2	19/01/2014 09:36 59.1	19/01/2014 18:41 52.2
12/01/2014 13:21 60.2	12/01/2014 22:26 58.7	15/01/2014 19:31 60.7	17/01/2014 20:36 60.4	19/01/2014 09:41 60.1	19/01/2014 18:46 54.5
12/01/2014 13:26 61.2	12/01/2014 22:31 58.4	15/01/2014 19:36 61.6	17/01/2014 20:41 59.7	19/01/2014 09:46 59.7	19/01/2014 18:51 58.7
12/01/2014 13:31 60.9	12/01/2014 22:36 57.3	15/01/2014 19:41 60.9	17/01/2014 20:46 60.3	19/01/2014 09:51 61.3	19/01/2014 18:56 62.2
12/01/2014 13:36 60.9	12/01/2014 22:41 58.4	15/01/2014 19:46 60.8	17/01/2014 20:51 59.0	19/01/2014 09:56 63.0	19/01/2014 19:01 63.0
12/01/2014 13:41 62.2	12/01/2014 22:46 56.7	15/01/2014 19:51 60.6	17/01/2014 20:56 62.8	19/01/2014 10:01 57.6	19/01/2014 19:06 63.1
12/01/2014 13:46 60.4	12/01/2014 22:51 57.2	15/01/2014 19:56 61.0	17/01/2014 21:01 60.7	19/01/2014 10:06 59.9	19/01/2014 19:11 63.5
12/01/2014 13:51 60.4	12/01/2014 22:56 57.5	15/01/2014 20:01 60.5	17/01/2014 21:06 60.2	19/01/2014 10:11 58.1	19/01/2014 19:16 63.5
12/01/2014 13:56 62.4	13/01/2014 19:01 63.4	15/01/2014 20:06 59.3	17/01/2014 21:11 58.4	19/01/2014 10:16 51.3	19/01/2014 19:21 63.3
12/01/2014 14:01 61.8	13/01/2014 19:06 61.2	15/01/2014 20:11 58.8	17/01/2014 21:16 60.0	19/01/2014 10:21 61.7	19/01/2014 19:26 63.2
12/01/2014 14:06 60.3	13/01/2014 19:11 61.6	15/01/2014 20:16 59.6	17/01/2014 21:21 59.4	19/01/2014 10:26 61.5	19/01/2014 19:31 63.1
12/01/2014 14:11 62.3	13/01/2014 19:16 63.6	15/01/2014 20:21 61.0	17/01/2014 21:26 61.3	19/01/2014 10:31 61.8	19/01/2014 19:36 63.3
12/01/2014 14:16 61.6	13/01/2014 19:21 63.5	15/01/2014 20:26 59.6	17/01/2014 21:31 59.5	19/01/2014 10:36 57.6	19/01/2014 19:41 62.5
12/01/2014 14:21 62.5	13/01/2014 19:26 63.0	15/01/2014 20:31 59.3	17/01/2014 21:36 60.2	19/01/2014 10:41 61.8	19/01/2014 19:46 63.4
12/01/2014 14:26 62.4	13/01/2014 19:31 63.5	15/01/2014 20:36 59.3	17/01/2014 21:41 59.6	19/01/2014 10:46 61.4	19/01/2014 19:51 62.2
12/01/2014 14:31 61.2	13/01/2014 19:36 60.7	15/01/2014 20:41 59.5	17/01/2014 21:46 60.6	19/01/2014 10:51 60.6	19/01/2014 19:56 61.9
12/01/2014 14:36 59.9	13/01/2014 19:41 62.6	15/01/2014 20:46 58.9	17/01/2014 21:51 58.9	19/01/2014 10:56 60.5	19/01/2014 20:01 62.3
12/01/2014 14:41 61.6	13/01/2014 19:46 62.3	15/01/2014 20:51 60.0	17/01/2014 21:56 59.3	19/01/2014 11:01 61.4	19/01/2014 20:06 63.0
12/01/2014 14:46 60.1	13/01/2014 19:51 61.6	15/01/2014 20:56 61.4	17/01/2014 22:01 58.8	19/01/2014 11:06 61.7	19/01/2014 20:11 61.2
12/01/2014 14:51 60.7	13/01/2014 19:56 61.5	15/01/2014 21:01 59.8	17/01/2014 22:06 59.6	19/01/2014 11:11 57.4	19/01/2014 20:16 62.3
12/01/2014 14:56 60.7	13/01/2014 20:01 60.1	15/01/2014 21:06 58.5	17/01/2014 22:11 59.5	19/01/2014 11:16 61.9	19/01/2014 20:21 61.5
12/01/2014 15:01 60.5	13/01/2014 20:06 62.2	15/01/2014 21:11 58.9	17/01/2014 22:16 58.9	19/01/2014 11:21 61.2	19/01/2014 20:26 62.3
12/01/2014 15:06 61.1	13/01/2014 20:11 60.3	15/01/2014 21:16 59.5	17/01/2014 22:21 59.6	19/01/2014 11:26 60.4	19/01/2014 20:31 61.0
12/01/2014 15:11 59.6	13/01/2014 20:16 61.6	15/01/2014 21:21 60.4	17/01/2014 22:26 58.5	19/01/2014 11:31 60.8	19/01/2014 20:36 61.6
12/01/2014 15:16 60.8	13/01/2014 20:21 61.7	15/01/2014 21:26 60.0	17/01/2014 22:31 59.0	19/01/2014 11:36 61.6	19/01/2014 20:41 59.2
12/01/2014 15:21 62.2	13/01/2014 20:26 63.0	15/01/2014 21:31 59.1	17/01/2014 22:36 59.0	19/01/2014 11:41 61.2	19/01/2014 20:46 60.0
12/01/2014 15:26 54.8	13/01/2014 20:31 62.6	15/01/2014 21:36 57.8	17/01/2014 22:41 59.4	19/01/2014 11:46 61.4	19/01/2014 20:51 59.6
12/01/2014 15:31 59.8	13/01/2014 20:36 63.6	15/01/2014 21:41 58.0	17/01/2014 22:46 58.0	19/01/2014 11:51 61.4	19/01/2014 20:56 59.3
12/01/2014 15:36 57.7	13/01/2014 20:41 60.4	15/01/2014 21:46 58.1	17/01/2014 22:51 59.4	19/01/2014 11:56 61.6	19/01/2014 21:01 59.1
12/01/2014 15:41 55.8	13/01/2014 20:46 59.2	15/01/2014 21:51 58.7	17/01/2014 22:56 58.2	19/01/2014 12:01 62.1	19/01/2014 21:06 58.5
12/01/2014 15:46 55.1	13/01/2014 20:51 59.1	15/01/2014 21:56 57.9	18/01/2014 19:01 59.6	19/01/2014 12:06 60.7	19/01/2014 21:11 58.1
12/01/2014 15:51 54.9	13/01/2014 20:56 59.2	15/01/2014 22:01 58.7	18/01/2014 19:06 59.6	19/01/2014 12:11 61.6	19/01/2014 21:16 60.0
12/01/2014 15:56 62.1	13/01/2014 21:01 59.7	15/01/2014 22:06 58.4	18/01/2014 19:11 61.4 18/01/2014 19:16 60.4	19/01/2014 12:11 61.8 19/01/2014 12:21 62.1	19/01/2014 21:21 58.4
12/01/2014 16:01 61.4 12/01/2014 16:06 60.5	13/01/2014 21:06 59.2 13/01/2014 21:11 58.9	15/01/2014 22:11 59.7 15/01/2014 22:16 58.4	18/01/2014 19:21 60.3	19/01/2014 12:26 62.0	19/01/2014 21:26 59.3 19/01/2014 21:31 61.6
12/01/2014 16:11 61.6	13/01/2014 21:16 59.6	15/01/2014 22:21 59.0	18/01/2014 19:26 61.3	19/01/2014 12:31 61.1	19/01/2014 21:36 61.3
12/01/2014 16:16 61.8	13/01/2014 21:21 58.8	15/01/2014 22:26 59.2	18/01/2014 19:31 63.0	19/01/2014 12:36 61.5	19/01/2014 21:41 60.3
12/01/2014 16:21 61.4	13/01/2014 21:26 60.8	15/01/2014 22:31 59.7	18/01/2014 19:36 62.3	19/01/2014 12:41 60.5	19/01/2014 21:46 60.2

Continuous Noise Monitoring I					
19/01/2014 21:51 59.8	21/01/2014 22:56 56.3	24/01/2014 20:01 61.2	26/01/2014 09:06 60.5	26/01/2014 18:11 57.3	28/01/2014 19:16 62.0
19/01/2014 21:56 58.4	22/01/2014 19:01 60.8	24/01/2014 20:06 60.1	26/01/2014 09:11 57.8	26/01/2014 18:16 59.3	28/01/2014 19:21 61.6
19/01/2014 22:01 59.2	22/01/2014 19:06 60.1	24/01/2014 20:11 61.7	26/01/2014 09:16 58.3	26/01/2014 18:21 63.4	28/01/2014 19:26 61.7
19/01/2014 22:06 59.2	22/01/2014 19:11 60.5	24/01/2014 20:16 60.3	26/01/2014 09:21 57.7	26/01/2014 18:26 55.2	28/01/2014 19:31 61.6
19/01/2014 22:11 57.2	22/01/2014 19:16 59.6	24/01/2014 20:21 60.2	26/01/2014 09:26 59.7	26/01/2014 18:31 49.2	28/01/2014 19:36 60.7
19/01/2014 22:16 58.1	22/01/2014 19:21 60.6	24/01/2014 20:26 60.4	26/01/2014 09:31 57.5	26/01/2014 18:36 52.4	28/01/2014 19:41 60.8
19/01/2014 22:21 59.6	22/01/2014 19:26 59.7	24/01/2014 20:31 61.0	26/01/2014 09:36 58.1	26/01/2014 18:41 54.1	28/01/2014 19:46 61.7
19/01/2014 22:26 59.0	22/01/2014 19:31 60.4	24/01/2014 20:36 59.8	26/01/2014 09:41 59.1	26/01/2014 18:46 57.5	28/01/2014 19:51 61.5
19/01/2014 22:31 57.6	22/01/2014 19:36 60.7	24/01/2014 20:41 58.6	26/01/2014 09:46 58.5	26/01/2014 18:51 58.3	28/01/2014 19:56 60.4
19/01/2014 22:36 57.6	22/01/2014 19:41 59.2	24/01/2014 20:46 58.8	26/01/2014 09:51 58.8	26/01/2014 18:56 55.9	28/01/2014 20:01 60.9
19/01/2014 22:41 62.0	22/01/2014 19:46 59.6	24/01/2014 20:51 59.5	26/01/2014 09:56 59.5	26/01/2014 19:01 51.1	28/01/2014 20:06 61.1
19/01/2014 22:46 57.3	22/01/2014 19:51 59.2	24/01/2014 20:56 58.7	26/01/2014 10:01 63.6	26/01/2014 19:06 31.2	28/01/2014 20:11 59.5
19/01/2014 22:51 58.3	22/01/2014 19:56 60.1	24/01/2014 21:01 59.3	26/01/2014 10:06 60.5	26/01/2014 19:11 50.3	28/01/2014 20:16 59.9
19/01/2014 22:56 57.6	22/01/2014 20:01 59.2	24/01/2014 21:06 58.4	26/01/2014 10:11 61.0	26/01/2014 19:16 52.2	28/01/2014 20:21 60.0
20/01/2014 19:01 60.1	22/01/2014 20:06 59.4	24/01/2014 21:11 58.0	26/01/2014 10:16 60.3	26/01/2014 19:21 51.9	28/01/2014 20:26 61.0
20/01/2014 19:06 60.3	22/01/2014 20:11 59.1	24/01/2014 21:16 59.2	26/01/2014 10:21 61.2	26/01/2014 19:26 63.4	28/01/2014 20:31 60.1
20/01/2014 19:11 60.2	22/01/2014 20:16 59.3	24/01/2014 21:21 59.0	26/01/2014 10:26 63.2	26/01/2014 19:31 54.7	28/01/2014 20:36 61.8
20/01/2014 19:16 60.0	22/01/2014 20:21 58.4	24/01/2014 21:26 59.1	26/01/2014 10:31 62.4	26/01/2014 19:36 62.8	28/01/2014 20:41 59.3
20/01/2014 19:21 61.5	22/01/2014 20:26 58.4	24/01/2014 21:31 60.3	26/01/2014 10:36 60.4	26/01/2014 19:41 63.0	28/01/2014 20:46 59.6
20/01/2014 19:26 60.9	22/01/2014 20:31 59.0	24/01/2014 21:36 58.3	26/01/2014 10:41 49.0	26/01/2014 19:46 61.4	28/01/2014 20:51 58.9
20/01/2014 19:31 60.9	22/01/2014 20:36 59.5	24/01/2014 21:41 58.8	26/01/2014 10:46 52.7	26/01/2014 19:51 62.4	28/01/2014 20:56 59.5
20/01/2014 19:36 60.4	22/01/2014 20:41 60.5	24/01/2014 21:46 59.2	26/01/2014 10:51 60.1	26/01/2014 19:56 63.7	28/01/2014 21:01 60.5
20/01/2014 19:41 60.3	22/01/2014 20:46 59.2	24/01/2014 21:51 58.9	26/01/2014 10:56 59.7	26/01/2014 20:01 62.9	28/01/2014 21:06 58.8
20/01/2014 19:46 60.1	22/01/2014 20:51 58.7	24/01/2014 21:56 58.1	26/01/2014 11:01 60.5	26/01/2014 20:06 62.2	28/01/2014 21:11 58.9
20/01/2014 19:51 59.0	22/01/2014 20:56 60.5	24/01/2014 22:01 58.7	26/01/2014 11:06 60.7	26/01/2014 20:11 62.2	28/01/2014 21:16 58.9
20/01/2014 19:56 59.7	22/01/2014 21:01 59.1	24/01/2014 22:06 58.0	26/01/2014 11:11 60.3	26/01/2014 20:16 61.3	28/01/2014 21:21 59.0
20/01/2014 20:01 60.3	22/01/2014 21:06 57.6	24/01/2014 22:11 58.4	26/01/2014 11:16 62.1	26/01/2014 20:21 60.9	28/01/2014 21:26 58.6
20/01/2014 20:06 59.6	22/01/2014 21:11 58.5	24/01/2014 22:16 59.3	26/01/2014 11:21 59.8	26/01/2014 20:26 47.0	28/01/2014 21:31 58.1
20/01/2014 20:11 61.2	22/01/2014 21:16 57.7	24/01/2014 22:21 58.9	26/01/2014 11:26 62.8	26/01/2014 20:31 62.4	28/01/2014 21:36 58.4
20/01/2014 20:16 58.9	22/01/2014 21:21 58.2	24/01/2014 22:26 58.8	26/01/2014 11:31 60.0	26/01/2014 20:36 59.7	28/01/2014 21:41 58.7
20/01/2014 20:21 58.4	22/01/2014 21:26 58.3	24/01/2014 22:31 58.5	26/01/2014 11:36 60.9	26/01/2014 20:41 59.3	28/01/2014 21:46 60.4
20/01/2014 20:26 58.6	22/01/2014 21:31 58.2	24/01/2014 22:36 59.4	26/01/2014 11:41 60.3	26/01/2014 20:46 59.7	28/01/2014 21:51 60.8
20/01/2014 20:31 58.6	22/01/2014 21:36 58.8	24/01/2014 22:41 59.0	26/01/2014 11:46 61.6	26/01/2014 20:51 60.9	28/01/2014 21:56 58.6
20/01/2014 20:36 59.3	22/01/2014 21:41 58.0	24/01/2014 22:46 59.3	26/01/2014 11:51 60.7	26/01/2014 20:56 60.5	28/01/2014 22:01 60.9
20/01/2014 20:41 57.9	22/01/2014 21:46 60.0	24/01/2014 22:51 58.7	26/01/2014 11:56 61.0	26/01/2014 21:01 59.2	28/01/2014 22:06 59.3
20/01/2014 20:46 58.9	22/01/2014 21:51 59.6	24/01/2014 22:56 58.4	26/01/2014 12:01 60.1	26/01/2014 21:06 59.8	28/01/2014 22:11 59.9
20/01/2014 20:51 57.8	22/01/2014 21:56 59.0	25/01/2014 19:01 63.0	26/01/2014 12:06 59.5	26/01/2014 21:11 59.8	28/01/2014 22:16 61.5
20/01/2014 20:56 59.2	22/01/2014 22:01 58.6	25/01/2014 19:06 62.3	26/01/2014 12:11 60.5	26/01/2014 21:16 58.9	28/01/2014 22:21 58.6
20/01/2014 21:01 58.2	22/01/2014 22:06 59.9	25/01/2014 19:11 60.8	26/01/2014 12:16 60.1	26/01/2014 21:21 58.2	28/01/2014 22:26 59.9
20/01/2014 21:06 60.7	22/01/2014 22:11 60.7	25/01/2014 19:16 60.2	26/01/2014 12:21 60.6	26/01/2014 21:26 58.7	28/01/2014 22:31 61.5
20/01/2014 21:11 58.2	22/01/2014 22:16 58.0	25/01/2014 19:21 61.1	26/01/2014 12:26 60.5	26/01/2014 21:31 57.7	28/01/2014 22:36 59.5
20/01/2014 21:16 58.5	22/01/2014 22:21 58.4	25/01/2014 19:26 61.1	26/01/2014 12:31 59.9	26/01/2014 21:36 60.2	28/01/2014 22:41 58.1
20/01/2014 21:21 59.0	22/01/2014 22:26 58.0	25/01/2014 19:31 60.4	26/01/2014 12:36 59.5	26/01/2014 21:41 58.5	28/01/2014 22:46 58.4
20/01/2014 21:26 57.7	22/01/2014 22:31 57.6	25/01/2014 19:36 60.4	26/01/2014 12:41 63.0	26/01/2014 21:46 59.1	28/01/2014 22:51 57.8
20/01/2014 21:31 57.3	22/01/2014 22:36 57.9	25/01/2014 19:41 60.7	26/01/2014 12:46 60.9	26/01/2014 21:51 58.5	28/01/2014 22:56 57.8
20/01/2014 21:36 57.5	22/01/2014 22:41 57.6	25/01/2014 19:46 60.5	26/01/2014 12:51 59.7	26/01/2014 21:56 58.2	29/01/2014 19:01 63.4
20/01/2014 21:41 57.3	22/01/2014 22:46 57.6	25/01/2014 19:51 60.1	26/01/2014 12:56 59.6	26/01/2014 22:01 59.4	29/01/2014 19:06 61.9
20/01/2014 21:46 57.1	22/01/2014 22:51 58.4	25/01/2014 19:56 60.9	26/01/2014 13:01 60.4	26/01/2014 22:06 59.0	29/01/2014 19:11 62.8
20/01/2014 21:51 60.2	22/01/2014 22:56 57.8	25/01/2014 20:01 60.4	26/01/2014 13:06 60.0	26/01/2014 22:11 59.0	29/01/2014 19:16 62.1
20/01/2014 21:56 59.8	23/01/2014 19:01 61.4	25/01/2014 20:06 60.2	26/01/2014 13:11 60.1	26/01/2014 22:16 58.9	29/01/2014 19:21 61.2
20/01/2014 22:01 58.0	23/01/2014 19:06 60.6	25/01/2014 20:11 59.5	26/01/2014 13:16 60.4	26/01/2014 22:21 58.7	29/01/2014 19:26 60.7
20/01/2014 22:06 59.5	23/01/2014 19:11 49.4	25/01/2014 20:16 60.2	26/01/2014 13:21 60.8	26/01/2014 22:26 57.9	29/01/2014 19:31 61.0
20/01/2014 22:11 58.2	23/01/2014 19:16 61.5	25/01/2014 20:21 60.7	26/01/2014 13:26 60.1	26/01/2014 22:31 58.7	29/01/2014 19:36 60.5
20/01/2014 22:16 60.2	23/01/2014 19:21 61.2	25/01/2014 20:26 59.4	26/01/2014 13:31 61.8	26/01/2014 22:36 57.6	29/01/2014 19:41 61.4
20/01/2014 22:21 57.8	23/01/2014 19:26 61.0	25/01/2014 20:31 61.7	26/01/2014 13:36 61.7	26/01/2014 22:41 58.5	29/01/2014 19:46 60.4
20/01/2014 22:26 60.9		25/01/2014 20:36 59.0	26/01/2014 13:41 61.9	26/01/2014 22:46 58.3	29/01/2014 19:51 61.3
20/01/2014 22:31 58.8	23/01/2014 19:31 60.2 23/01/2014 19:36 60.7	25/01/2014 20:36 59.0 25/01/2014 20:41 59.5	26/01/2014 13:46 61.6	26/01/2014 22:51 60.1	29/01/2014 19:56 61.2
20/01/2014 22:36 57.1	23/01/2014 19:41 60.2	25/01/2014 20:46 59.5	26/01/2014 13:51 61.7	26/01/2014 22:56 57.8	29/01/2014 20:01 61.8
20/01/2014 22:41 58.5	23/01/2014 19:46 60.1	25/01/2014 20:51 58.6	26/01/2014 13:56 61.6	27/01/2014 19:01 61.6	29/01/2014 20:06 60.6
20/01/2014 22:46 56.9	23/01/2014 19:51 59.7	25/01/2014 20:56 59.4	26/01/2014 14:01 60.4	27/01/2014 19:06 61.4	29/01/2014 20:11 60.5
20/01/2014 22:51 57.4	23/01/2014 19:56 59.8	25/01/2014 21:01 58.7	26/01/2014 14:06 61.3	27/01/2014 19:11 62.4	29/01/2014 20:16 61.5
20/01/2014 22:56 58.4	23/01/2014 20:01 60.3	25/01/2014 21:06 59.5	26/01/2014 14:11 61.1	27/01/2014 19:16 61.0	29/01/2014 20:21 60.9
21/01/2014 19:01 60.5	23/01/2014 20:06 60.3	25/01/2014 21:11 59.4	26/01/2014 14:16 61.4	27/01/2014 19:21 62.0	29/01/2014 20:26 60.8
21/01/2014 19:06 60.6	23/01/2014 20:11 58.7	25/01/2014 21:16 61.5	26/01/2014 14:21 60.7	27/01/2014 19:26 62.2	29/01/2014 20:31 60.4
21/01/2014 19:11 60.5	23/01/2014 20:16 59.4	25/01/2014 21:21 58.4	26/01/2014 14:26 62.0	27/01/2014 19:31 62.1	29/01/2014 20:36 59.4
21/01/2014 19:16 60.4	23/01/2014 20:21 60.8	25/01/2014 21:26 58.9	26/01/2014 14:31 62.4	27/01/2014 19:36 61.2	29/01/2014 20:41 60.8
21/01/2014 19:21 60.3	23/01/2014 20:26 61.1	25/01/2014 21:31 58.6	26/01/2014 14:36 61.3	27/01/2014 19:41 62.3	29/01/2014 20:46 59.0
21/01/2014 19:26 60.1	23/01/2014 20:31 61.1	25/01/2014 21:36 58.3	26/01/2014 14:41 61.5	27/01/2014 19:46 60.8	29/01/2014 20:51 59.5
21/01/2014 19:31 59.9	23/01/2014 20:36 60.6	25/01/2014 21:41 58.5	26/01/2014 14:46 62.4	27/01/2014 19:51 60.8	29/01/2014 20:56 59.3
21/01/2014 19:36 59.6	23/01/2014 20:41 61.6	25/01/2014 21:46 59.2	26/01/2014 14:51 63.0	27/01/2014 19:56 60.2	29/01/2014 21:01 58.8
21/01/2014 19:41 60.4	23/01/2014 20:46 59.5	25/01/2014 21:51 58.8	26/01/2014 14:56 62.4	27/01/2014 20:01 61.1	29/01/2014 21:06 58.8
21/01/2014 19:46 59.1	23/01/2014 20:51 59.3	25/01/2014 21:56 59.6	26/01/2014 15:01 62.4	27/01/2014 20:06 59.8	29/01/2014 21:11 58.7
21/01/2014 19:51 61.0	23/01/2014 20:56 61.1	25/01/2014 22:01 58.3	26/01/2014 15:06 62.4	27/01/2014 20:11 59.9	29/01/2014 21:16 58.0
21/01/2014 19:56 59.4	23/01/2014 21:01 60.4	25/01/2014 22:06 59.0	26/01/2014 15:11 63.1	27/01/2014 20:16 60.8	29/01/2014 21:21 58.8
21/01/2014 20:01 58.2	23/01/2014 21:06 58.4	25/01/2014 22:11 58.0	26/01/2014 15:16 63.4	27/01/2014 20:21 59.3	29/01/2014 21:26 58.5
21/01/2014 20:06 57.8	23/01/2014 21:11 58.9	25/01/2014 22:16 57.4	26/01/2014 15:21 62.1	27/01/2014 20:26 59.4	29/01/2014 21:31 60.8
21/01/2014 20:11 58.6	23/01/2014 21:16 59.5	25/01/2014 22:21 58.6	26/01/2014 15:26 48.8	27/01/2014 20:31 60.1	29/01/2014 21:36 58.9
21/01/2014 20:16 59.3	23/01/2014 21:21 62.0	25/01/2014 22:26 58.9	26/01/2014 15:31 62.8	27/01/2014 20:36 62.8	29/01/2014 21:41 57.9
21/01/2014 20:21 58.1	23/01/2014 21:26 58.4	25/01/2014 22:31 58.5 25/01/2014 22:36 60.5	26/01/2014 15:36 63.3	27/01/2014 20:41 59.3 27/01/2014 20:46 58.7	29/01/2014 21:46 59.2
21/01/2014 20:26 59.9	23/01/2014 21:31 59.4	25/01/2014 22:36 60.5	26/01/2014 15:41 63.5	27/01/2014 20:46 58.7 27/01/2014 20:51 58.5	29/01/2014 21:51 59.9
21/01/2014 20:31 58.0	23/01/2014 21:36 60.4	25/01/2014 22:41 58.0	26/01/2014 15:46 63.6		29/01/2014 21:56 58.5
21/01/2014 20:36 59.1	23/01/2014 21:41 60.6	25/01/2014 22:46 59.9	26/01/2014 15:51 47.8	27/01/2014 20:56 58.6	29/01/2014 22:01 58.4
21/01/2014 20:41 57.8	23/01/2014 21:46 59.3	25/01/2014 22:51 59.0	26/01/2014 15:56 61.7	27/01/2014 21:01 58.5	29/01/2014 22:06 59.1
21/01/2014 20:46 57.9	23/01/2014 21:51 58.5	25/01/2014 22:56 59.4	26/01/2014 16:01 63.0	27/01/2014 21:06 58.4	29/01/2014 22:11 58.3
21/01/2014 20:51 58.2	23/01/2014 21:56 57.9	26/01/2014 07:01 57.1	26/01/2014 16:06 64.3	27/01/2014 21:11 57.8	29/01/2014 22:16 58.2
21/01/2014 20:56 59.7	23/01/2014 22:01 60.3	26/01/2014 07:06 56.9	26/01/2014 16:11 67.1	27/01/2014 21:16 58.6	29/01/2014 22:21 59.1
21/01/2014 21:01 58.3	23/01/2014 22:06 58.2	26/01/2014 07:11 56.9	26/01/2014 16:16 61.9	27/01/2014 21:21 59.2	29/01/2014 22:26 59.7
21/01/2014 21:06 57.5	23/01/2014 22:11 59.1	26/01/2014 07:16 57.0	26/01/2014 16:21 55.6	27/01/2014 21:26 58.4	29/01/2014 22:31 58.8
21/01/2014 21:11 57.7	23/01/2014 22:16 58.3	26/01/2014 07:21 56.9	26/01/2014 16:26 62.3	27/01/2014 21:31 57.9	29/01/2014 22:36 58.9
21/01/2014 21:16 57.9	23/01/2014 22:21 61.7	26/01/2014 07:26 56.7	26/01/2014 16:31 60.6	27/01/2014 21:36 61.5	29/01/2014 22:41 59.1
21/01/2014 21:21 57.3	23/01/2014 22:26 59.4	26/01/2014 07:31 60.3	26/01/2014 16:36 60.7	27/01/2014 21:41 58.0	29/01/2014 22:46 59.5
21/01/2014 21:26 57.0	23/01/2014 22:31 60.0	26/01/2014 07:36 57.4	26/01/2014 16:41 58.3	27/01/2014 21:46 59.0	29/01/2014 22:51 58.0
21/01/2014 21:31 58.6	23/01/2014 22:36 61.6	26/01/2014 07:41 57.8	26/01/2014 16:46 57.6	27/01/2014 21:51 60.1	29/01/2014 22:56 58.7
21/01/2014 21:36 57.6	23/01/2014 22:41 59.6	26/01/2014 07:46 57.7	26/01/2014 16:51 60.4	27/01/2014 21:56 58.5	30/01/2014 19:01 61.1
21/01/2014 21:41 57.0	23/01/2014 22:46 60.6	26/01/2014 07:51 57.4	26/01/2014 16:56 63.7	27/01/2014 22:01 58.8	30/01/2014 19:06 61.3
21/01/2014 21:46 57.8	23/01/2014 22:51 58.5	26/01/2014 07:56 61.0	26/01/2014 17:01 55.5	27/01/2014 22:06 58.5	30/01/2014 19:11 59.8
21/01/2014 21:51 58.2	23/01/2014 22:56 57.9	26/01/2014 08:01 58.6	26/01/2014 17:06 60.4	27/01/2014 22:11 58.7	30/01/2014 19:16 60.2
21/01/2014 21:56 58.3	24/01/2014 19:01 61.7	26/01/2014 08:06 57.2	26/01/2014 17:11 58.8	27/01/2014 22:16 59.5	30/01/2014 19:21 60.8
21/01/2014 22:01 56.6	24/01/2014 19:06 61.2	26/01/2014 08:11 57.3	26/01/2014 17:16 58.6	27/01/2014 22:21 59.4	30/01/2014 19:26 61.4
21/01/2014 22:06 56.9	24/01/2014 19:11 60.9	26/01/2014 08:16 60.8	26/01/2014 17:21 60.5	27/01/2014 22:26 59.5	30/01/2014 19:31 60.0
21/01/2014 22:11 57.5	24/01/2014 19:16 62.7	26/01/2014 08:21 58.4	26/01/2014 17:26 62.4	27/01/2014 22:31 60.9	30/01/2014 19:36 62.0
21/01/2014 22:16 57.1	24/01/2014 19:21 61.6	26/01/2014 08:26 58.7	26/01/2014 17:31 66.6	27/01/2014 22:36 58.0	30/01/2014 19:41 60.9
21/01/2014 22:21 57.2	24/01/2014 19:26 61.6	26/01/2014 08:31 58.3	26/01/2014 17:36 63.6	27/01/2014 22:41 57.9	30/01/2014 19:46 61.3
21/01/2014 22:26 58.4	24/01/2014 19:31 61.9	26/01/2014 08:36 62.6	26/01/2014 17:41 62.8	27/01/2014 22:46 57.6	30/01/2014 19:51 60.1
21/01/2014 22:31 56.5	24/01/2014 19:36 61.9	26/01/2014 08:41 57.5	26/01/2014 17:46 57.9	27/01/2014 22:51 58.8	30/01/2014 19:56 60.5
21/01/2014 22:36 57.6	24/01/2014 19:41 61.9	26/01/2014 08:46 58.0	26/01/2014 17:51 63.5	27/01/2014 22:56 57.6	30/01/2014 20:01 59.6
21/01/2014 22:41 58.4	24/01/2014 19:46 61.9	26/01/2014 08:51 57.5	26/01/2014 17:56 56.5	28/01/2014 19:01 62.4	30/01/2014 20:06 59.5
21/01/2014 22:46 59.1	24/01/2014 19:51 59.9	26/01/2014 08:56 58.2	26/01/2014 18:01 60.4	28/01/2014 19:06 62.0	30/01/2014 20:11 58.8
21/01/2014 22:51 56.6	24/01/2014 19:56 61.3	26/01/2014 09:01 58.6	26/01/2014 18:06 58.9	28/01/2014 19:11 62.2	30/01/2014 20:16 58.3

0.000 0.000	Continuous Noise Monitoring I	Ooto ACI 3 (City Holl)				
180.0001-02-03-05-05-05-05-05-05-05-05-05-05-05-05-05-				02/01/2014 00:26 55.4	03/01/2014 01:31 55.3	04/01/2014 02:36 53.8
BRIDGON 19 19 19 19 19 19 19 1						
Section Company Comp						
SOURCEST 12 CONTROL 19						
December 2 Company C						
20000012 2 2 2 2 2 2 2 2 2			Night time: 23:00-07:00			04/01/2014 03:11 56.0
200000141 (21 th 20 ch 2						
2001/2011 2 - 20 - 20 - 20 - 20 - 20 - 20 - 2	30/01/2014 21:11 58.6	31/01/2014 14:16 61.2		02/01/2014 01:16 54.1	03/01/2014 02:21 54.4	04/01/2014 03:26 55.4
300-000-00-00-00-00-00-00-00-00-00-00-00						
Description 1985	30/01/2014 21:26 60.3	31/01/2014 14:31 59.4		02/01/2014 01:31 54.3	03/01/2014 02:36 53.7	04/01/2014 03:41 55.2
Deciding 14 55 db Deciding 14 56 db Deciding 15 15 Deciding 15 Decidin						
Seminoral 4 195 100 10	30/01/2014 21:41 59.4	31/01/2014 14:46 60.3		02/01/2014 01:46 53.9	03/01/2014 02:51 53.9	04/01/2014 03:56 54.5
30010001 220 88 8 31010001 6101 820 3 40 0000001 6101 820 3 40 0000001 6101 820 3 40 0000001 620 88 8 31010001 6101 820 3 40 0000001 620 88 8 31010001 6101 820 3 40 0000001 620 88 8 31010001 6101 820 3 40 0000001 620 88 8 31010001 6101 820 3 40 0000001 620 88 8 31010001 6101 820 3 40 0000001 620 88 8 31010001 6101 820 3 40 0000001 620 88 8 31010001 6101 820 3 40 0000001 620 88 8 31010001 6101 820 3 40 0000001 620 88 8 31010001 6101 820 3 40 0000001 620 88 8 31010001 620 88 8						
2001/2014 (22001) 10 2001/2014						
September 1997 September						
9001/2019 (221-987)						
30000004 (27.28.69.73) 3000004 (27.28.69.73)						
3001/2014 (2.24 8.7 8 5 3010/2014 15.4 12.7 10.1 15.8 5 001/2014 (2.24 8.7 8 5 3010/2014 15.4 12.7 10.1 15.8 5 001/2014 (2.24 8.7 8 5 3010/2014 15.4 12.7 10.1 15.8 5 001/2014 (2.24 8.7 8 5 3010/2014 15.4 12.8 12.8 10.1 15.8 5 001/2014 (2.24 8.7 8 5 3010/2014 15.8 12.8 10.1 15.8 5 001/2014 (2.24 8.7 8 5 3010/2014 15.8 12.8 10.1 15.8 5 001/2014 (2.24 8.7 8 5 3010/2014 15.8 12.8 10.1 15.8 5 001/2014 (2.24 8.7 8 5 3010/2014 15.8 12.8 10.1 15.8 5 001/2014 (2.24 8.7 8 5 3010/2014 15.8 12.8 10.1 15						
9001/2014 22-26 57.5 3010/2014 15-56 81 B. 0 000000000000000000000000000000000						
00017014 (2229 6784 03017014 (1598 678) 00017014 (1598 678) 00017014 (1298 678)			01/01/2014 01:36 59.4			
1001/2014 2298 93.4 2010/2014 2298 93.4 2010/2014 2016 93.5 2010/2						
3101/2014 0771 556 2 3101/2014 1626 667 7 0101/2014 0201 568 6 2010/2014 0201 568 6 2 0101/2014 0201 568 6 2 0101/2014 0201 568 6 2 0101/2014 0201 568 6 2 0101/2014 0201 568 6 2 0101/2014 0201 568 6 2 0101/2014 0201 568 6 2 0101/2014 0201 568 6 2 0101/2014 0201 568 6 2 0101/2014 0201 568 6 2 0101/2014 0201 568 6 2 0101/2014 0201 568 6 2 0101/2014 0201 568 6 2 0101/2014 0201 568 6 0101/2014 0201 568 6 2 0101/2014 0201 568 6 2 0101/2014 0201 568 6 2 0101/2014 0201 568 6 2 0101/2014 0201 568 6 2 0101/2014 0201 568 6 2 0101/2014 0201 568 6 2 0101/2014 0201 568 6 2 0101/2014 0201 568 6 2 0101/2014 0201 568 6 2 0101/2014 0201 568 6 2 0101/2014 0201 568 6 2 0101/2014 0201 568 6 2 0101/2014 0201 568 6 0101/2014 0201 568 6 2 0101/2014 0201 568 6 2 0101/2014 0201 568 6 2 0101/2014 0201 568 6 2 0101/2014 0201 568 6 2 0101/2014 0201 568 6 2 0101/2014 0201 568 6 2 0101/2014 0201 568 6 2 0101/2014 0201 568 6 2 0101/2014 0201 568 6 2 0101/2014 0201 568 6 2 0101/2014 0201 568 6 2 0101/2014 0201 568 6 2 0101/2014 0201 568 6 0101/2014 0201 568 6 2 0101/2014 0201 568 6 0101/2014 0201 568 6 2 0101/2014 0201 568 6 2 0101/2014 0201 568 6 2 0101/2014 0201 568 6 2 0101/2014 0201 568 6 2 0101/2014 020			01/01/2014 01:51 58.5			
3101/2014 07:51 00.0 3101/2014 61:51 01 0101/2014 07:51 07:51 00.0 0101/2014 07:51 07:51 00.0 0101/2014 07:51 07:51 00.0 0101/2014 07:51 07:51 00.0 0101/2014 07:51 07:51 00.0 0101/2014 07:51 07:51 00.0 0101/2014 07:51 07:51 00.0 0101/2014 07:51 07:51 00.0 0101/2014 07:51 07:51 00.0 0101/2014 07:51 00.0	31/01/2014 07:01 56.6	31/01/2014 16:06 60.7		02/01/2014 03:06 54.1	03/01/2014 04:11 54.1	04/01/2014 05:16 56.4
3101/2014 07-16 (7) 8 0.2 3 3101/2014 07-26 (7) 8 0.2 3 3101/2014 07-26 (7) 8 0.2 3101/2014 07-2			01/01/2014 02:06 59.1			
1010/2014 07.28 97.2 3010/2014 19.31 80.3 0010/2014 02.29 86.2 0010/2014 07.28 97.2 0010/2014 07.38 97.3 0010/2014	31/01/2014 07:16 57.6	31/01/2014 16:21 62.4		02/01/2014 03:21 53.4	03/01/2014 04:26 55.7	04/01/2014 05:31 56.2
3101/2014 0739 81.6 3 3101/2014 1041 80.2 80.6 1			01/01/2014 02:21 57.8			
3-910/2014 00-94 60.5 3 3101/2014 07-95 80.9	31/01/2014 07:31 60.2	31/01/2014 16:36 61.2		02/01/2014 03:36 54.5	03/01/2014 04:41 55.6	04/01/2014 05:46 55.5
3101/2014 0734 681.2 3101/2014 0736 68.2 0101/						
3101/2014 0806 58.0 3 3101/2014 1736 61.1 3 0101/2014 0205 58.6 0001/2014 0406 54.7 0001/2014 0205 58.8 0001/2014 0806 59.8 3101/2014 0806 59.8 3101/2014 1736 61.1 3101/2014 0205 58.8 0001/2014 0205 58.8 0001/2014 0401 54.5 0001/2014 0205 58.8 00						
3101/2014 08016 58.6 3010/2014 02014 04716 16.1 17. 0010/2014 02015 58.6 02017/2014 04216 54.5 02017/2014 0616 55.8 02017/2014 02015 58.2 02017/2014 04216 58.3 02017/2014 04216 58.2 02017/2014 04216 58.3 02017/2014 04216 58.3 02017/2014 04216 58.3 02017/2014 04216 58.3 02017/2014 04216 58.3 02017/2014 04216 58.3 02017/2014 04216 58.3 02017/2014 04216 58.3 02017/2014 04216 58.3 02017/2014 04216 58.3 02017/2014 04216 58.3 02017/2014 04216						
3101/2014 08:15 57 3101/2014 07:21 68.2 3101/2014 08:25 68.6 3101/2014 08:25 68.7 3101/2014 0						
3101/2010 4821 882 3 3101/2010 4721 802 8 3101/2010 4821 882 3 3101/2010						
3101/2014 0825 98.7 3101/2						
3101/2014 0934 98.2 3101/2014 173-62.5 0101/2014 0934 953-5 0201/2014 0934 953-5 0301/2014 0934 953-5 0401/2014 0934 953-5 03101/201						
3101/2014 08:48 57.3 3101/2014 17:36 61.7 3101/2014 17:36 61.7 3101/2014 17:36 61.7 3101/2014 17:36 61.7 3101/2014 18:36 57.4 3101/2014			01/01/2014 03:26 56.6			
3101/2014 19:56 57.4 3101/2014 17:51 61.6 3101/2014 17:51 61.6 3101/2014 19:56 57.4 3101/2014						
3101/2014 09:56 57.4 3101/2014 18:01 61.4 3101/2014 18:01 61.6 3101/2014 09:56 58.8 3101/2014			01/01/2014 03:41 56.1			
3101/2014 49016 88.8 3101/2014 18:016 81.4 0710/2014 43:55 07.0 0201/2014 05:15 65.1 0301/2014 06:15 65.3 0301/201						
3101/2014 49:16 8.3 3101/2014 18:16 18.5 0710/2014 49:16 18.7 0201/2014 09:16 8.6 0301/2014 09:16 8.6 0301/2014 09:16 8.6 0301/2014 09:16 8.6 0301/2014 09:16 8.6 0301/2014 09:16 8.6 0301/2014 09:16 8.6 0301/2014 09:16 8.6 0301/2014 09:16 8.6 0301/2014 09:16 8.6 0301/2014 09:16 8.6 0301/2014 09:16 9.6 0301			01/01/2014 03:56 54.8			
3101/22014 49(2)16 12 3101/22014 18(2)16 13						
3101/2014 09:21 61:2			01/01/2014 04:11 54.8			
31/01/2014 09:31 82.0 31/01/2014 09:31 82.0	31/01/2014 09:21 61.2	31/01/2014 18:26 61.4		02/01/2014 05:26 55.2		04/01/2014 23:36 57.5
3101/2214 99.44 63.1 3101/2214 99.45 63.9 3101/2214 99.45 63.9 3101/2214 99.45 63.9 3101/2214 99.55 63.9 3101/2214			01/01/2014 04:26 55.0			
3101/2014 09:46 58.9 3 3101/2014 19:51 61.9 01/01/2014 09:41 56.5 7 2001/2014 09:55 67.5 0301/2014 09:56 88.8 0501/2014 09:05 68.8 3101/2014 09:55 68.9 3101/2014 19:01 63.0 01/01/2014 09:55 65.5 0201/2014 09:05 67.5 0301/2014 23:05 67.4 0501/2014 09:01 65.8 3101/2014 19:01 63.0 01/01/2014 09:55 65.5 0201/2014 09:05 65.6 0301/2014 23:05 67.4 0501/2014 09:01 65.8 3101/2014 19:01 63.0 01/01/2014 09:01 65.8 01/01/2014 19:01 63.0 01/01/2014 09:01 65.6 01/01/2014 09:01 65.8 0201/2014 09:01 65.6 0301/2014 23:15 67.8 0501/2014 09:01 65.8 3101/2014 19:11 60.6 3101/2014 19:11 60.	31/01/2014 09:36 64.1	31/01/2014 18:41 60.9		02/01/2014 05:41 56.2	03/01/2014 06:46 57.9	04/01/2014 23:51 56.3
3101/2014 09:55 68.3 3 3101/2014 19:06 63. 3101/2014 29:06 58. 3101/2014 19:06 63. 3101/2014 19:36 63. 310			01/01/2014 04:41 54.7			
3101/2014 10:01 62:8 3101/2014 19:06 618 0101/2014 05:01 55.8 0201/2014 06:06 56.6 0301/2014 23:11 57.5 0501/2014 00:12 55.5 10101/2014 05:01 55.8 0201/2014 06:10 56.8 0301/2014 23:11 67.8 0501/2014 00:12 55.5 10101/2014 05:01 55.8 0101/2014 06:10 55.9 0201/2014 06:16 56.6 0301/2014 23:15 67.8 0501/2014 00:13 55.0 10101/2014 06:10 55.9 0201/2014 06:15 57.0 0301/2014 23:21 58.0 0501/2014 00:13 55.0 0101/2014 06:10 55.9 0201/2014 06:10 55.9 0201/2014 06:15 57.0 0301/2014 23:31 57.6 0501/2014 00:31 55.0 0101/2014 06:10 55.9 0201/2014 06:31 57.7 0301/2014 23:33 57.6 0501/2014 00:31 55.7 0201/2014 06:31 57.7 0301/2014 19:33 60.5 0101/2014 06:31 55.0 0201/2014 06:31 57.7 0301/2014 23:33 57.6 0501/2014 00:31 55.0 0201/2014 06:31 57.7 0301/2014 23:33 57.6 0501/2014 00:31 55.0 0201/2014 06:31 57.7 0301/2014 23:33 57.6 0501/2014 00:31 55.0 0201/2014 06:31 57.7 0301/2014 23:33 58.0 0501/2014 00:31 55.0 0201/2014 06:31 57.7 0301/2014 23:34 58.2 0501/2014 00:31 55.0 0201/2014 06:31 57.7 0301/2014 23:34 58.2 0501/2014 00:31 55.0 0201/2014 06:31 57.7 0301/2014 23:34 58.2 0501/2014 00:31 57.7 0301/2014 19:51 50.5 0101/2014 06:31 55.0 0201/2014 06:31 58.0 0201/2014 06:31 58.0 0201/2014 06:31 58.0 0201/2014 06:31 58.2 0301/2014 23:31 57.2 0501/2014 00:31 58.2 0301/2014 23:31 57.2 0501/2014 00:31 58.2 0301/2014 23:31 57.2 0501/2014 00:31 58.2 0301/2014 23:31 57.2 0501/2014 00:31 58.2 0301/2014 00:31 58.9 0101/2014 06:31 58.0 0201/2014 06:31 58.2 0301/2014 00:31 58.9 0101/2014 06:31 58.0 0201/2014 06:31 58.2 0301/2014 00:31 58.0 0101/2014 06:31 58.0 0101/2014 06:31 58.0 0201/2014 06:31 58.0 0301/2014 00:31 58.0 0101/2014 06:31 58.0 0101/2014 06:31 58.0 0201/2014 06:31 58.2 0301/2014 00:31 58.0 0101/2014 06:31 58.0 0101/2014 06:31 58.0 0201/2014 06:31 58.0 0201/2014 06:31 58.0 0201/2014 06:31 58.0 0201/2014 06:31 58.0 0201/2014 06:31 58.0 0201/2014 06:31 58.0 0201/2014 06:31 58.0 0201/2014 06:31 58.0 0201/2014 06:31 58.0 0201/2014 06:31 58.0 0201/2014 06:31 58.0 0201/2014 06:31 58.0 0201/2014 06:31 58.0 0201/2014 06:31 58.0 0201/20	31/01/2014 09:51 58.3			02/01/2014 05:56 57.5	03/01/2014 23:01 58.5	05/01/2014 00:06 55.9
31/01/2014 10:0658.1 31/01/2014 19:16 60.5 01/01/2014 05:05 58.2 02/01/2014 06:16 56.6 03/01/2014 23:21 58.0 05/01/2014 00:25 58.3 31/01/2014 19:16 60.5 01/01/2014 05:16 55.9 02/01/2014 06:21 57.0 03/01/2014 23:26 58.6 05/01/2014 00:26 58.3 31/01/2014 19:26 61.5 01/01/2014 05:16 55.9 02/01/2014 06:26 57.0 03/01/2014 23:26 58.6 05/01/2014 00:36 55.3 31/01/2014 19:36 60.5 01/01/2014 05:26 57.0 03/01/2014 06:33 55.6 05/01/2014 00:36 55.3 31/01/2014 19:36 60.5 01/01/2014 06:26 57.0 03/01/2014 06:31 57.7 03/01/2014 23:36 58.0 05/01/2014 00:36 55.3 31/01/2014 19:36 60.5 01/01/2014 06:36 55.6 02/01/2014 06:31 57.7 03/01/2014 23:36 58.0 05/01/2014 00:46 55.4 31/01/2014 19:36 60.5 01/01/2014 06:35 55.6 02/01/2014 06:41 57.0 03/01/2014 23:36 58.0 05/01/2014 00:46 55.4 31/01/2014 19:36 60.5 01/01/2014 06:31 55.6 02/01/2014 06:41 57.0 03/01/2014 23:36 58.0 05/01/2014 00:46 55.4 31/01/2014 19:36 60.5 01/01/2014 06:31 55.6 02/01/2014 06:41 57.0 03/01/2014 23:36 57.9 05/01/2014 00:46 55.4 31/01/2014 19:36 60.5 01/01/2014 06:41 57.0 03/01/2014 23:36 57.9 05/01/2014 00:46 55.5 02/01/2014 06:51 55.7 0			01/01/2014 04:56 55.5			
3101/2014 10:16 88.3 3101/2014 19:26 80.5 01/01/2014 05:18 55.2 01	31/01/2014 10:06 58.1	31/01/2014 19:11 60.6		02/01/2014 06:11 57.1	03/01/2014 23:16 57.8	05/01/2014 00:21 56.5
31/01/2014 10:21 69.9.9 31/01/2014 19:31 66.5 01/01/2014 05:21 54.8 02/01/2014 06:33 57.7 03/01/2014 23:33 57.6 05/01/2014 00:36 55.3 1/01/2014 19:31 66.9 31/01/2014 19:31 66.9 31/01/2014 19:31 66.9 31/01/2014 19:31 66.9 31/01/2014 19:31 66.9 31/01/2014 19:31 66.9 31/01/2014 19:31 66.9 31/01/2014 19:31 66.9 31/01/2014 19:31 66.9 31/01/2014 19:31 66.9 31/01/2014 19:31 66.9 31/01/2014 19:31 65.0 01/01/2014 05:31 55.0 02/01/2014 06:31 57.7 03/01/2014 23:45 57.9 05/01/2014 00:65 55.2 31/01/2014 19:51 65.0 31/01/2014 19:51 66.0 01/01/2014 05:31 55.0 02/01/2014 06:31 57.5 03/01/2014 23:45 57.3 05/01/2014 00:65 64.9 31/01/2014 19:51 65.0 01/01/2014 05:31 55.7 02/01/2014 06:31 55.2 03/01/2014 23:65 57.3 05/01/2014 01:06 55.3 13/01/2014 11:06 63.7 31/01/2014 11:06 63.7 31/01/2014 11:06 63.7 31/01/2014 11:16 65.0 31/01/2014 02:01 59.9 01/01/2014 06:35 59.9 02/01/2014 02:31 56.0 05/01/2014 02:15 59.1 01/01/2014 06:31 55.9 02/01/2014 02:31 56.0 05/01/2014 02:15 59.1 01/01/2014 06:31 55.9 02/01/2014 02:31 56.0 05/01/2014 02:21 55.3 13/01/2014 11:16 65.0 31/01/2014 02:15 59.1 01/01/2014 06:31 55.9 02/01/2014 02:31 56.0 05/01/2014 02:21 55.3 13/01/2014 11:16 65.0 31/01/2014 02:21 59.1 01/01/2014 06:31 55.9 02/01/2014 02:31 56.0 05/01/2014 02:31 56.0			01/01/2014 05:11 55.2			
3101/2014 10:31 66.8 3101/2014 19:36 60.9 01/01/2014 05:36 55.0 02/01/2014 06:36 57.9 03/01/2014 23:46 53.9 05/01/2014 00:46 55.4 31/01/2014 19:46 59.6 01/01/2014 05:36 55.0 02/01/2014 06:46 57.5 03/01/2014 23:46 57.9 05/01/2014 00:46 55.4 31/01/2014 19:46 59.6 01/01/2014 05:36 55.0 02/01/2014 06:46 57.5 03/01/2014 23:46 57.9 05/01/2014 00:46 55.4 31/01/2014 19:46 59.6 01/01/2014 05:36 55.1 02/01/2014 06:46 57.5 03/01/2014 23:36 57.3 05/01/2014 00:36 56.4 93/01/2014 10:41 55.0 01/01/2014 05:46 55.7 02/01/2014 06:46 58.3 03/01/2014 23:36 57.3 05/01/2014 01:06 50.0 10/01/2014 05:46 55.7 02/01/2014 06:56 58.3 03/01/2014 23:36 57.3 05/01/2014 01:06 50.0 10/01/2014 05:56 55.7 02/01/2014 06:56 58.3 04/01/2014 00:06 56.9 05/01/2014 01:06 50.0 10/01/2014 05:56 55.7 02/01/2014 06:56 58.3 04/01/2014 00:06 56.9 05/01/2014 01:06 50.0 10/01/2014 05:56 55.7 02/01/2014 23:06 56.6 04/01/2014 00:06 56.9 05/01/2014 01:16 56.2 31/01/2014 11:16 56.2 31/01/2014 20:16 59.7 01/01/2014 06:06 56.9 02/01/2014 23:16 57.2 04/01/2014 00:16 56.4 05/01/2014 01:16 56.2 31/01/2014 11:26 56.2 31/01/2014 20:26 58.4 01/01/2014 06:16 58.4 02/01/2014 23:16 57.2 04/01/2014 00:36 55.9 05/01/2014 01:36 54.0 31/01/2014 20:36 59.4 01/01/2014 06:36 58.2 31/01/2014 20:36 58.7 01/01/2014 06:36 58.2 31/01/2014 20:36 58.4 01/01/2014 06:36 58.2 31/01/2014 20:36 58.4 01/01/2014 06:36 58.5 02/01/2014 23:36 56.8 04/01/2014 00:36 55.9 05/01/2014 01:36 54.0 31/01/2014 20:36 58.7 01/01/2014 06:36 58.5 02/01/2014 23:36 56.8 04/01/2014 00:36 55.9 05/01/2014 01:36 54.0 31/01/2014 20:36 58.7 01/01/2014 06:36 58.5 02/01/2014 23:36 56.8 04/01/2014 00:36 55.9 05/01/2014 01:36 54.3 31/01/2014 20:36 58.7 01/01/2014 06:36 58.5 02/01/2014 23:36 56.8 04/01/2014 00:36 55.9 05/01/2014 01:36 54.2 01/01/2014 06:36 58.5 02/01/2014 23:36 56.8 04/01/2014 00:36 55.9 05/01/2014 01:36 54.2 01/01/2014 06:36 58.5 04/01/2014 00:36 55.9 05/01/2014 01:36 54.2 04/01/2014 00:36 55.9 05/01/2014 01:36 54.2 04/01/2014 00:36 55.9 05/01/2014 01:36 54.2 04/01/2014 00:36 55.9 05/01/2014 01:36 54.2 04	31/01/2014 10:21 59.9	31/01/2014 19:26 61.5		02/01/2014 06:26 57.0	03/01/2014 23:31 57.6	05/01/2014 00:36 55.5
31/01/2014 10:36 64.2 31/01/2014 19:46 19.6 31/01/2014 19:46 19.6 31/01/2014 19:46 19.6 31/01/2014 19:46 19.6 31/01/2014 10:45 19.7						
3/10/12014 10.36 50.7 310/12014 19.56 60.5 01/10/12014 05.64 55.7 02/10/12014 05.65 69.3 04/10/12014 00.00 56.8 05/10/12014 10.10 55.0 310/12014 10.10 56.9 13/10/12014 10.10 56.0 13/1	31/01/2014 10:36 64.2	31/01/2014 19:41 61.3		02/01/2014 06:41 57.0	03/01/2014 23:46 57.9	05/01/2014 00:51 55.2
31/01/2014 10:51 50.7 31/01/2014 10:56 50.0 31/01/2014 10:56 59.0 31/01/2014 10:56 59.0 31/01/2014 10:56 59.0 31/01/2014 11:06 63.2 31/01/2014 11:06 63.7 31/01/2014 11:06 63.7 31/01/2014 11:06 63.7 31/01/2014 11:06 63.7 31/01/2014 20:16 59.7 01/01/2014 06:06 56.9			01/01/2014 05:41 56.1			
3/10/12/014 11:01 66.2 31/01/2014 20:06 60.4 31/01/2014 20:06 60.4 31/01/2014 20:06 60.4 31/01/2014 20:06 60.4 31/01/2014 20:06 60.4 31/01/2014 20:01 55.9 31/01/2014 20:01 55.9 31/01/2014 20:01 55.9 31/01/2014 20:01 55.9 31/01/2014 20:01 55.8 4 01/01/2014 00:01 55.9 02/01/2014 23:01 56.7 04/01/2014 00:01 56.6 05/01/2014 01:01 56.3 05/01/2014 01:01 56.6 05/01/2014 01:01 56.2 05/01/2014 01:01 56.2 05/01/2014 01:01 56.2 05/01/2014 01:01 56.2 05/01/2014 01:01 56.2 05/01/2014 01:01 56.4 05/01/2014 01:01 56.5 05/01/2014 01:01 56.4 05/01/2014 01:01 56.4 05/01/2014 01:01 56	31/01/2014 10:51 50.7	31/01/2014 19:56 60.0		02/01/2014 06:56 59.3	04/01/2014 00:01 56.8	05/01/2014 01:06 55.0
31/01/2014 11:16 63.7 31/01/2014 20:16 59.7 01/01/2014 06:06 56.9 02/01/2014 23:16 57.2 04/01/2014 00:16 56.8 05/01/2014 01:26 54.1 01/01/2014 06:16 58.4 01/01/2014 06:16 58.4 02/01/2014 23:16 57.2 04/01/2014 00:31 56.5 05/01/2014 01:31 55.3 01/01/2014 11:31 68.8 31/01/2014 20:36 59.4 01/01/2014 06:31 56.4 01/01/2014 06:31 56.8 02/01/2014 23:31 56.8 04/01/2014 00:31 56.2 05/01/2014 01:31 54.9 02/01/2014 23:31 56.8 04/01/2014 00:31 56.4 05/01/2014 01:31 54.9 02/01/2014 23:31 56.8 04/01/2014 00:31 56.4 05/01/2014 01:31 54.9 02/01/2014 23:31 56.8 04/01/2014 00:31 56.4 05/01/2014 01:31 54.9 02/01/2014 23:31 56.8 04/01/2014 00:31 56.4 05/01/2014 01:31 54.9 02/01/2014 23:31 56.8 04/01/2014 00:41 56.4 05/01/2014 01:31 54.9 02/01/2014 23:31 56.8 04/01/2014 00:41 56.4 05/01/2014 01:31 54.9 02/01/2014 23:31 56.8 04/01/2014 00:41 56.4 05/01/2014 01:31 54.9 02/01/2014 23:31 56.8 04/01/2014 00:41 56.4 05/01/2014 01:41 54.5 05/01/2014 01:41 54.2 05/01/2014 01:41 54.5 05/01/2014 01:41 54.2 05/01/2014 01:41 54.2 05/01/2014 01:41 54.2 05/01/2014 01:41 54.2 05/01/2014 01:41 54.5 05/01/2014 01:41 54.2						
31/01/2014 11:16 65.6 31/01/2014 20:21 59.1 01/01/2014 06:16 58.4 01/01/2014 06:16 58.4 01/01/2014 06:16 58.4 01/01/2014 06:16 58.4 01/01/2014 06:16 58.4 01/01/2014 06:16 58.4 01/01/2014 06:16 58.4 01/01/2014 06:16 58.4 01/01/2014 06:16 58.4 01/01/2014 06:16 58.4 01/01/2014 06:16 58.4 01/01/2014 06:16 58.4 01/01/2014 06:16 58.4 01/01/2014 06:16 58.4 01/01/2014 06:16 58.4 01/01/2014 06:16 58.4 01/01/2014 06:16 58.4 01/01/2014 06:16 58.4 01/01/2014 06:16 58.5 05/01/2014 06:16 58.5	31/01/2014 11:06 63.7	31/01/2014 20:11 59.4		02/01/2014 23:11 56.7	04/01/2014 00:16 56.4	05/01/2014 01:21 55.3
31/01/2014 11:26 65.2 31/01/2014 20:35 58.4 01/01/2014 00:31 58.5 01/01/2014 00:31 58.6 2 01/01/2014 00:31 58.6 01/01/2014 00:31 58.6 2 01/01/2014 00:31 58.6 01/01/2014 00:31 5						
3//01/2014 11:31 68.8 3//01/2014 20:36 59.4 01/01/2014 06:26 56.5 01/01/2014 23:36 56.8 04/01/2014 00:46 55.8 05/01/2014 01:45 54.5 31/01/2014 11:41 61.8 31/01/2014 20:56 56.5 01/01/2014 06:36 56.5 01/01/2014 23:36 56.5 02/01/2014 23:36 56.7 04/01/2014 00:36 55.1 05/01/2014 01:45 54.5 31/01/2014 11:56 62.0 31/01/2014 20:56 61.7 01/01/2014 06:36 56.5 01/01/2014 23:56 56.7 01/01/2014 06:36 56.5 01/01/2014 23:56 56.7 01/01/2014 06:36 56.5 01/01/2014 23:56 56.7 01/01/2014 06:36 57.5 01/01/2014 06:36 57.3 01/01/2014 11:56 62.0 31/01/2014 21:01 60.3 01/01/2014 06:36 57.5 01/01/2014 06:36 57.3 01/01/2014 12:01 59.3 31/01/2014 21:16 58.0 01/01/2014 06:36 57.3 01/01/2014 12:16 58.0 01/01/2014 06:36 57.3 01/01/2014 12:16 58.0 01/01/2014 23:06 58.2 01/01/2014 23:06 58.2 01/01/2014 22:16 58.0 01/01/2014 23:06 58.2 01/01/2014 23:06 58.2 01/01/2014 12:16 60.0 31/01/2014 21:26 58.4 31/01/2014 21:26 58.4 31/01/2014 21:26 58.7 31/01/2014 21:26 58.5 01/01/2014 23:26 57.3 01/01/2014 23:36 56.8 01/01/2014 23:36 56.8 01/01/2014 23:36 58.3 31/01/2014 21:36 58.5 01/01/2014 23:31 59.8 31/01/2014 21:36 58.5 01/01/2014 23:31 56.9 01/01/2014 23:36 58.3 01/01/2014 21:36 59.5 01/01/2014 23:31 56.9 01/01/2014 23:31 59.9 01/01/2014 23:31 56.9 01/01/2014 23:31 56.9 01/01/2014 23:31 56.9 01/01/2014 23:31 56.9 01/01/2014 23:31 56.9 01/01/2014 23:31 56.9 01/01/2014 23:31 56.9 01/01/2014 23:36 58.7 01/01/2014 23:36 56.7 01/01/2014 23:36 56.8 01/01/2014 23:36 56.8 01/01/2014 23:36 56.8 01/01/2014 23:36 56.8 01/01/2014 23:36 56.8 01/01/2014 23:31 56.9	31/01/2014 11:21 63.7	31/01/2014 20:26 58.4		02/01/2014 23:26 56.8	04/01/2014 00:31 56.2	05/01/2014 01:36 54.0
31/01/2014 11:36 64.5 31/01/2014 20:46 58.7 31/01/2014 11:41 61.8 31/01/2014 20:46 58.7 31/01/2014 11:41 61.8 31/01/2014 20:46 58.7 31/01/2014 11:46 61.9 31/01/2014 20:51 58.5 31/01/2014 20:51 58.5 31/01/2014 20:51 58.5 31/01/2014 20:51 58.5 31/01/2014 20:51 58.5 31/01/2014 20:51 58.5 31/01/2014 20:51 58.5 31/01/2014 20:51 58.5 31/01/2014 20:51 58.5 31/01/2014 20:51 58.5 31/01/2014 20:51 58.5 31/01/2014 20:51 58.6 31/01/2014 20:31 59.8 31/01/2014 20:31 59.8 31/01/2014 20:31 59.8 31/01/2014 20:31 59.8 31/01/2014 20:31 59.8 31/01/2014 20:31 59.8 31/01/2014 20:31 59.8 31/01/2014 20:31 59.8 31/01/2014 20:31 59.9						
31/01/2014 11:46 61.9 31/01/2014 20:51 58.5 31/01/2014 20:51 58.5 31/01/2014 20:51 58.5 31/01/2014 20:51 58.5 31/01/2014 21:01 60.3 31/01/2014 21:01 60.3 31/01/2014 21:01 60.3 31/01/2014 21:01 60.3 31/01/2014 21:01 60.3 31/01/2014 21:01 60.3 31/01/2014 21:01 60.3 31/01/2014 21:01 60.3 31/01/2014 21:01 60.3 31/01/2014 21:01 60.3 31/01/2014 21:01 60.3 31/01/2014 21:01 60.3 31/01/2014 21:01 60.3 31/01/2014 21:01 60.3 31/01/2014 21:01 60.3 31/01/2014 21:01 60.0						
31/01/2014 11:51 60:2 31/01/2014 20:56 61.7 31/01/2014 20:56 61.7 31/01/2014 11:51 60:2 31/01/2014 21:01 60:3 31/01/2014 21:01 60:3 31/01/2014 21:01 60:5 5.2 31/01/2014 21:01 60:5 60:5 31/01/2014 21:01 60:5 60:5 31/01/2014 21:01 60:5 60:5 31/01/2014 21:01 60:5 60:5 31/01/2014 21:01 60:5 60:5 31/01/2014						
31/01/2014 12:01 59.3 31/01/2014 21:01 60.3 31/01/2014 21:01 60.5 65 65.3 31/01/2014 21:01 60.5 65 65.5 31/01/2014 21:01 60.5 65.6 01/01/2014 23:01 59.6 01/01/2014 21:01 65.5 01/01/2014 23:01 59.6 01/01/2014 21:01 65.5 01/01/2014 21:01 65.5 01/01/2014 23:01 59.6 01/01/2014 21:01 65.5 01/01/2014 23:01 59.6 01/01/2014 21:01 65.5 01/01/2014 23:01 59.6 01/01/2014 21:01 65.5 01/01/2014 23:01 59.6 01/01/2014 21:01 65.5 01/01/2014 23:01 59.6 01/01/2014 23:01 59.6 01/01/2014 23:01 59.6 01/01/2014 23:01 59.6 01/01/2014 23:01 59.6 01/01/2014 23:01 59.6 01/01/2014 23:01 59.6 01/01/2014 23:01 59.6 01/01/2014 23:01 59.6 01/01/2014 23:01 59.6 01/01/2014 23:01 59.6 01/01/2014 23:01 59.6 01/01/2014 23:01 59.6 01/01/2014 23:01 59.0 0	31/01/2014 11:51 60.2	31/01/2014 20:56 61.7	01/01/2014 06:46 57.6	02/01/2014 23:56 56.7	04/01/2014 01:01 55.3	05/01/2014 02:06 55.2
31/01/2014 12:01 59.7 31/01/2014 21:11 61.5 31/01/2014 21:11 61.5 31/01/2014 21:11 61.5 31/01/2014 21:11 61.5 31/01/2014 21:11 61.5 31/01/2014 21:11 61.5 31/01/2014 21:11 61.5 31/01/2014 21:11 61.5 31/01/2014 21:11 61.0 31/01/2014 21:21 61.0 31/01/2014 21:31 61.0		31/01/2014 21:01 60.3				
31/01/2014 12:11 59.6 31/01/2014 21:16 58.0 31/01/2014 21:16 58.4 01/01/2014 23:11 57.8 01/01/2014 12:16 60.1 31/01/2014 21:26 58.4 31/01/2014 12:21 65.8 31/01/2014 12:21 65.8 31/01/2014 12:21 65.8 31/01/2014 12:31 59.8 31/01/2014 12:31 59.8 31/01/2014 12:31 59.8 31/01/2014 12:31 59.8 31/01/2014 12:31 59.8 31/01/2014 12:31 59.8 31/01/2014 12:31 59.8 31/01/2014 12:31 59.8 31/01/2014 12:31 59.8 31/01/2014 12:31 59.8 31/01/2014 12:31 59.8 31/01/2014 12:31 59.8 31/01/2014 12:31 59.8 31/01/2014 12:31 59.8 31/01/2014 12:31 59.8 31/01/2014 12:31 59.8 31/01/2014 12:31 59.8 31/01/2014 12:31 59.8 31/01/2014 12:31 59.8 31/01/2014 21:31 58.2 01/01/2014 23:31 56.9 01/01/2014 23:31 56.9 01/01/2014 23:31 56.9 01/01/2014 23:31 56.9 01/01/2014 23:31 56.9 01/01/2014 00:38 56.4 04/01/2014 01:31 54.5 05/01/2014 02:31 54.8 31/01/2014 12:31 59.8 31/01/2014 21:36 59.9 01/01/2014 23:36 57.4 03/01/2014 00:36 56.6 04/01/2014 01:31 54.9 05/01/2014 02:56 56.1 03/01/2014 01:51 54.9 05/01/2014 02:56 56.1 03/01/2014 02:51 55.4 04/01/2014 01:56 55.2 05/01/2014 02:56 56.1 03/01/2014 02:51 55.4 04/01/2014 01:56 55.2 05/01/2014 03:01 54.4 03/01/2014 12:51 59.0 03/01/2014 01:55 59.0 04/01/2014 01:51 54.9 05/01/2014 03:01 55.0 03/01/2014 01:55 59.0 04/01/2014 01:56 55.2 05/01/2014 03:01 54.6 03/01/2014 01:01 55.9 04/01/2014 02:01 54.6 05/01/2014 03:01 55.0 03/01/2014 01:01 55.9 04/01/2014 02:11 54.5 05/01/2014 03:01 54.0 03/01/2014 01:16 55.1 04/01/2014 02:11 55.2 05/01/2014 03:12 54.6 03/01/2014 01:16 55.1 04/01/2014 02:15 5.2 05/01/2014 03:15 54.0 03/01/2014 01:16 55.1 04/01/2014 02:15 55.0 05/01/2014 03:31 53.9 05/01/2014 03:31 53.9 03/01/2014 01:16 55.1 04/01/2014 02:21 55.2 05/01/2014 03:31 53.9 03/01/2014 01:16 55.1 04/01/2014 02:21 55.2 05/01/2014 03:31 53.9 03/01/2014 01:16 55.1 04/01/2014 02:21 55.2 05/01/2014 03:31 53.9 03/01/2014 01:16 55.1 04/01/2014 02:21 55.2 05/01/2014 03:31 53.9 03/01/2014 01:16 55.1 04/01/2014 02:21 55.2 05/01/2014 03:31 53.9 03/01/2014 01:16 55.1 04/01/2014 02:21 55.2 05/01/2014 03:31 53.9 03/01/2014 01:16 55.1 0	31/01/2014 12:06 59.7	31/01/2014 21:11 61.5	01/01/2014 23:01 59.6	03/01/2014 00:11 56.5	04/01/2014 01:16 54.7	05/01/2014 02:21 54.4
31/01/2014 12:21 60.1 31/01/2014 21:26 58.4 31/01/2014 21:26 58.4 31/01/2014 12:26 59.7 31/01/2014 12:31 59.8 31/01/2014 12:31 59.8 31/01/2014 12:31 59.8 31/01/2014 12:31 59.8 31/01/2014 12:31 59.8 31/01/2014 12:31 59.8 31/01/2014 12:31 59.8 31/01/2014 12:31 59.8 31/01/2014 12:31 59.8 31/01/2014 12:31 59.8 31/01/2014 21:31 58.5 01/01/2014 23:31 56.9 01/01/2014 00:31 56.3 04/01/2014 01:31 55.6 05/01/2014 02:36 53.9 03/01/2014 00:36 56.4 04/01/2014 01:31 55.6 05/01/2014 02:46 54.4 04/01/2014 01:46 55.1 05/01/2014 02:46 54.4 04/01/2014 01:46 55.1 05/01/2014 02:46 54.4 04/01/2014 01:46 55.1 05/01/2014 02:46 54.4 04/01/2014 01:46 55.2 05/01/2014 02:46 54.4 04/01/2014 01:46 55.2 05/01/2014 02:46 54.4 04/01/2014 01:56 55.2 05/01/2014 02:56 56.8 04/01/2014 01:56 55.2 05/01/2014 02:56 56.1 04/01/2014 01:56 55.2 05/01/2014 02:56 56.1 04/01/2014 01:56 55.2 05/01/2014 03:06 55.0 04/01/2014 01:56 55.2 05/01/2014 03:06 55.0 04/01/2014 02:01 54.6 05/01/2014 03:06 55.0 04/01/2014 02:01 54.6 05/01/2014 03:01 55.4 04/01/2014 02:01 54.6 05/01/2014 03:01 55.4 04/01/2014 02:01 54.6 05/01/2014 03:01 55.0 04/01/2014 02:01 54.6 05/01/2014 03:01 55.0 04/01/2014 02:01 54.6 05/01/2014 03:01 55.0 04/01/2014 02:01 54.6 05/01/2014 03:01 55.0 04/01/2014 02:01 54.6 05/01/2014 03:01 55.0 04/01/2014 02:01 54.6 05/01/2014 03:01 55.0 04/01/2014 02:01 54.6 05/01/2014 03:01 55.0 04/01/2014 02:01 54.6 05/01/2014 03:01 55.0 04/01/2014 02:01 55.0 05/01/2014 03:01 55.0		31/01/2014 21:16 58.0		03/01/2014 00:16 57.1	04/01/2014 01:21 54.8	
31/01/2014 12:36 58.7 31/01/2014 21:31 59.8 31/01/2014 21:36 58.5 01/01/2014 23:32 65 7.3 03/01/2014 00:31 56.3 04/01/2014 01:36 54.5 05/01/2014 02:41 53.8 31/01/2014 12:31 59.8 31/01/2014 21:36 58.5 01/01/2014 23:31 56.9 01/01/2014 23:31 56.9 01/01/2014 23:31 56.9 01/01/2014 23:31 56.9 01/01/2014 23:31 56.9 01/01/2014 23:31 56.9 01/01/2014 23:31 56.9 01/01/2014 00:31 56.3 04/01/2014 01:36 54.5 05/01/2014 02:46 54.4 03/01/2014 00:31 56.3 03/01/2014 00:31 56.3 03/01/2014 00:31 56.3 03/01/2014 01:31 54.5 05/01/2014 02:45 54.8 03/01/2014 00:31 56.3 03/01/2014 00:31 56.3 03/01/2014 00:31 56.3 04/01/2014 01:31 54.5 05/01/2014 02:45 54.8 03/01/2014 00:31 56.3 03/01/2014 00:31 56.3 03/01/2014 00:31 56.4 04/01/2014 01:46 55.1 05/01/2014 02:45 54.8 03/01/2014 00:31 55.4 04/01/2014 01:51 54.9 05/01/2014 02:55 56.1 03/01/2014 00:55 55.4 04/01/2014 01:56 55.2 05/01/2014 03:01 54.4 03/01/2014 12:51 59.0 03/01/2014 01:55 59.0 03/01/2014 01:01 55.9 04/01/2014 02:01 54.6 05/01/2014 03:01 55.0 03/01/2014 01:01 55.9 04/01/2014 02:01 54.6 05/01/2014 03:01 54.4 03/01/2014 13:01 59.6 31/01/2014 22:16 57.5 02/01/2014 00:01 56.2 03/01/2014 01:16 55.1 04/01/2014 02:15 5.2 05/01/2014 03:26 54.0 31/01/2014 13:16 61.2 31/01/2014 22:21 57.0 02/01/2014 00:16 56.0 03/01/2014 01:21 55.0 04/01/2014 02:21 55.2 05/01/2014 03:31 55.9 05/01/2014 03:31 55.9 05/01/2014 03:31 55.9 05/01/2014 03:31 55.9 05/01/2014 03:31 55.9 05/01/2014 03:31 55.9 05/01/2014 03:31 55.9 05/01/2014 03:31 55.0 05/01/2014 03:31 55.9			01/01/2014 23:16 60.0			
31/01/2014 12:36 59.3 31/01/2014 21:41 58.2 31/01/2014 21:41 58.2 31/01/2014 21:41 58.2 31/01/2014 21:41 58.2 31/01/2014 21:41 58.2 31/01/2014 21:41 59.5 31/01/2014 21:41 59.5 31/01/2014 21:45 59.9 31/01/2014 21:45 59.9 31/01/2014 21:56 59.9 31/01/2014 31:31 59.6 59.9 31/01/2014 31:31 59.6 59.9 31/01/2014 31:31 59.6 59.9 31/01/2014 31:31 59.6 59.9 31/01/2014 31:31 59.6 59.9 31/01/2014 31:31 59.6 59.9 31/01/2014 31:31 59.6 59.9 31/01/2014 31:31 59.6 59.9 31/01/2014 31:31 59.6 59.9 31/01/2014 31:31 59.6 59.9 31/01/2014 31:31 59.6 59.9 31/01/2014 31:31 59.6 59.9 31/01/2014 31:31 59.6 59.9 31/01/2014 31:31 59.6 59.9 31/01/2014 31:31 59.6 59.9 31/01/2014 31:31 59.6 59.9 31/01/2014 31:31 59.0 59.0 31/01/2014 31:31 59.0 59.0 31/01/2014 31:31 59.0 59.0 31/01/2014 31:31 59.0 59.0 31/01/2014 31:31 59.0 59.0 31/01/2014 31:31 59.0 59.0 31/01/2014 31:31 59.0 59.0 31/01/2014 31:31 59.0 59.0 31/01/2014 31:31 59.0 59.0 31/01/2014 31:31 59.0 59.0 31/01/2014 31:31 59.0 59.0 31/01/2014 31:31 59.0 59.0 31/01/2014 31:31 59.0 59.0 31/01/2014 31:31 59.0 59.0 31/01/2014 31:31 59.0 59.0 31/01/2014 31:31 59.0 59.0 31/01/2014 31:31 59.0 59.0 31/01/2014 31:31 59.0 59.0 31/01/2014 31:31 59.0 59.0 3	31/01/2014 12:26 59.7	31/01/2014 21:31 59.3		03/01/2014 00:31 56.3	04/01/2014 01:36 54.5	05/01/2014 02:41 53.8
31/01/2014 12:46 59.5 31/01/2014 21:51 59.0 05/01/2014 23:36 57.4 01/01/2014 12:46 59.5 31/01/2014 21:51 59.9 01/01/2014 23:46 56.8 01/01/2014 00:56 55.4 04/01/2014 01:51 54.9 05/01/2014 02:55 56.1 03/01/2014 00:56 55.4 04/01/2014 01:51 54.9 05/01/2014 02:01 54.6 03/01/2014 02:01 55.4 04/01/2014 02:01 54.6 05/01/2014 03:06 55.0 03/01/2014 00:56 55.4 04/01/2014 02:01 54.6 05/01/2014 03:06 55.0 03/01/2014 01:05 55.0 04/01/2014 02:01 54.6 05/01/2014 03:06 55.0 03/01/2014 01:01 55.9 04/01/2014 02:01 54.6 05/01/2014 03:01 55.0 03/01/2014 01:01 55.9 04/01/2014 02:01 54.6 05/01/2014 03:01 56.0 03/01/2014 01:01 55.1 04/01/2014 02:11 54.5 05/01/2014 03:01 54.6 03/01/2014 01:01 55.1 04/01/2014 02:11 54.5 05/01/2014 03:01 54.6 03/01/2014 01:01 55.1 04/01/2014 02:11 54.5 05/01/2014 03:01 54.6 03/01/2014 01:01 55.1 04/01/2014 02:11 54.5 05/01/2014 03:01 54.6 03/01/2014 01:01 55.1 04/01/2014 02:11 55.2 05/01/2014 03:01 54.6 03/01/2014 01:01 55.1 04/01/2014 02:21 55.2 05/01/2014 03:02 54.0 03/01/2014 01:01 55.1 04/01/2014 02:21 55.2 05/01/2014 03:03 54.0 03/01/2014 01:01 55.1 04/01/2014 02:21 55.2 05/01/2014 03:31 53.9 05/01/2014 01:01 55.0 03/01/2014 01:01 55.1 04/01/2014 02:21 55.2 05/01/2014 03:31 53.9 05/01/2014 01:01 55.0 03/01/2014 01:01 55.1 04/01/2014 02:21 55.2 05/01/2014 03:31 53.9 05/01/2014 01:01 55.0 03/01/2014 01:01 55.0 03/01/2014 01:01 55.1 04/01/2014 02:21 55.2 05/01/2014 03:31 53.9 05/01/2014 01:01 55.0 03/01/2014 01:01 55.0			01/01/2014 23:31 56.9			
31/01/2014 12:51 59.5 31/01/2014 21:56 59.9 31/01/2014 22:01 58.9 31/01/2014 22:01 58.9 31/01/2014 22:01 58.9 31/01/2014 22:01 58.9 31/01/2014 22:01 58.9 31/01/2014 32:01 58.9 31/01/2014 32:01 58.9 31/01/2014 32:01 58.9 31/01/2014 32:01 58.9 31/01/2014 32:01 58.9 31/01/2014 32:01 58.9 31/01/2014 32:01 58.9 31/01/2014 32:01 58.9 31/01/2014 32:01 58.9 31/01/2014 32:01 58.9 31/01/2014 32:01 58.9 31/01/2014 32:01 58.9 31/01/2014 32:01 58.9 31/01/2014 32:01 58.9 31/01/2014 32:01 58.9 31/01/2014 32:01 58.9 31/01/2014 32:01 58.9 31/01/2014 32:01 57.9	31/01/2014 12:41 59.8	31/01/2014 21:46 60.7		03/01/2014 00:46 55.6	04/01/2014 01:51 54.9	05/01/2014 02:56 56.1
31/01/2014 12:56 59.0 31/01/2014 22:01 58.9 01/01/2014 23:51 56.6 03/01/2014 01:01 55.9 04/01/2014 02:06 54.4 05/01/2014 03:11 56.0 31/01/2014 13:01 59.2 31/01/2014 13:01 59.2 31/01/2014 13:01 59.7 31/01/2014 13:01 59.6 31/01/2014 22:16 57.5 02/01/2014 00:01 56.8 02/01/2014 01:01 55.1 04/01/2014 02:16 55.1 05/01/2014 03:15 54.6 31/01/2014 13:11 59.6 31/01/2014 22:16 57.5 02/01/2014 00:01 56.2 03/01/2014 01:11 55.1 04/01/2014 02:21 55.2 05/01/2014 03:25 54.0 31/01/2014 13:21 66.1.2 31/01/2014 22:21 57.0 02/01/2014 00:16 56.2 03/01/2014 01:21 55.0 04/01/2014 02:26 54.5 05/01/2014 03:31 53.9 05/01/2014 03:31 53.9 05/01/2014 03:31 55.9 04/01/2014 02:26 54.5 05/01/2014 03:31 53.9 05/01/2014 03:31 55.9 04/01/2014 02:26 54.5 05/01/2014 03:31 53.9 05/01/2014 03:31 54.0 03/01/2014 01:21 55.0 04/01/2014 02:26 54.5 05/01/2014 03:31 53.9 05/01/2014 03:31 53.9 05/01/2014 03:31 54.0 03/01/2014 01:21 55.0 04/01/2014 02:21 57.0 05/01/2014 03:31 53.9 05/01/2014 03:31 54.0 03/01/2014 01:21 55.0 04/01/2014 02:21 57.0 05/01/2014 03:31 53.9 05/01/2014 03:31 54.0 03/01/2014 01:21 55.0 04/01/2014 02:21 57.0 05/01/2014 03:31 53.9 05/01/2014 03:31 54.0 03/01/2014 01:21 55.0 04/01/2014 02:21 57.0 05/01/2014 03:31 53.9 05/01/2014 03:31 54.0 03/01/2014 01:21 55.0 04/01/2014 02:21 57.0 05/01/2014 03:31 54.0 03/01/2014 01:21 55.0 04/01/2014 02:21 57.0 05/01/2014 03:31 53.9 05/01/2014 03:31 54.0 03/01/2014 01:21 55.0 04/01/2014 02:21 57.0 05/01/2014 03:31 54.0 03/01/2014 01:21 55.0 04/01/2014 02:21 57.0 05/01/2014 03:31 54.0 03/01/2014 01:21 55.0 04/01/2014 02:21 57.0 05/01/2014 03:31 54.0 03/01/2014 01:21 55.0 04/01/2014 02:21 57.0 05/01/2014 03:31 53.9 05/01/2014 01:21 55.0 04/01/2014 02:21 57.0 05/01/2014 03:31 54.0 03/01/2014 01:21 55.0 04/01/2014 02:21 57.0 05/01/2014 03:31 54.0 03/01/2014 01:21 55.0 04/01/2014 02:21 57.0 05/01/2014 03:31 54.0 03/01/2014 01:21 55.0 03/01/2014 01:21 55.0 03/01/2014 01:21 55.0 04/01/2014 02:21 57.0 05/01/2014 03:31 54.0 03/01/2014 01:21 55.0 03/01/2014 01:21 55.0 03/01/2014 01:21 55.0 03/01/2014 01:21 55.			01/01/2014 23:46 56.8			
31/01/2014 13:01 59.2 31/01/2014 22:16 57.5 31/01/2014 02:11 57.9 02/01/2014 00:01 56.8 03/01/2014 01:11 55.2 04/01/2014 02:11 54.5 05/01/2014 03:21 54.6 03/01/2014 01:11 55.2 04/01/2014 02:21 55.2 05/01/2014 03:25 54.0 03/01/2014 01:15 55.0 04/01/2014 02:21 55.2 05/01/2014 03:25 54.0 03/01/2014 01:15 55.0 04/01/2014 02:21 55.0 05/01/2014 03:25 54.0 03/01/2014 01:21 55.0 04/01/2014 02:26 54.5 05/01/2014 03:25 54.0 03/01/2014 13:21 61.0 31/01/2014 13:21 61.0 31/01/2014 01:21 55.0 04/01/2014 02:26 54.5 05/01/2014 03:25 54.0 03/01/2014 01:21 55.0 04/01/2014 02:26 54.5 05/01/2014 03:25 54.0 03/01/2014 01:21 55.0 04/01/2014 02:26 54.5 05/01/2014 03:25 54.0 03/01/2014 01:21 55.0 04/01/2014 02:21 55.0 05/01/2014 03:25 54.0 03/01/2014 01:21 55.0 04/01/2014 02:21 55.0 05/01/2014 03:25 54.0 03/01/2014 01:21 55.0 04/01/2014 02:21 55.0 05/01/2014 03:25 54.0 03/01/2014 01:21 55.0 04/01/2014 02:21 55.0 05/01/2014 03:25 54.0 03/01/2014 01:21 55.0 04/01/2014 02:21 55.0 05/01/2014 03:25 54.0 03/01/2014 01:21 55.0 04/01/2014 02:21 55.0 05/01/2014 03:25 54.0 03/01/2014 01:21 55.0 04/01/2014 02:21 55.0 05/01/2014 03:25 54.0 03/01/2014 01:21 55.0 04/01/2014 02:21 55.0 05/01/2014 03:25 54.0 03/01/2014 01:21 55.0 04/01/2014 02:21 55.0 05/01/2014 03:25 54.0 03/01/2014 01:21 55.0 04/01/2014 02:21 55.0 05/01/2014 03:25 54.0 03/01/2014 01:21 55.0 04/01/2014 02:21 55.0 05/01/2014 03:21 55.0	31/01/2014 12:56 59.0	31/01/2014 22:01 58.9		03/01/2014 01:01 55.9	04/01/2014 02:06 54.4	05/01/2014 03:11 56.0
31/01/2014 13:11 59.6 31/01/2014 22:16 57.5 02/01/2014 00:06 57.0 03/01/2014 01:16 55.1 04/01/2014 02:21 55.2 05/01/2014 03:26 54.0 03/01/2014 13:16 61.2 31/01/2014 22:21 57.0 02/01/2014 00:11 56.2 03/01/2014 01:21 55.0 04/01/2014 02:26 54.5 05/01/2014 03:31 53.9 03/01/2014 13:21 61 0 31/01/2014 22:26 60.9 02/01/2014 00:16 56.0 03/01/2014 01:26 55.9 04/01/2014 02:26 54.5 05/01/2014 03:31 53.9 03/01/2014 01:26 55.9 04/01/2014 02:26 54.5 05/01/2014 03:38 54.0 03/01/2014 03:26 54.0			02/01/2014 00:01 56.8			
31/01/2014 13:31 61 0 31/01/2014 22:36 60 9 02/01/2014 00:16 56.0 03/01/2014 01:26 55.9 04/01/2014 02:26 34.5 05/01/2014 02:36 54.0	31/01/2014 13:11 59.6	31/01/2014 22:16 57.5		03/01/2014 01:16 55.1	04/01/2014 02:21 55.2	05/01/2014 03:26 54.0
UZ/01/2014 00:21 56.5			02/01/2014 00:16 56.0			
			02/01/2014 00:21 56.5	1	I	I

Continuous Noise Monitoring 05/01/2014 03:41 53.9	06/01/2014 04:46 54.0	07/01/2014 05:51 56.1	08/01/2014 06:56 48.9	10/01/2014 00:01 57.9	11/01/2014 01:06 55.4
05/01/2014 03:46 54.5	06/01/2014 04:51 54.1	07/01/2014 05:56 57.7	08/01/2014 23:01 57.2	10/01/2014 00:06 57.5	11/01/2014 01:11 55.6
05/01/2014 03:51 53.8	06/01/2014 04:56 54.2	07/01/2014 06:01 56.2	08/01/2014 23:06 56.7	10/01/2014 00:11 56.3	11/01/2014 01:16 55.7
05/01/2014 03:56 54.4	06/01/2014 05:01 53.9	07/01/2014 06:06 57.4	08/01/2014 23:11 57.2	10/01/2014 00:16 56.1	11/01/2014 01:21 55.3
05/01/2014 04:01 54.4	06/01/2014 05:06 55.1	07/01/2014 06:11 56.5	08/01/2014 23:16 56.7	10/01/2014 00:21 56.2	11/01/2014 01:26 55.6
05/01/2014 04:06 54.9	06/01/2014 05:11 54.9	07/01/2014 06:16 56.5	08/01/2014 23:21 57.1	10/01/2014 00:26 57.9	11/01/2014 01:31 55.1
05/01/2014 04:11 57.7	06/01/2014 05:16 55.6	07/01/2014 06:21 56.7	08/01/2014 23:26 56.8	10/01/2014 00:31 57.5	11/01/2014 01:36 56.7
05/01/2014 04:16 53.9	06/01/2014 05:21 54.4	07/01/2014 06:26 56.9	08/01/2014 23:31 56.6	10/01/2014 00:36 60.1	11/01/2014 01:41 55.9
05/01/2014 04:21 54.4	06/01/2014 05:26 55.0	07/01/2014 06:31 57.1	08/01/2014 23:36 56.5	10/01/2014 00:41 53.9	11/01/2014 01:46 56.7
05/01/2014 04:26 53.9	06/01/2014 05:31 55.2	07/01/2014 06:36 57.0	08/01/2014 23:41 60.3	10/01/2014 00:46 56.9	11/01/2014 01:51 56.0
05/01/2014 04:31 54.0	06/01/2014 05:36 56.0	07/01/2014 06:41 57.4	08/01/2014 23:46 58.8	10/01/2014 00:51 55.4	11/01/2014 01:56 55.9
05/01/2014 04:36 53.8	06/01/2014 05:41 55.2	07/01/2014 06:46 57.6	08/01/2014 23:51 60.1	10/01/2014 00:56 55.9	11/01/2014 02:01 55.8
05/01/2014 04:41 54.1	06/01/2014 05:46 55.9	07/01/2014 06:51 59.2	08/01/2014 23:56 68.5	10/01/2014 01:01 55.8	11/01/2014 02:06 55.7
05/01/2014 04:46 54.0	06/01/2014 05:51 56.6	07/01/2014 06:56 59.5	09/01/2014 00:01 56.3	10/01/2014 01:06 55.1	11/01/2014 02:11 55.8
05/01/2014 04:51 53.9	06/01/2014 05:56 55.8	07/01/2014 23:01 57.4	09/01/2014 00:06 55.8	10/01/2014 01:11 54.9	11/01/2014 02:16 55.6
05/01/2014 04:56 54.4	06/01/2014 06:01 55.4	07/01/2014 23:06 56.8	09/01/2014 00:11 56.1	10/01/2014 01:16 54.4	11/01/2014 02:21 56.4
05/01/2014 05:01 54.3	06/01/2014 06:06 57.2	07/01/2014 23:11 56.4	09/01/2014 00:16 55.6	10/01/2014 01:21 55.9	11/01/2014 02:26 55.1
05/01/2014 05:06 54.1	06/01/2014 06:11 58.0	07/01/2014 23:16 57.1	09/01/2014 00:21 55.9 09/01/2014 00:26 54.9	10/01/2014 01:26 55.0 10/01/2014 01:31 57.7	11/01/2014 02:31 54.8
05/01/2014 05:11 54.1 05/01/2014 05:16 56.3	06/01/2014 06:16 56.8 06/01/2014 06:21 56.4	07/01/2014 23:21 57.0 07/01/2014 23:26 57.4	09/01/2014 00:26 54:9	10/01/2014 01:36 55.2	11/01/2014 02:36 54.7 11/01/2014 02:41 54.7
05/01/2014 05:21 54.4	06/01/2014 06:26 56.6	07/01/2014 23:31 56.7	09/01/2014 00:36 55.7	10/01/2014 01:41 55.1	11/01/2014 02:46 55.6
05/01/2014 05:26 56.6	06/01/2014 06:31 56.9	07/01/2014 23:36 55.9	09/01/2014 00:41 54.6	10/01/2014 01:46 56.5	11/01/2014 02:51 55.0
05/01/2014 05:31 56.0	06/01/2014 06:36 56.9	07/01/2014 23:41 60.2	09/01/2014 00:46 55.3	10/01/2014 01:51 57.4	11/01/2014 02:56 54.5
05/01/2014 05:36 56.0	06/01/2014 06:41 57.5	07/01/2014 23:46 56.5	09/01/2014 00:51 54.9	10/01/2014 01:56 55.7	11/01/2014 03:01 54.9
05/01/2014 05:41 55.4	06/01/2014 06:46 57.3	07/01/2014 23:51 57.7	09/01/2014 00:56 55.0	10/01/2014 02:01 57.7	11/01/2014 03:06 54.4
05/01/2014 05:46 55.7	06/01/2014 06:51 59.3	07/01/2014 23:56 55.5	09/01/2014 01:01 54.2	10/01/2014 02:06 55.8	11/01/2014 03:11 54.9
05/01/2014 05:51 56.1	06/01/2014 06:56 59.3	08/01/2014 00:01 55.7	09/01/2014 01:06 56.3	10/01/2014 02:11 57.3	11/01/2014 03:16 54.4
05/01/2014 05:56 56.8	06/01/2014 23:01 57.6	08/01/2014 00:06 55.2	09/01/2014 01:11 55.0	10/01/2014 02:16 57.6	11/01/2014 03:21 55.0
05/01/2014 06:01 55.5	06/01/2014 23:06 57.4	08/01/2014 00:11 54.8	09/01/2014 01:16 54.1	10/01/2014 02:21 55.8	11/01/2014 03:26 54.9
05/01/2014 06:06 56.2	06/01/2014 23:11 57.3	08/01/2014 00:16 55.4	09/01/2014 01:21 54.7	10/01/2014 02:26 55.0	11/01/2014 03:31 55.3
05/01/2014 06:11 56.0	06/01/2014 23:16 56.6	08/01/2014 00:21 56.2	09/01/2014 01:26 54.3	10/01/2014 02:31 55.5	11/01/2014 03:36 54.8
05/01/2014 06:16 55.4	06/01/2014 23:21 56.9	08/01/2014 00:26 55.2	09/01/2014 01:31 54.0	10/01/2014 02:36 54.1	11/01/2014 03:41 54.7
05/01/2014 06:21 55.4	06/01/2014 23:26 57.4	08/01/2014 00:31 54.8	09/01/2014 01:36 54.0	10/01/2014 02:41 54.5	11/01/2014 03:46 54.5
05/01/2014 06:26 55.5	06/01/2014 23:31 56.9	08/01/2014 00:36 54.6	09/01/2014 01:41 53.3	10/01/2014 02:46 54.9	11/01/2014 03:51 54.9
05/01/2014 06:31 55.0	06/01/2014 23:36 56.8	08/01/2014 00:41 54.1	09/01/2014 01:46 53.8	10/01/2014 02:51 54.7	11/01/2014 03:56 54.9
05/01/2014 06:36 55.3	06/01/2014 23:41 56.7	08/01/2014 00:46 54.2	09/01/2014 01:51 53.9	10/01/2014 02:56 54.4	11/01/2014 04:01 54.5
05/01/2014 06:41 55.6	06/01/2014 23:46 56.5	08/01/2014 00:51 55.4	09/01/2014 01:56 53.6	10/01/2014 03:01 54.3	11/01/2014 04:06 54.7
05/01/2014 06:46 56.3	06/01/2014 23:51 56.3	08/01/2014 00:56 58.2	09/01/2014 02:01 53.2	10/01/2014 03:06 55.6	11/01/2014 04:11 54.7
05/01/2014 06:51 59.5	06/01/2014 23:56 56.3	08/01/2014 01:01 54.6	09/01/2014 02:06 53.2	10/01/2014 03:11 58.1	11/01/2014 04:16 54.7
05/01/2014 06:56 58.3	07/01/2014 00:01 56.2	08/01/2014 01:06 54.6	09/01/2014 02:11 53.3	10/01/2014 03:16 54.3	11/01/2014 04:21 54.9
05/01/2014 23:01 57.3	07/01/2014 00:06 55.5	08/01/2014 01:11 54.4	09/01/2014 02:16 53.8	10/01/2014 03:21 54.8	11/01/2014 04:26 55.3
05/01/2014 23:06 57.5	07/01/2014 00:11 56.0	08/01/2014 01:16 54.3	09/01/2014 02:21 53.1	10/01/2014 03:26 55.7	11/01/2014 04:31 54.1
05/01/2014 23:11 57.6	07/01/2014 00:16 54.9	08/01/2014 01:21 54.6	09/01/2014 02:26 53.6	10/01/2014 03:31 54.3	11/01/2014 04:36 54.1
05/01/2014 23:16 57.4	07/01/2014 00:21 55.6	08/01/2014 01:26 53.6	09/01/2014 02:31 53.4	10/01/2014 03:36 54.4	11/01/2014 04:41 54.6
05/01/2014 23:21 57.8	07/01/2014 00:26 55.1	08/01/2014 01:31 54.3	09/01/2014 02:36 53.0	10/01/2014 03:41 54.1	11/01/2014 04:46 54.7
05/01/2014 23:26 57.6	07/01/2014 00:31 55.2	08/01/2014 01:36 53.4	09/01/2014 02:41 53.7	10/01/2014 03:46 54.4	11/01/2014 04:51 54.4
05/01/2014 23:31 57.2	07/01/2014 00:36 55.3	08/01/2014 01:41 53.5	09/01/2014 02:46 53.3	10/01/2014 03:51 54.5	11/01/2014 04:56 54.7
05/01/2014 23:36 56.4	07/01/2014 00:41 55.4	08/01/2014 01:46 54.4	09/01/2014 02:51 52.9	10/01/2014 03:56 54.2	11/01/2014 05:01 54.6
05/01/2014 23:41 57.0	07/01/2014 00:46 55.7	08/01/2014 01:51 53.8	09/01/2014 02:56 53.4	10/01/2014 04:01 54.3	11/01/2014 05:06 54.7
05/01/2014 23:46 56.6	07/01/2014 00:51 55.0	08/01/2014 01:56 55.9	09/01/2014 03:01 53.6	10/01/2014 04:06 54.2	11/01/2014 05:11 55.4
05/01/2014 23:51 56.2	07/01/2014 00:56 55.1	08/01/2014 02:01 56.4	09/01/2014 03:06 54.1	10/01/2014 04:11 54.2	11/01/2014 05:16 56.3
05/01/2014 23:56 56.4	07/01/2014 01:01 55.5	08/01/2014 02:06 53.2	09/01/2014 03:11 54.1	10/01/2014 04:16 54.8	11/01/2014 05:21 55.6
06/01/2014 00:01 55.7	07/01/2014 01:06 56.5	08/01/2014 02:11 53.7	09/01/2014 03:16 53.7	10/01/2014 04:21 55.1	11/01/2014 05:26 55.0
06/01/2014 00:06 56.5	07/01/2014 01:11 54.8	08/01/2014 02:16 55.7	09/01/2014 03:21 54.3	10/01/2014 04:26 54.9	11/01/2014 05:31 55.8
06/01/2014 00:11 55.4	07/01/2014 01:16 54.7	08/01/2014 02:21 53.4	09/01/2014 03:26 53.1	10/01/2014 04:31 55.1	11/01/2014 05:36 55.2
06/01/2014 00:16 56.4	07/01/2014 01:21 54.8	08/01/2014 02:26 53.9	09/01/2014 03:31 53.4	10/01/2014 04:36 54.4	11/01/2014 05:41 54.7
06/01/2014 00:21 57.4	07/01/2014 01:26 54.4	08/01/2014 02:31 54.2	09/01/2014 03:36 53.2	10/01/2014 04:41 54.3	11/01/2014 05:46 55.0
06/01/2014 00:26 58.0	07/01/2014 01:31 54.2	08/01/2014 02:36 54.2	09/01/2014 03:41 53.6	10/01/2014 04:46 55.1	11/01/2014 05:51 55.2
06/01/2014 00:31 55.6	07/01/2014 01:36 54.2	08/01/2014 02:41 54.0	09/01/2014 03:46 54.7	10/01/2014 04:51 54.7	11/01/2014 05:56 55.4
06/01/2014 00:36 55.1	07/01/2014 01:41 53.6	08/01/2014 02:46 53.4	09/01/2014 03:51 53.9	10/01/2014 04:56 54.3	11/01/2014 06:01 55.8
06/01/2014 00:41 55.0	07/01/2014 01:46 54.4	08/01/2014 02:51 53.2	09/01/2014 03:56 54.1	10/01/2014 05:01 54.2	11/01/2014 06:06 56.1
06/01/2014 00:46 54.9	07/01/2014 01:51 54.7	08/01/2014 02:56 53.5	09/01/2014 04:01 53.4	10/01/2014 05:06 54.5	11/01/2014 06:11 56.2
06/01/2014 00:51 54.6	07/01/2014 01:56 54.3	08/01/2014 03:01 53.0	09/01/2014 04:06 55.4	10/01/2014 05:11 50.9	11/01/2014 06:16 56.8
06/01/2014 00:56 54.9	07/01/2014 02:01 54.6	08/01/2014 03:06 54.5	09/01/2014 04:11 54.0	10/01/2014 05:16 54.6	11/01/2014 06:21 56.2
06/01/2014 01:01 54.7	07/01/2014 02:06 55.0	08/01/2014 03:11 53.7	09/01/2014 04:16 53.6	10/01/2014 05:21 55.0	11/01/2014 06:26 56.9
06/01/2014 01:06 55.4	07/01/2014 02:11 55.4	08/01/2014 03:16 53.9	09/01/2014 04:21 54.3	10/01/2014 05:26 54.7	11/01/2014 06:31 57.4
06/01/2014 01:11 54.4	07/01/2014 02:16 55.7	08/01/2014 03:21 53.2	09/01/2014 04:26 53.8	10/01/2014 05:31 56.7	11/01/2014 06:36 57.5
06/01/2014 01:16 54.3 06/01/2014 01:21 54.1	07/01/2014 02:21 54.8 07/01/2014 02:26 54.6	08/01/2014 03:26 53.0	09/01/2014 04:31 53.9 09/01/2014 04:36 53.3	10/01/2014 05:36 56.0	11/01/2014 06:41 56.6 11/01/2014 06:46 57.0
06/01/2014 01:26 53.9	07/01/2014 02:31 55.0	08/01/2014 03:31 53.0 08/01/2014 03:36 53.2	09/01/2014 04:41 53.3	10/01/2014 05:41 56.4 10/01/2014 05:46 56.2	11/01/2014 06:51 58.1
06/01/2014 01:31 53.7	07/01/2014 02:36 54.6	08/01/2014 03:41 53.3	09/01/2014 04:46 53.3	10/01/2014 05:51 60.0	11/01/2014 06:56 58.4
06/01/2014 01:36 53.3	07/01/2014 02:41 54.5	08/01/2014 03:46 53.7	09/01/2014 04:51 54.0	10/01/2014 05:56 55.8	11/01/2014 23:01 59.9
06/01/2014 01:41 52.6	07/01/2014 02:46 54.4	08/01/2014 03:51 53.6	09/01/2014 04:56 53.8	10/01/2014 06:01 56.1	11/01/2014 23:06 59.4
06/01/2014 01:46 53.5	07/01/2014 02:51 54.6	08/01/2014 03:56 53.4	09/01/2014 05:01 53.6	10/01/2014 06:06 56.5	11/01/2014 23:11 58.3
06/01/2014 01:51 55.1	07/01/2014 02:56 54.8	08/01/2014 04:01 53.6	09/01/2014 05:06 53.3	10/01/2014 06:11 56.4	11/01/2014 23:16 58.3
06/01/2014 01:56 54.8	07/01/2014 03:01 53.8	08/01/2014 04:06 53.6	09/01/2014 05:11 54.3	10/01/2014 06:16 58.8	11/01/2014 23:21 58.4
06/01/2014 02:01 53.8	07/01/2014 03:06 55.3	08/01/2014 04:11 53.7	09/01/2014 05:16 53.8	10/01/2014 06:21 57.2	11/01/2014 23:26 58.1
06/01/2014 02:06 53.1	07/01/2014 03:11 53.4	08/01/2014 04:16 55.1	09/01/2014 05:21 55.4	10/01/2014 06:26 57.4	11/01/2014 23:31 58.6
06/01/2014 02:11 53.7	07/01/2014 03:16 53.7	08/01/2014 04:21 54.3	09/01/2014 05:26 54.7	10/01/2014 06:31 57.6	11/01/2014 23:36 58.4
06/01/2014 02:16 53.5	07/01/2014 03:21 54.0	08/01/2014 04:26 54.0	09/01/2014 05:31 55.3	10/01/2014 06:36 57.1	11/01/2014 23:41 57.3
06/01/2014 02:21 53.7	07/01/2014 03:26 54.1	08/01/2014 04:31 53.6	09/01/2014 05:36 54.4	10/01/2014 06:41 58.0	11/01/2014 23:46 57.2
06/01/2014 02:26 53.7	07/01/2014 03:31 53.5	08/01/2014 04:36 53.7	09/01/2014 05:41 56.1	10/01/2014 06:46 58.2	11/01/2014 23:51 57.2
06/01/2014 02:31 53.7	07/01/2014 03:36 53.7	08/01/2014 04:41 59.3	09/01/2014 05:46 54.9	10/01/2014 06:51 58.7	11/01/2014 23:56 57.0
06/01/2014 02:36 53.9	07/01/2014 03:41 54.1	08/01/2014 04:46 54.7	09/01/2014 05:51 55.4	10/01/2014 06:56 58.5	12/01/2014 00:01 56.9
06/01/2014 02:41 53.8	07/01/2014 03:46 54.5	08/01/2014 04:51 56.5	09/01/2014 05:56 56.7	10/01/2014 23:01 58.7	12/01/2014 00:06 56.8
06/01/2014 02:46 53.8	07/01/2014 03:51 53.5	08/01/2014 04:56 54.6	09/01/2014 06:01 55.2	10/01/2014 23:06 58.9	12/01/2014 00:11 56.5
06/01/2014 02:51 53.4	07/01/2014 03:56 54.4	08/01/2014 05:01 54.5	09/01/2014 06:06 56.1	10/01/2014 23:11 59.0	12/01/2014 00:16 57.0
06/01/2014 02:56 53.4	07/01/2014 04:01 54.1	08/01/2014 05:06 54.3	09/01/2014 06:11 57.6	10/01/2014 23:16 59.2	12/01/2014 00:21 56.6
06/01/2014 03:01 53.5	07/01/2014 04:06 55.2	08/01/2014 05:11 54.6	09/01/2014 06:16 56.5	10/01/2014 23:21 58.4	12/01/2014 00:26 56.3
06/01/2014 03:06 53.5	07/01/2014 04:11 54.6	08/01/2014 05:16 55.7	09/01/2014 06:21 56.2	10/01/2014 23:26 58.0	12/01/2014 00:31 55.7
06/01/2014 03:11 53.2	07/01/2014 04:16 54.8	08/01/2014 05:21 54.9	09/01/2014 06:26 56.6	10/01/2014 23:31 57.8	12/01/2014 00:36 55.9
06/01/2014 03:16 53.1	07/01/2014 04:21 54.1	08/01/2014 05:26 54.8	09/01/2014 06:31 57.1	10/01/2014 23:36 57.7	12/01/2014 00:41 55.3
06/01/2014 03:21 54.1	07/01/2014 04:26 54.5	08/01/2014 05:31 55.1	09/01/2014 06:36 57.4	10/01/2014 23:41 58.4	12/01/2014 00:46 55.3
06/01/2014 03:26 53.6	07/01/2014 04:31 54.8	08/01/2014 05:36 54.5	09/01/2014 06:41 57.8	10/01/2014 23:46 58.0	12/01/2014 00:51 56.2
06/01/2014 03:31 54.1	07/01/2014 04:36 54.3	08/01/2014 05:41 56.0	09/01/2014 06:46 57.5	10/01/2014 23:51 57.9	12/01/2014 00:56 55.2
06/01/2014 03:36 53.4	07/01/2014 04:41 54.9	08/01/2014 05:46 55.4	09/01/2014 06:51 58.8	10/01/2014 23:56 58.0	12/01/2014 01:01 55.2
06/01/2014 03:41 53.8	07/01/2014 04:46 54.5	08/01/2014 05:51 55.1	09/01/2014 06:56 58.2	11/01/2014 00:01 57.3	12/01/2014 01:06 55.4
06/01/2014 03:46 53.6	07/01/2014 04:51 54.7	08/01/2014 05:56 55.8	09/01/2014 23:01 58.0	11/01/2014 00:06 57.4	12/01/2014 01:11 55.8
06/01/2014 03:51 53.6	07/01/2014 04:56 54.7	08/01/2014 06:01 56.4	09/01/2014 23:06 57.9	11/01/2014 00:11 57.1	12/01/2014 01:16 56.2
06/01/2014 03:56 53.8	07/01/2014 05:01 55.5	08/01/2014 06:06 56.6	09/01/2014 23:11 50.0	11/01/2014 00:16 57.5	12/01/2014 01:21 56.2
06/01/2014 04:01 53.7	07/01/2014 05:06 55.5	08/01/2014 06:11 56.9	09/01/2014 23:16 58.3	11/01/2014 00:21 57.0	12/01/2014 01:26 57.5
06/01/2014 04:06 53.7	07/01/2014 05:11 56.1	08/01/2014 06:16 57.1	09/01/2014 23:21 58.1	11/01/2014 00:26 57.1	12/01/2014 01:31 56.3
06/01/2014 04:11 54.0	07/01/2014 05:16 56.8	08/01/2014 06:21 56.7	09/01/2014 23:26 58.0	11/01/2014 00:31 56.9	12/01/2014 01:36 54.9
06/01/2014 04:16 54.1	07/01/2014 05:21 56.3	08/01/2014 06:26 57.0	09/01/2014 23:31 57.4	11/01/2014 00:36 58.0	12/01/2014 01:41 56.9
06/01/2014 04:21 53.5	07/01/2014 05:26 54.8	08/01/2014 06:31 57.5	09/01/2014 23:36 57.6	11/01/2014 00:41 57.2	12/01/2014 01:46 56.5
06/01/2014 04:26 53.9	07/01/2014 05:31 54.9	08/01/2014 06:36 58.6	09/01/2014 23:41 57.4	11/01/2014 00:46 57.1	12/01/2014 01:51 56.0
06/01/2014 04:31 53.6	07/01/2014 05:36 56.3	08/01/2014 06:41 57.5	09/01/2014 23:46 58.2	11/01/2014 00:51 56.2	12/01/2014 01:56 56.2
06/01/2014 04:36 53.5	07/01/2014 05:41 55.1	08/01/2014 06:46 58.7	09/01/2014 23:51 57.5	11/01/2014 00:56 55.9	12/01/2014 02:01 55.0
06/01/2014 04:41 56.4	07/01/2014 05:46 55.7	08/01/2014 06:51 58.1	09/01/2014 23:56 58.1	11/01/2014 01:01 56.4	12/01/2014 02:06 56.9

Continuous Noise Monitoring I			•		-
12/01/2014 02:11 55.9	13/01/2014 03:16 52.5	14/01/2014 04:21 53.2	15/01/2014 05:26 54.7	16/01/2014 06:31 56.6	17/01/2014 23:36 57.7
12/01/2014 02:16 56.5	13/01/2014 03:21 52.5	14/01/2014 04:26 53.2	15/01/2014 05:31 54.7	16/01/2014 06:36 57.0	17/01/2014 23:41 58.6
12/01/2014 02:21 55.9	13/01/2014 03:26 52.3	14/01/2014 04:31 54.1	15/01/2014 05:36 54.6	16/01/2014 06:41 57.2	17/01/2014 23:46 59.6 17/01/2014 23:51 58.9
12/01/2014 02:26 55.6	13/01/2014 03:31 52.7	14/01/2014 04:36 55.5	15/01/2014 05:41 54.5	16/01/2014 06:46 57.5	17/01/2014 23:56 57.7
12/01/2014 02:31 55.3	13/01/2014 03:36 53.8	14/01/2014 04:41 53.2	15/01/2014 05:46 55.2	16/01/2014 06:51 57.7	
12/01/2014 02:36 55.2	13/01/2014 03:41 53.3	14/01/2014 04:46 53.3	15/01/2014 05:51 55.0	16/01/2014 06:56 59.4	18/01/2014 00:01 57.1
12/01/2014 02:41 55.6	13/01/2014 03:46 53.4	14/01/2014 04:51 53.5	15/01/2014 05:56 55.3	16/01/2014 23:01 57.6	18/01/2014 00:06 59.7
12/01/2014 02:46 55.7	13/01/2014 03:51 52.9	14/01/2014 04:56 53.4	15/01/2014 06:01 55.9	16/01/2014 23:06 57.3	18/01/2014 00:11 58.4
12/01/2014 02:51 55.6	13/01/2014 03:56 54.7	14/01/2014 05:01 54.7	15/01/2014 06:06 55.4	16/01/2014 23:11 57.5	18/01/2014 00:16 56.1
12/01/2014 02:56 55.2	13/01/2014 04:01 54.5	14/01/2014 05:06 54.3	15/01/2014 06:11 55.7	16/01/2014 23:16 57.1	18/01/2014 00:21 57.0
12/01/2014 03:01 55.7	13/01/2014 04:06 54.6	14/01/2014 05:11 54.1 14/01/2014 05:16 55.0	15/01/2014 06:16 56.5 15/01/2014 06:21 56.7	16/01/2014 23:21 57.5 16/01/2014 23:26 57.1	18/01/2014 00:26 47.8 18/01/2014 00:31 57.6
12/01/2014 03:06 55.3 12/01/2014 03:11 55.1	13/01/2014 04:11 53.6 13/01/2014 04:16 53.2	14/01/2014 05:21 54.7	15/01/2014 06:26 56.6	16/01/2014 23:31 57.5	18/01/2014 00:36 57.9
12/01/2014 03:16 54.8	13/01/2014 04:21 53.5	14/01/2014 05:26 54.9	15/01/2014 06:31 56.8	16/01/2014 23:36 57.3	18/01/2014 00:41 55.7
12/01/2014 03:21 55.0	13/01/2014 04:26 53.1	14/01/2014 05:31 54.2	15/01/2014 06:36 56.5	16/01/2014 23:41 58.0	18/01/2014 00:46 55.4
12/01/2014 03:26 55.0	13/01/2014 04:31 53.1	14/01/2014 05:36 54.2	15/01/2014 06:41 57.0	16/01/2014 23:46 56.8	18/01/2014 00:51 56.5
12/01/2014 03:31 55.5	13/01/2014 04:36 53.8	14/01/2014 05:41 55.2	15/01/2014 06:46 56.9	16/01/2014 23:51 56.8	18/01/2014 00:56 55.2
12/01/2014 03:36 55.4	13/01/2014 04:41 52.8	14/01/2014 05:46 55.3	15/01/2014 06:51 58.6	16/01/2014 23:56 56.4	18/01/2014 01:01 56.2
12/01/2014 03:41 55.0	13/01/2014 04:46 53.0	14/01/2014 05:51 55.9	15/01/2014 06:56 57.9	17/01/2014 00:01 56.2	18/01/2014 01:06 55.5
12/01/2014 03:46 55.3	13/01/2014 04:51 53.8	14/01/2014 05:56 56.0	15/01/2014 23:01 57.7	17/01/2014 00:06 56.1	18/01/2014 01:11 56.8
12/01/2014 03:51 56.2	13/01/2014 04:56 54.1	14/01/2014 06:01 56.4	15/01/2014 23:06 55.2	17/01/2014 00:11 56.1	18/01/2014 01:16 56.1
12/01/2014 03:56 55.4	13/01/2014 05:01 54.2	14/01/2014 06:06 55.5	15/01/2014 23:11 56.9	17/01/2014 00:16 56.0	18/01/2014 01:21 55.9
12/01/2014 04:01 55.5	13/01/2014 05:06 54.9	14/01/2014 06:11 56.6	15/01/2014 23:16 58.7	17/01/2014 00:21 55.7	18/01/2014 01:26 55.4
12/01/2014 04:06 55.3	13/01/2014 05:11 55.2	14/01/2014 06:16 57.1	15/01/2014 23:21 57.7	17/01/2014 00:26 55.9	18/01/2014 01:31 55.2
12/01/2014 04:11 55.5	13/01/2014 05:16 54.8	14/01/2014 06:21 56.5	15/01/2014 23:26 57.4	17/01/2014 00:31 55.5	18/01/2014 01:36 55.1
12/01/2014 04:16 55.1	13/01/2014 05:21 54.9	14/01/2014 06:26 56.3	15/01/2014 23:31 57.5	17/01/2014 00:36 55.1	18/01/2014 01:41 55.0
12/01/2014 04:21 55.1	13/01/2014 05:26 54.4	14/01/2014 06:31 57.3	15/01/2014 23:36 57.6	17/01/2014 00:41 55.3	18/01/2014 01:46 55.5
12/01/2014 04:26 55.3	13/01/2014 05:31 54.5	14/01/2014 06:36 57.1	15/01/2014 23:41 57.6	17/01/2014 00:46 55.4	18/01/2014 01:51 56.2
12/01/2014 04:31 55.9	13/01/2014 05:36 56.1	14/01/2014 06:41 56.8	15/01/2014 23:46 57.0	17/01/2014 00:51 55.1	18/01/2014 01:56 55.6
12/01/2014 04:36 55.6	13/01/2014 05:41 55.8	14/01/2014 06:46 57.9	15/01/2014 23:51 58.0	17/01/2014 00:56 54.8	18/01/2014 02:01 58.2
12/01/2014 04:41 55.1	13/01/2014 05:46 54.8	14/01/2014 06:51 57.3	15/01/2014 23:56 57.1	17/01/2014 01:01 55.1	18/01/2014 02:06 55.1
12/01/2014 04:46 56.0	13/01/2014 05:51 54.4	14/01/2014 06:56 58.6	16/01/2014 00:01 56.8	17/01/2014 01:06 55.1	18/01/2014 02:11 55.5
12/01/2014 04:51 56.1	13/01/2014 05:56 55.8	14/01/2014 23:01 56.9	16/01/2014 00:06 56.6	17/01/2014 01:11 54.6	18/01/2014 02:16 55.5
12/01/2014 04:56 56.2	13/01/2014 06:01 56.5	14/01/2014 23:06 57.9	16/01/2014 00:11 56.4	17/01/2014 01:16 55.2	18/01/2014 02:21 55.4
12/01/2014 05:01 57.4	13/01/2014 06:06 56.3	14/01/2014 23:11 56.8	16/01/2014 00:16 56.6	17/01/2014 01:21 56.7	18/01/2014 02:26 55.1
12/01/2014 05:06 58.6	13/01/2014 06:11 56.4	14/01/2014 23:16 57.0	16/01/2014 00:21 56.0	17/01/2014 01:26 54.8	18/01/2014 02:31 55.1
12/01/2014 05:11 58.6	13/01/2014 06:16 56.8	14/01/2014 23:21 56.9	16/01/2014 00:26 56.1	17/01/2014 01:31 55.2	18/01/2014 02:36 54.8
12/01/2014 05:16 58.3	13/01/2014 06:21 57.4	14/01/2014 23:26 57.0	16/01/2014 00:31 55.8	17/01/2014 01:36 56.6	18/01/2014 02:41 55.5
12/01/2014 05:21 59.7	13/01/2014 06:26 56.8	14/01/2014 23:31 57.1	16/01/2014 00:36 55.3	17/01/2014 01:41 54.7	18/01/2014 02:46 55.0
12/01/2014 05:26 58.0	13/01/2014 06:31 57.4	14/01/2014 23:36 59.0	16/01/2014 00:41 55.7	17/01/2014 01:46 55.0	18/01/2014 02:51 54.5
12/01/2014 05:31 59.4	13/01/2014 06:36 56.4	14/01/2014 23:41 56.5	16/01/2014 00:46 56.1	17/01/2014 01:51 55.6	18/01/2014 02:56 54.7
12/01/2014 05:36 60.1	13/01/2014 06:41 57.2	14/01/2014 23:46 56.5	16/01/2014 00:51 56.5	17/01/2014 01:56 54.4	18/01/2014 03:01 54.7
12/01/2014 05:41 59.3	13/01/2014 06:46 57.5	14/01/2014 23:51 55.3	16/01/2014 00:56 55.3	17/01/2014 02:01 54.4	18/01/2014 03:06 54.4
12/01/2014 05:46 58.2	13/01/2014 06:51 57.8	14/01/2014 23:56 56.1	16/01/2014 01:01 55.7	17/01/2014 02:06 54.4	18/01/2014 03:11 54.6
12/01/2014 05:51 59.5	13/01/2014 06:56 58.5	15/01/2014 00:01 56.2	16/01/2014 01:06 55.5	17/01/2014 02:11 54.5	18/01/2014 03:16 54.9
12/01/2014 05:56 57.7	13/01/2014 23:01 57.5	15/01/2014 00:06 55.6	16/01/2014 01:11 55.5	17/01/2014 02:16 54.1	18/01/2014 03:21 55.6
12/01/2014 06:01 58.4	13/01/2014 23:06 56.8	15/01/2014 00:11 56.3	16/01/2014 01:16 56.5	17/01/2014 02:21 54.2	18/01/2014 03:26 55.3
12/01/2014 06:06 59.5	13/01/2014 23:11 56.7	15/01/2014 00:16 56.0	16/01/2014 01:21 55.0	17/01/2014 02:26 54.0	18/01/2014 03:31 54.5
12/01/2014 06:11 58.8	13/01/2014 23:16 56.5	15/01/2014 00:21 55.8	16/01/2014 01:26 54.6	17/01/2014 02:31 54.0	18/01/2014 03:36 54.6
12/01/2014 06:16 60.0	13/01/2014 23:21 57.1	15/01/2014 00:26 55.2	16/01/2014 01:31 54.8	17/01/2014 02:36 54.5	18/01/2014 03:41 55.0
12/01/2014 06:21 58.3	13/01/2014 23:26 56.6	15/01/2014 00:31 55.0	16/01/2014 01:36 54.4	17/01/2014 02:41 54.1	18/01/2014 03:46 55.0
12/01/2014 06:26 59.3	13/01/2014 23:31 56.6	15/01/2014 00:36 54.8	16/01/2014 01:41 54.4	17/01/2014 02:46 53.8	18/01/2014 03:51 56.9
12/01/2014 06:31 58.9	13/01/2014 23:36 57.1	15/01/2014 00:41 55.7	16/01/2014 01:46 54.5	17/01/2014 02:51 53.7	18/01/2014 03:56 54.9
12/01/2014 06:36 51.9	13/01/2014 23:41 55.9	15/01/2014 00:46 54.8	16/01/2014 01:51 54.4	17/01/2014 02:56 53.7	18/01/2014 04:01 54.3
12/01/2014 06:41 59.6	13/01/2014 23:46 56.2	15/01/2014 00:51 54.4	16/01/2014 01:56 54.4	17/01/2014 03:01 53.8	18/01/2014 04:06 53.8
12/01/2014 06:46 56.9	13/01/2014 23:51 55.6	15/01/2014 00:56 59.2	16/01/2014 02:01 54.0	17/01/2014 03:06 53.4	18/01/2014 04:11 54.2
12/01/2014 06:51 60.0	13/01/2014 23:56 55.9	15/01/2014 01:01 55.0	16/01/2014 02:06 54.5	17/01/2014 03:11 54.7	18/01/2014 04:16 54.4
12/01/2014 06:56 48.9	14/01/2014 00:01 55.2	15/01/2014 01:06 59.5	16/01/2014 02:11 54.0	17/01/2014 03:16 53.5	18/01/2014 04:21 53.9
12/01/2014 23:01 57.7	14/01/2014 00:06 55.0	15/01/2014 01:11 55.9	16/01/2014 02:16 54.4	17/01/2014 03:21 53.6	18/01/2014 04:26 53.8
12/01/2014 23:06 57.3	14/01/2014 00:11 55.1	15/01/2014 01:16 55.7	16/01/2014 02:21 54.0	17/01/2014 03:26 53.5	18/01/2014 04:31 53.2
12/01/2014 23:11 56.5	14/01/2014 00:16 55.8	15/01/2014 01:21 53.4	16/01/2014 02:26 54.3	17/01/2014 03:31 53.5	18/01/2014 04:36 53.7
12/01/2014 23:16 57.1	14/01/2014 00:21 56.9	15/01/2014 01:26 53.8	16/01/2014 02:31 55.2	17/01/2014 03:36 54.0	18/01/2014 04:41 54.2
12/01/2014 23:21 56.8	14/01/2014 00:26 54.9	15/01/2014 01:31 53.1	16/01/2014 02:36 54.5	17/01/2014 03:41 55.4	18/01/2014 04:46 53.6
12/01/2014 23:26 57.0	14/01/2014 00:31 54.9	15/01/2014 01:36 52.5	16/01/2014 02:41 54.5	17/01/2014 03:46 54.4	18/01/2014 04:51 53.8
12/01/2014 23:31 57.2	14/01/2014 00:36 54.9	15/01/2014 01:41 52.9	16/01/2014 02:46 54.9	17/01/2014 03:51 53.4	18/01/2014 04:56 53.6
12/01/2014 23:36 56.5	14/01/2014 00:41 54.4	15/01/2014 01:46 53.7	16/01/2014 02:51 54.2	17/01/2014 03:56 54.5	18/01/2014 05:01 54.8
12/01/2014 23:41 57.2	14/01/2014 00:46 53.7	15/01/2014 01:51 53.4	16/01/2014 02:56 53.9	17/01/2014 04:01 53.8	18/01/2014 05:06 54.0
12/01/2014 23:46 56.7	14/01/2014 00:51 54.3	15/01/2014 01:56 53.9	16/01/2014 03:01 54.0	17/01/2014 04:06 53.5	18/01/2014 05:11 55.3
12/01/2014 23:51 55.8	14/01/2014 00:56 54.4	15/01/2014 02:01 53.2	16/01/2014 03:06 53.9	17/01/2014 04:11 54.5	18/01/2014 05:16 54.6
12/01/2014 23:56 56.5	14/01/2014 01:01 54.0	15/01/2014 02:06 53.0	16/01/2014 03:11 54.0	17/01/2014 04:16 53.7	18/01/2014 05:21 54.0
13/01/2014 00:01 56.0	14/01/2014 01:06 54.6	15/01/2014 02:11 53.3	16/01/2014 03:16 57.2	17/01/2014 04:21 54.3	18/01/2014 05:26 54.5
13/01/2014 00:06 55.8	14/01/2014 01:11 55.0	15/01/2014 02:16 53.0	16/01/2014 03:21 54.4	17/01/2014 04:26 53.8	18/01/2014 05:31 54.8
13/01/2014 00:11 54.5	14/01/2014 01:16 55.0	15/01/2014 02:21 53.3	16/01/2014 03:26 57.5	17/01/2014 04:31 53.6	18/01/2014 05:36 55.3
13/01/2014 00:16 54.7	14/01/2014 01:21 54.3	15/01/2014 02:26 53.4	16/01/2014 03:31 53.8	17/01/2014 04:36 54.3	18/01/2014 05:41 55.0
13/01/2014 00:21 54.6	14/01/2014 01:26 54.4	15/01/2014 02:31 53.3	16/01/2014 03:36 54.3	17/01/2014 04:41 54.1	18/01/2014 05:46 54.7
13/01/2014 00:26 55.3	14/01/2014 01:31 53.7	15/01/2014 02:36 53.3	16/01/2014 03:41 53.6	17/01/2014 04:46 53.6	18/01/2014 05:51 55.6
13/01/2014 00:31 54.2	14/01/2014 01:36 53.2	15/01/2014 02:41 53.0	16/01/2014 03:46 54.3	17/01/2014 04:51 53.8	18/01/2014 05:56 55.1
13/01/2014 00:36 54.6	14/01/2014 01:41 54.6	15/01/2014 02:46 54.1	16/01/2014 03:51 53.7	17/01/2014 04:56 55.5	18/01/2014 06:01 54.8
13/01/2014 00:41 54.0	14/01/2014 01:46 53.3	15/01/2014 02:51 54.9	16/01/2014 03:56 53.6	17/01/2014 05:01 54.1	18/01/2014 06:06 54.7
13/01/2014 00:46 54.1	14/01/2014 01:51 53.9	15/01/2014 02:56 53.3	16/01/2014 04:01 56.5	17/01/2014 05:06 53.9	18/01/2014 06:11 54.7
13/01/2014 00:51 54.2	14/01/2014 01:56 54.1	15/01/2014 03:01 53.0	16/01/2014 04:06 53.5	17/01/2014 05:11 55.7	18/01/2014 06:16 55.7
13/01/2014 00:56 54.1	14/01/2014 02:01 53.1	15/01/2014 03:06 52.8	16/01/2014 04:11 54.7	17/01/2014 05:16 54.3	18/01/2014 06:21 55.6
13/01/2014 01:01 54.1	14/01/2014 02:06 53.3	15/01/2014 03:11 52.7	16/01/2014 04:16 54.6	17/01/2014 05:21 54.7	18/01/2014 06:26 54.7
13/01/2014 01:06 55.2	14/01/2014 02:11 53.1	15/01/2014 03:16 54.5	16/01/2014 04:21 54.3	17/01/2014 05:26 54.9	18/01/2014 06:31 55.6
13/01/2014 01:11 53.5	14/01/2014 02:16 54.5	15/01/2014 03:21 53.1	16/01/2014 04:26 54.8	17/01/2014 05:31 54.5	18/01/2014 06:36 55.8
13/01/2014 01:16 56.2	14/01/2014 02:21 53.2	15/01/2014 03:26 53.4	16/01/2014 04:31 53.7	17/01/2014 05:36 54.9	18/01/2014 06:41 55.8
13/01/2014 01:21 54.2	14/01/2014 02:26 53.3	15/01/2014 03:31 53.4	16/01/2014 04:36 54.0	17/01/2014 05:41 55.6	18/01/2014 06:46 56.1
13/01/2014 01:26 52.8	14/01/2014 02:31 54.0	15/01/2014 03:36 53.5	16/01/2014 04:41 55.0	17/01/2014 05:46 56.0	18/01/2014 06:51 56.6
13/01/2014 01:31 52.9	14/01/2014 02:36 53.4	15/01/2014 03:41 53.8	16/01/2014 04:46 55.1	17/01/2014 05:51 55.9	18/01/2014 06:56 56.1
13/01/2014 01:36 54.6	14/01/2014 02:41 53.0	15/01/2014 03:46 53.4	16/01/2014 04:51 54.2	17/01/2014 05:56 56.1	18/01/2014 23:01 58.0
13/01/2014 01:41 52.6	14/01/2014 02:46 53.5	15/01/2014 03:51 54.0	16/01/2014 04:56 54.8	17/01/2014 06:01 55.7	18/01/2014 23:06 58.2
13/01/2014 01:46 52.4	14/01/2014 02:51 53.1	15/01/2014 03:56 53.6	16/01/2014 05:01 55.6	17/01/2014 06:06 56.2	18/01/2014 23:11 57.7
13/01/2014 01:51 52.4	14/01/2014 02:56 53.8	15/01/2014 04:01 53.5	16/01/2014 05:06 54.2	17/01/2014 06:11 56.5	18/01/2014 23:16 57.8
13/01/2014 01:56 53.9	14/01/2014 03:01 53.8	15/01/2014 04:06 53.9	16/01/2014 05:11 54.7	17/01/2014 06:16 55.7	18/01/2014 23:21 58.4
13/01/2014 02:01 53.1	14/01/2014 03:06 53.6	15/01/2014 04:11 54.3	16/01/2014 05:16 54.9	17/01/2014 06:21 57.2	18/01/2014 23:26 58.3
13/01/2014 02:06 52.3	14/01/2014 03:11 53.0	15/01/2014 04:16 53.4	16/01/2014 05:21 54.4	17/01/2014 06:26 56.5	18/01/2014 23:31 58.2
13/01/2014 02:11 53.0	14/01/2014 03:16 53.1	15/01/2014 04:21 53.8	16/01/2014 05:26 54.0	17/01/2014 06:31 57.1	18/01/2014 23:36 57.7
13/01/2014 02:16 53.4	14/01/2014 03:21 53.1	15/01/2014 04:26 53.6	16/01/2014 05:31 55.6	17/01/2014 06:36 57.2	18/01/2014 23:41 58.6
13/01/2014 02:21 53.3	14/01/2014 03:26 53.8	15/01/2014 04:31 53.5	16/01/2014 05:36 55.3	17/01/2014 06:41 57.4	18/01/2014 23:46 59.6
13/01/2014 02:26 52.6	14/01/2014 03:31 53.8	15/01/2014 04:36 53.4	16/01/2014 05:41 54.6	17/01/2014 06:46 58.1	18/01/2014 23:51 58.9
13/01/2014 02:31 53.0	14/01/2014 03:36 54.5	15/01/2014 04:41 53.7	16/01/2014 05:46 55.5	17/01/2014 06:51 59.1	18/01/2014 23:56 57.7
13/01/2014 02:36 53.3	14/01/2014 03:41 53.4	15/01/2014 04:46 53.9	16/01/2014 05:51 56.4	17/01/2014 06:56 58.7	19/01/2014 00:01 57.1
13/01/2014 02:41 52.5	14/01/2014 03:46 55.0	15/01/2014 04:51 54.4	16/01/2014 05:56 56.3	17/01/2014 23:01 58.0	19/01/2014 00:06 59.7
13/01/2014 02:46 52.1	14/01/2014 03:51 53.9	15/01/2014 04:56 54.5	16/01/2014 06:01 56.3	17/01/2014 23:06 58.2	19/01/2014 00:11 58.4
13/01/2014 02:51 52.6	14/01/2014 03:56 53.6	15/01/2014 05:01 54.7	16/01/2014 06:06 57.3	17/01/2014 23:11 57.7	19/01/2014 00:16 56.1
13/01/2014 02:56 51.9	14/01/2014 04:01 53.3	15/01/2014 05:06 54.2	16/01/2014 06:11 56.2	17/01/2014 23:16 57.8	19/01/2014 00:21 57.0
13/01/2014 03:01 52.5	14/01/2014 04:06 55.0	15/01/2014 05:11 54.1	16/01/2014 06:16 57.3	17/01/2014 23:21 58.4	19/01/2014 00:26 47.8
13/01/2014 03:06 52.2	14/01/2014 04:11 53.7	15/01/2014 05:16 54.7	16/01/2014 06:21 56.5	17/01/2014 23:26 58.3	19/01/2014 00:31 57.6
13/01/2014 03:11 53.0	14/01/2014 04:16 55.3	15/01/2014 05:21 54.7	16/01/2014 06:26 56.8	17/01/2014 23:31 58.2	19/01/2014 00:36 57.9

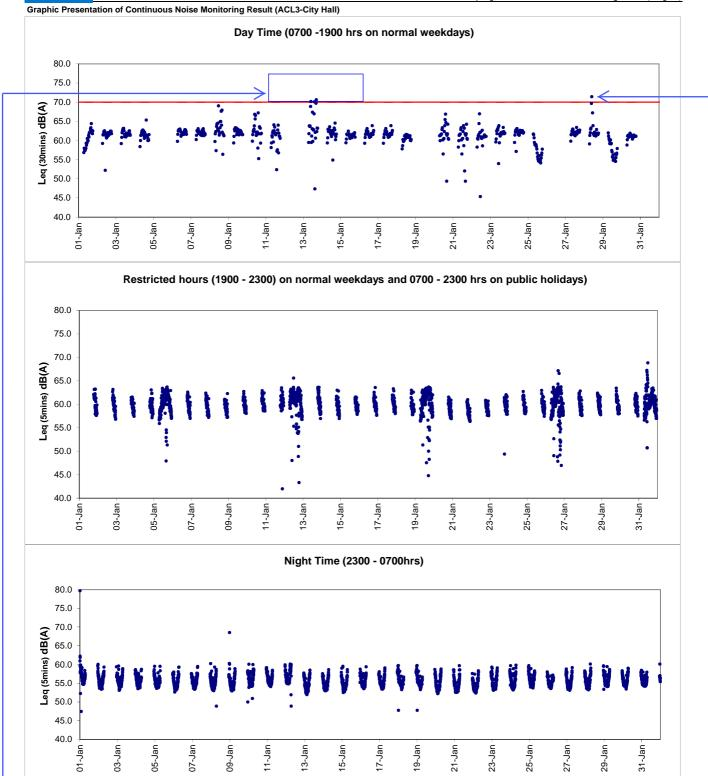
Month March Marc	Continuous Noise Monitoring I					
#8000000000000000000000000000000000000		20/01/2014 01:46 52.7				
## 1900/00/10 (19 CP) 20 2000/00/10 (19 CP) 20 20 20 20 20 20 20 20 20 20 20 20 20						
Security Company Com						
Monte 1.5 1.						
MONOTON (10) 15 15 15 15 15 15 15 1	19/01/2014 01:11 56.8	20/01/2014 02:16 53.0		22/01/2014 04:26 54.2		24/01/2014 06:36 57.7
MONITOR 10 10 10 10 10 10 10 1						
MODIFICATION Color	19/01/2014 01:26 55.4	20/01/2014 02:31 54.3	21/01/2014 03:36 53.4		23/01/2014 05:46 55.6	24/01/2014 06:51 59.1
9801/2004 00 41 55 0 20 30 50 50 0 20 30 50 50 0 20 30 50 50 0 20 30 50 50 0 20 30 50 50 50 50 50 50 50 50 50 50 50 50 50						
Section Sect	19/01/2014 01:41 55.0	20/01/2014 02:46 52.8	21/01/2014 03:51 52.9	22/01/2014 04:56 54.4	23/01/2014 06:01 56.9	24/01/2014 23:06 58.1
2 2001/2014 (2019 50.1) 2001/2014 (2019 50.2) 2001/2014 (2019 50.1						
1801/2004 02:05:05 1801/2004 02:	19/01/2014 01:56 55.6	20/01/2014 03:01 52.3	21/01/2014 04:06 53.8	22/01/2014 05:11 54.6	23/01/2014 06:16 56.0	24/01/2014 23:21 58.3
## 1967/2014 \$1.5 \$2.5 \$2.0						
Septiment Company Co	19/01/2014 02:11 55.5	20/01/2014 03:16 52.9	21/01/2014 04:21 53.1	22/01/2014 05:26 54.3	23/01/2014 06:31 57.0	24/01/2014 23:36 57.5
Septiment Company Co						
SECTION CONTROL CONT	19/01/2014 02:26 55.1	20/01/2014 03:31 53.5	21/01/2014 04:36 53.1	22/01/2014 05:41 54.1	23/01/2014 06:46 58.5	24/01/2014 23:51 57.5
1901/2014 (22.19.15.2)						
International Content	19/01/2014 02:41 55.5	20/01/2014 03:46 53.1	21/01/2014 04:51 52.9	22/01/2014 05:56 56.2	23/01/2014 23:01 58.2	25/01/2014 00:06 56.6
1981/2014 03/39 544						
1800/2014 (23.01.66.4 2001/2014 (23.01.65.5 2001/2014 (23.01.65.6	19/01/2014 02:56 54.7	20/01/2014 04:01 53.2	21/01/2014 05:06 53.7	22/01/2014 06:11 55.7	23/01/2014 23:16 57.5	25/01/2014 00:21 56.0
1901/2014 40:31 54.0 2010/2014 40:41 55.2 2010/2014 40:32 55.2 2010/2014 40:32 55.5 2010/2014						
9001/2014 00.21 55.6 2	19/01/2014 03:11 54.6	20/01/2014 04:16 53.2	21/01/2014 05:21 54.3	22/01/2014 06:26 55.5	23/01/2014 23:31 56.9	25/01/2014 00:36 55.9
1991/2014 0329 65.5.3						
1991/2014 83396 46 B 1991/2014 83396 47 B 1991/2014 83396 86 B 1991/2014	19/01/2014 03:26 55.3	20/01/2014 04:31 53.5	21/01/2014 05:36 54.9	22/01/2014 06:41 56.3	23/01/2014 23:46 57.0	25/01/2014 00:51 55.5
1901/2014 03-91 55.0						
1990/2014 0.035 58.9 2001/2014 0.075 54.0 2501/2014	19/01/2014 03:41 55.0	20/01/2014 04:46 53.6	21/01/2014 05:51 54.6	22/01/2014 06:56 58.0	24/01/2014 00:01 59.7	25/01/2014 01:06 55.1
1991/2014 04:15 5.3 2001/2014 05:55 6.4 2001/2014 05:55 6.5 2001/2014						
1901/2014 04:151.3.2 2001/2014 04:151.5.2	19/01/2014 03:56 54.9	20/01/2014 05:01 54.4	21/01/2014 06:06 55.4	22/01/2014 23:11 57.9	24/01/2014 00:16 57.3	25/01/2014 01:21 54.8
1901/2014 0-161-64-4 2001/2014 0-21-65-65 2101/2014 0-22-56-65 2201/2014 0-23-57-6 2401/2014 0-23-56-65 2201/2014 0-23-57-6 2401/2014 0-23-56-65 2201/2014 0-23-57-6 2401/2014 0-23-56-65 2401/20						
1901/2014 0428 53.8 2001/2014 053 55.8 2001/2014 053 55.8 2001/2014 014 635 56.8 2001/2014 014 635 56.8 2001/2014 014 635 56.8 2001/2014 014 635 56.8 2001/2014 014 635 56.8 2001/2014 014 635 56.8 2001/2014 014 635 56.8 2001/2014 014 635 56.8 2001/2014 014 635 57. 2001/2014 004 55.8 2001/2014 014 56.2 2001/2014 014 56.5 2001/2014 014 5	19/01/2014 04:11 54.2	20/01/2014 05:16 55.2	21/01/2014 06:21 57.2	22/01/2014 23:26 57.1	24/01/2014 00:31 56.3	25/01/2014 01:36 54.4
1901/2010 6-126-53.8 2001/2010 6-35-55.2 2/01/2010 6-35-56.2 2/01/						
1901/2014 04:36:53.7 1901/2014 04:36:53.7 1901/2014 04:51.53.8 1901/2014 04:51.53.8 1901/2014 05:55.8 1901/2014 06:55.8 1	19/01/2014 04:26 53.8	20/01/2014 05:31 55.4	21/01/2014 06:36 56.2	22/01/2014 23:41 57.1	24/01/2014 00:46 55.8	25/01/2014 01:51 54.8
1901/2014 06.94 54.5 2001/2014 06.95 55.6 21001/2014 06.95 58.6 21001/2014 06.95 58.6 21001/2014 06.95 58.6 21001/2014 06.95 58.6 21001/2014 06.95 58.6 21001/2014 06.95 58.6 21001/2014 06.95 58.6 21001/2014 06.95 58.6 21001/2014 06.95 58.6 21001/2014 22015 58.0 22001/2014 06.95 58.6 21001/2014 22015 58.0 22001/2014 06.95 58.6 21001/2014 22015 58.0 22001/2014 06.95 58.6 21001/2014 22015 58.0 22001/2014 06.95 58.6 21001/2014 22015 58.0 22001/2014 06.95 58.6 21001/2014 22015 58.0 22001/2014 06.95 58.6 21001/2014 22015 58.0 22001/2014 06.95 58.6 22001/2014 06.95 58.6 22001/2014 06.95 58.6 22001/2014 22015 58.0 22001/2014 06.95 58.6 22						
1901/2014 06:55 53.8	19/01/2014 04:41 54.2	20/01/2014 05:46 55.7	21/01/2014 06:51 57.4	22/01/2014 23:56 59.3	24/01/2014 01:01 55.2	25/01/2014 02:06 54.2
1901/2014 06:5653.6						
1901/2014 06:06 54.0 2001/2014 06:11 56.1 21001/2014 02:16 56.8 2101/201	19/01/2014 04:56 53.6	20/01/2014 06:01 57.3	21/01/2014 23:06 55.9	23/01/2014 00:11 56.0	24/01/2014 01:16 54.8	25/01/2014 02:21 54.3
1901/2014 05:11 65.4 2001/2014 06:16 56.8 2101/2014 02:35 7.6 2001/2014 00:35 7.6 2001/2014 06:35 8.8 2001/2014 02:35 8.1 1901/2014 05:35 8.8 2001/2014 06:35 8.8 2001						
1901/2014 052:66 64.5 2001/2014 062:66 66.6 2101/2014 233:65.7 2301/2014 003:65.4 2401/2014 014:65.2 2401/2014 014:65.5 2401/2014 014:65.5 2401/2014 015:65.4 2401/2014 015:65.5 2401/2014 015:65.5 2401/2014 015:65.4 2401/2014 015:65.5 2401/2014 015:65.4 2401/2014 015:65.4 2401/2014 015:65.5 2401/2014 015:65.4 2401/2014 015:65.4 2401/2014 015:65.5 2401/2014 015:65.4 2401/2014 015:65.4 2401/2014 015:65.4 2401/2014 015:65.4 2401/2014 015:65.4 2401/2014 015:65.4 2401/2014 015:65.4 2401/2014 015:65.4 2401/2014 015:65.4 2401/2014 015:65.4 2401/2014 015:65.5 2	19/01/2014 05:11 55.3	20/01/2014 06:16 56.8	21/01/2014 23:21 56.2	23/01/2014 00:26 57.6	24/01/2014 01:31 54.0	25/01/2014 02:36 54.4
1901/2014 0626 14.8 2001/2014 0636 15.6 2101/2014 2334 15.6 2301/2014 0036 15.3 2401/2014 0116 15.8 2501/2014 0235 15.6 2001/2014 0636 15.3 2001/2014 0636 15.3 2001/2014 0636 15.3 2201/2014 0636 15.4 2201/2014 0036 15.4 2401/2014 0116 15.4						
1901/2014 06:38 55.3	19/01/2014 05:26 54.5	20/01/2014 06:31 57.6	21/01/2014 23:36 55.4	23/01/2014 00:41 54.3	24/01/2014 01:46 55.2	25/01/2014 02:51 54.5
1901/2014 06:546 547 1901/2014 06:556 55.8 2001/2014 06:556 58.8 2001/2014 06:556 58.9 2001/2014 06:556 58.9 2001/2014 06:556 57.9 2001/2014 06:556 57.9 2001/2014 06:556 57.9 2001/2014 06:556 57.9 2001/2014 06:556 57.9 2001/2014 06:556 57.9 2001/2014 06:556 57.9 2001/2014 06:556 57.9 2001/2014 06:556 57.9 2001/2014 06:556 57.9 2001/2014 06:556 57.9 2001/2014 06:556 57.9 2001/2014 06:556 57.9 2001/2014 06:556 57.9 2001/2014 06:556 57.9 2001/2014 22:516 58.9 2001/2014 06:556 57.9 2001/2014 22:516 58.9 2001/2014 06:556 57.9 2001/2014 22:516 58.9 2001/2014 06:556 57.9 2001/2014 22:516 58.9 2001/2014 06:556 57.9 2001/2014 22:516 58.9 2001/2014 06:556 57.9 2001/2014 22:516 58.9 2001/2014 06:556 57.9 2001/2014 22:516 58.9 2001/2014 06:556 57.9 2001/2014 22:516 58.9 2001/2014 06:556 57.9 2001/2014 22:516 58.9 2001/2014 06:556 57.9 2001/2014 22:516 58.9 2001/2014 06:556 58.9 2001/2014 06:556 59.9 2001/2014 06:556 59.9 2001/2014 06:556 59.9 2001/2014 06:556 59.9 2001/2014 06:556 59.9 2001/2014 06:556 59.9 2001/2014 06:556 58.9 2001/2014 06:556 59.9 2001/2014 06:556 58.9 2001/2014 06:556 58.9 2001/2014 06:556 59.9 2						
1901/2014 06:56 55.5	19/01/2014 05:41 55.0	20/01/2014 06:46 58.4	21/01/2014 23:51 54.9	23/01/2014 00:56 54.2	24/01/2014 02:01 54.3	25/01/2014 03:06 54.1
1901/2014 06:06 54.8 2001/2014 23:06 67.2 2201/2014 00:01 54.1 2301/2014 01:16 54.5 2401/2014 02:26 53.6 2501/2014 03:26 54.4 1901/2014 06:06 54.7 2001/2014 23:16 68.5 2201/2014 00:16 55.8 2301/2014 01:26 54.5 2401/2014 02:26 53.6 2501/2014 03:36 54.9 1901/2014 06:06 54.7 2001/2014 23:16 68.5 2201/2014 00:16 55.8 2301/2014 01:26 54.5 2401/2014 02:26 53.6 2501/2014 03:36 54.9 1901/2014 06:06 54.7 2001/2014 23:16 68.5 2201/2014 00:26 54.5 2401/2014 01:26 53.8 2501/2014 03:36 54.9 1901/2014 06:26 55.7 2001/2014 23:36 56.6 2201/2014 00:26 54.9 2301/2014 01:36 54.3 2401/2014 02:36 53.6 2501/2014 03:36 54.9 2401/2014 02:36 53.6 2501/2014 03:36 54.9 2401/2014 02:36 53.6 2501/2014 03:36 54.9 2401/2014 02:36 53.6 2501/2014 03:36 54.9 2401/2014 02:36 53.6 2501/2014 03:36 54.9 2401/2014 02:36 53.6 2501/2014 03:36 54.8 2401/2014 02:36 53.6 2401/2014 03:36 55.8 2401/2014 03:36 55.8 2401/2014 03:36 55.8 2401/2014 03:36 55.8 2401/2014 03:36 55.8 2401/2014 03:36 55.8 2401/2014 03:36 55.8 2401/2014 03:36 55.8 2401/2014 03:36 55.8 2401/2014 03:36 55.8 2401/2014 03:36 55.8 2401/2014 03:36 55.8 2401/2014 03:36 55.8 2401/2014 03:36 55.8 2401/2014 03:36 55.8 2401/2014 03:36 55.8 2401/2014 03:36 55.9 2401/2014 03:36 55.8 2401/2014 03:36 55.9						
1901/12014-06:06-54.7 2001/12014-221-16-5.2 2201/12014-00:16-55-6.8 2201/12014-01:26-54.5 2401/12014-02:36-53.6 2501/12014-03:36-54.9 1901/12014-06:21-55-6 2001/12014-22:21-56.0 2201/12014-00:26-54-9 2301/12014-01:36-54.5 2401/12014-02:36-53.6 2501/12014-03:36-54.9 2301/12014-01:36-54.5 2401/12014-02:36-53.6 2501/12014-03:36-54.9 2301/12014-01:36-54.5 2401/12014-02:36-53.6 2501/12014-03:36-54.9 2301/12014-01:36-54.5 2401/12014-02:36-53.6 2501/12014-03:36-54.9 2301/12014-01:36-54.5 2401/12014-02:36-53.6 2501/12014-03:36-54.9 2301/12014-01:36-54.5 2401/12014-02:36-53.5 2501/12014-03:36-54.8 2301/12014-01:36-54.8 2401/12014-02:36-53.5 2501/12014-03:36-54.8 2301/12014-01:36-54.8 2401/12014-02:36-53.7 2501/12014-03:36-54.8 2301/12014-01:36-54.8 2401/12014-02:36-53.7 2501/12014-03:36-54.8 2301/12014-01:36-55.4 2401/12014-02:36-53.7 2501/12014-03:36-54.8 2301/12014-01:36-55.4 2401/12014-02:36-53.8 2501/12014-03:36-54.8 23	19/01/2014 05:56 55.1	20/01/2014 23:01 58.5	22/01/2014 00:06 54.7	23/01/2014 01:11 54.9	24/01/2014 02:16 54.4	25/01/2014 03:21 54.9
1901/12014 06.11 64.7 2001/12014 22:16 56.5 22011/12014 00:26 54.9 22011/12014 00:26 54.9 22011/12014 00:26 54.9 22011/12014 00:26 54.9 22011/12014 00:26 54.7 22011/12014 00:26 54.7 22011/12014 00:26 55.6 22011/12014 00:26 55.						
1901/2014 08:21 55.6 2001/2014 23:28 56.7 2201/2014 00:36 54.3 2301/2014 01:36 54.5 2401/2014 02:46 53.5 2501/2014 03:55 54.7 1901/2014 08:36 55.8 2201/2014 00:36 54.3 2301/2014 01:36 54.4 2401/2014 02:56 54.1 2501/2014 03:55 54.7 1901/2014 08:36 55.8 2001/2014 23:36 55.6 2201/2014 00:46 53.4 2301/2014 01:36 53.4 2401/2014 02:56 54.7 2501/2014 03:55 54.8 2301/2014 01:56 53.8 2301/2014 01:56 53.8 2201/2014 00:56 54.5 2301/2014 01:56 53.3 2401/2014 03:05 53.4 2501/2014 04:01 55.2 2501/2014 00:56 53.7 2301/2014 01:56 53.3 2401/2014 03:05 53.4 2501/2014 04:01 55.2 2301/2014 00:56 55.7 2301/2014 00:56 55.6 2201/2014 00:56 55.7 2301/2014 02:01 53.1 2401/2014 03:05 53.4 2501/2014 04:05 52.7 2301/2014 02:01 53.1 2401/2014 03:05 53.4 2501/2014 04:05 53.1 2401/2014 03:05 53.4 2501/2014 04:05 53.2 2401/2014 03:05 53.4 2501/2014 04:05 53.2 2401/2014 03:05 53.4 2501/2014 04:05 53.2 2401/2014 03:05 53.4 2501/2014 04:05 53.2 2401/2014 03:05 53.4 2501/2014 04:05 53.2 2401/2014 03:05 53.4 2501/2014 04:05 53.2 2401/2014 03:05 53.4 2501/2014 04:05 53.2 2401/2014 03:05 53.4 2501/2014 04:05 53.2 2401/2014 03:05 53.4 2501/2014 04:05 53.2 2401/2014 03:05 53.4 2401/2014 03:31 53.4 2501/2014 04:05 53.2 2401/2014 03:05 53.4 2401/2014 03:31 53.4 2501/2014 04:05 53.2 2401/2014 03:05 53.4 2401/2014 03:31 53.5 2501/2014 04:05 53.2 2401/2014 03:05 53.5 2401/2014 03:05 53.5 2401/2014 03:05 53.5 2401/2014 03:05 53.5 2401/2014 03:05 53.5 2401/2014 03:05 53.5 2401/2014 03:05 53.5 2401/2014 03:05 53.5 2401/2014 03:05 53.5 2401/2014 03:05 53.5 2401/2014 03:05 53.5 2401/2014 03:05 53.5 2401/2014 03:05 53.3 2401/2014 03:05 53.3 2401/2014 03:05 55.5 2401/2014 03:05 55.5 2401/2014 03:05 55.5 2401/2014 03:05 55.5 2401/2014 03:05 55.5 2401/2014 03:05 55.5 2401/2014 03:05 55.5 2401/2014 03:05 55.5 2401/2014 03:05 55.5 2401/2014 03:05 55.5 2401/2014 03:05 55.5 2401/2014 03:05 55.5	19/01/2014 06:11 54.7	20/01/2014 23:16 58.5	22/01/2014 00:21 55.2	23/01/2014 01:26 54.5	24/01/2014 02:31 53.4	25/01/2014 03:36 54.9
1901/2014 06:36 54.7 2001/2014 23:31 56.6 2201/2014 00:36 53.3 2201/2014 06:36 55.8 2001/2014 23:36 56.6 2201/2014 00:46 53.4 2201/2014 06:36 55.8 2201/2014 06:36 55.8 2201/2014 06:36 55.8 2201/2014 06:36 55.8 2201/2014 06:36 55.8 2201/2014 06:36 55.8 2201/2014 06:36 55.8 2201/2014 06:36 55.8 2201/2014 06:36 55.8 2201/2014 06:36 55.8 2201/2014 06:36 55.8 2201/2014 06:36 55.8 2201/2014 06:36 55.7 2201/2014 06:36 55.7 2201/2014 06:36 55.7 2201/2014 06:36 55.7 2201/2014 06:36 55.8 2201/2014 06:36 55.9 2201/2014 06:36 55.3 2201/2014 06:36 55.3 2201/2014 06:36 55.3 2201/2014 06:36 55.3 2201/2014 06:36 55.3 2201/2014 06:36 55.3 2201/2014 06:36 55.3 2201/2014 06:36 55.3 2201/2014 06:36 55.3 2201/2014 06:36 55.3 2201/2014 06:36 55.3 2201/2014 06:36 55.3 2201/2014 06:36 55.3						
1901/2014 08:36 55.8 2001/2014 23:41 56.2 2201/2014 00:45 53.4 2201/2014 00:51 53.6 2401/2014 02:56 53.7 2501/2014 04:05 55.2 1901/2014 06:46 56.1 2001/2014 23:45 15.4 2201/2014 00:51 53.6 2201/2014 00:51 53.1 2401/2014 03:01 53.4 2501/2014 04:16 54.2 1901/2014 06:51 56.6 2101/2014 00:01 55.5 2201/2014 01:01 53.7 2301/2014 02:06 53.2 2401/2014 03:01 53.4 2501/2014 04:16 54.2 1901/2014 06:56 56.6 2101/2014 00:01 55.5 2201/2014 01:01 53.3 2301/2014 02:16 54.0 2401/2014 03:16 53.2 2501/2014 04:16 54.2 2501/2014 01:15 53.3 2301/2014 02:16 54.0 2401/2014 03:16 53.2 2501/2014 04:26 54.3 2901/2014 03:16 53.6 2401/2014 03:16 53.2 2501/2014 04:26 54.0 2901/2014 23:06 57.3 2101/2014 00:16 55.7 2201/2014 01:15 50.2 2201/2014 01:15 50.3 2201/2014 01:15 50.3 2201/2014 01:15 50.3 2201/2014 01:15 50.3 2201/2014 01:15 50.3 2201/2014 01:15 50.3 2201/2014 01:15 50.3 2201/2014 01:15 50.3	19/01/2014 06:26 54.7	20/01/2014 23:31 56.6	22/01/2014 00:36 53.3	23/01/2014 01:41 53.3	24/01/2014 02:46 53.5	25/01/2014 03:51 54.7
1901/2014 06:41 55.8 2001/2014 23:46 55.3 2201/2014 00:56 55.7 2301/2014 00:01 53.4 2401/2014 03:06 53.3 2501/2014 04:06 55.2 2401/2014 03:06 53.3 2501/2014 04:06 55.2 2401/2014 03:06 53.3 2501/2014 04:06 55.2 2401/2014 03:06 53.3 2501/2014 04:06 55.2 2401/2014 03:06 53.3 2501/2014 04:06 55.2 2401/2014 03:06 53.3 2501/2014 04:06 55.2 2401/2014 03:06 53.3 2501/2014 04:06 55.2 2401/2014 03:06 53.3 2501/2014 04:06 55.2 2401/2014 03:06 53.3 2501/2014 04:06 55.2 2401/2014 03:06 53.3 2501/2014 04:06 55.2 2501/2014 04:06 55.2 2501/2014 04:06 55.2 2501/2014 04:06 55.2 2501/2014 04:06 55.2 2501/2014 04:06 55.2 2501/2014 04:06 55.2 2501/2014 06:06 55.2 2501/2014 06:06 55.2 2501/2014 06:06 55.2 2501/2014 06:06 55.2 2501/2014 06:06 55.2 2501/2014 06:06 55.2 2501/2014 06:06 55.2 2501/2014 06:06 56.2 2501/2014 06:06 56.2 2501/2014 06:06 56.2 2501/2014 06:06 56.2 2501/2014 06:06 56.2 2501/2014 06:06 56.2 2501/2014 06:06 56.2 2501/2014 06:06 56.2 2501/2014 06:06 56.2 2501/2014 06:06 56.2 2501/2014 06:06 56.2 2501/2014 06:06 56.2 2501/2014 06:06 56.2 2501/2014 06:06 56.2 2501/2014 06:06 56.2 2501/2014 06:06 56.3						
1901/2014 06:51 56.6 2001/2014 23:56 55.1 2201/2014 01:01 53.7 2301/2014 02:06 53.2 2401/2014 03:11 53.4 2501/2014 04:16 54.2 2401/2014 05:01 65.2 2501/2014 04:15.5 2401/2014 05:01 65.8 2301/2014 02:16 54.0 2401/2014 03:21 53.6 2501/2014 04:21 55.0 2401/2014 05:01 65.2 2301/2014 05:11 54.9 2301/2014 05:16 56.0 2401/2014 03:31 57.0 2501/2014 04:31 53.9 2401/2014 06:31 53.5 2401/2014 06:31 53.4 2401/2014 06:31 53.4 2401/2014 06:31 53.4 2401/2014 06:31 53.4 2401/2014 06:31 53.4 2401/2014 06:31 53.4 2501/2014 06:31 54.8 2401/2014 06:31 54.0 2501/2014 06:31 54.8 2401/2014 06:31 55.4 2501/2014 06:31 54.8 2401/2014 06:31 55.4 2501/2014 06:31 54.8 2501/2014 06:31 55.4	19/01/2014 06:41 55.8	20/01/2014 23:46 55.3	22/01/2014 00:51 54.5	23/01/2014 01:56 53.4	24/01/2014 03:01 53.4	25/01/2014 04:06 55.2
1901/2014 05:56.6.1 21/01/2014 00:01 5.9. 22/01/2014 01:16 5.3. 23/01/2014 02:11 53.6 24/01/2014 03:16 53.2 25/01/2014 04:25 53.0 1901/2014 23:01 58.7 21/01/2014 00:11 55.0 22/01/2014 01:16 53.2 23/01/2014 02:21 56.0 24/01/2014 03:31 57.0 25/01/2014 04:31 53.9 1901/2014 23:16 57.6 21/01/2014 00:21 54.3 22/01/2014 01:31 53.1 23/01/2014 02:36 54.2 24/01/2014 03:36 57.5 25/01/2014 04:31 53.0 1901/2014 23:26 57.6 21/01/2014 00:31 55.4 22/01/2014 01:31 53.1 23/01/2014 02:36 54.3 24/01/2014 03:36 57.5 25/01/2014 04:31 53.0 23/01/2014 23:36 57.3 21/01/2014 00:31 55.4 22/01/2014 01:31 53.1 23/01/2014 02:36 54.3 24/01/2014 03:36 57.5 25/01/2014 04:36 54.0 23/01/2014 23:36 57.3 24/01/2014 00:31 55.4 22/01/2014 01:31 53.1 23/01/2014 02:36 54.3 24/01/2014 03:36 57.5 25/01/2014 04:36 54.0 23/01/2014 23:36 57.3 24/01/2014 00:31 55.4 22/01/2014 01:31 53.1 23/01/2014 02:36 53.9 24/01/2014 03:36 53.0 24/01/2014 03:36 53.0 24/01/2014 03:36 53.0 24/01/2014 03:36 53.0 24/01/2014 03:36 53.0 24/01/2014 03:36 53.0 24/01/2014 03:36 54.0 25/01/2014 04:36 55.0 25/01/2014 04:36 55.0 25/01/2014 04:36 55.0 25/01/2014 04:36 55.0 25/01/2014 04:36 55.0 25/01/201						
19/01/2014 23:06 57.3 21/01/2014 00:11 55.0 22/01/2014 01:16 53.2 23/01/2014 02:26 64.2 24/01/2014 03:36 57.5 25/01/2014 01:36 53.9 19/01/2014 23:16 57.6 21/01/2014 00:26 55.0 22/01/2014 01:36 62.8 23/01/2014 02:36 54.3 24/01/2014 03:36 57.5 25/01/2014 04:46 54.1 19/01/2014 23:26 57.6 21/01/2014 00:36 55.0 22/01/2014 01:36 53.9 23/01/2014 02:36 54.3 24/01/2014 03:36 57.5 25/01/2014 04:46 54.1 19/01/2014 23:36 57.6 21/01/2014 00:36 55.4 22/01/2014 01:36 53.9 23/01/2014 02:36 53.9 24/01/2014 03:36 53.6 25/01/2014 04:46 54.1 19/01/2014 23:36 57.3 21/01/2014 00:36 54.9 22/01/2014 01:46 57.4 23/01/2014 02:36 53.9 24/01/2014 03:56 53.6 25/01/2014 04:56 54.8 19/01/2014 23:46 56.5 21/01/2014 00:46 55.1 22/01/2014 01:46 57.4 23/01/2014 02:36 53.9 24/01/2014 03:56 53.3 25/01/2014 03:56 54.8 24/01/2014 03:56 53.6 25/01/2014 03:56 54.8 24/01/2014 03:56 54.5 24/01/2014 03:56 54.5 24/01/2014 03:56 55.6 24/01/2014 03:56 55.1 22/01/2014 01:65 53.3 23/01/2014 02:56 54.8 24/01/2014 04:61 53.5 25/01/2014 03:56 53.1 23/01/2014 03:01 54.1 24/01/2014 04:66 53.5 25/01/2014 03:65 53.9 24/01/2014 04:66 53.5 25/01/2014 03:66 53.9 24/01/2014 04:66 53.5 25/01/2014 03:66 53.9 24/01/2014 04:66 53.6 25/01/2014 03:66 53.9 24/01/2014 04:66 53.6 25/01/2014 03:66 53.9 24/01/2014 04:66 53.6 25/01/2014 03:66 53.9 24/01/2014 04:66 53.6 25/01/2014 03:66 53.9 24/01/2014 04:66 53.6 25/01/2014 03:66 53.9 24/01/2014 04:66 53.6 25/01/2014 03:66 53.9 24/01/2014 04:66 53.6 25/01/2014 03:66 53.8 24/01/2014 04:66 53.6 25/01/2014 03:66 53.8 24/01/2014 04:66 53.6 25/01/2014 03:66 53.8 24/01/2014 04:66 53.6 25/01/2014 03:66 53.8 24/01/2014 04:66 53.6 25/01/2014 03:66 53.8 23/01/2014 03:66 53.8 23/01/2014 03:66 53.8 23/01/2014 03:66 53.8 23/01/2014 03:66 53.8 23/01/2014 03:66 53.8 23/01/2014 03:66 53.8 23/01/2014 03:66 53.8 23/01/2014 03:66 53.8 23/01/2014 03:66 53.8 23/01/2014 03:66 53.8 23/0	19/01/2014 06:56 56.1	21/01/2014 00:01 55.9	22/01/2014 01:06 53.8	23/01/2014 02:11 53.6	24/01/2014 03:16 53.2	25/01/2014 04:21 55.0
19/01/2014 23:14 52.5 21/01/2014 00:16 55.7 22/01/2014 01:21 54.9 23/01/2014 02:36 54.2 24/01/2014 03:31 57.0 25/01/2014 04:36 54.3 23/01/2014 02:31 54.9 23/01/2014 02:31 54.9 24/01/2014 03:31 57.5 25/01/2014 04:41 53.7 19/01/2014 23:21 57.6 21/01/2014 00:36 55.4 22/01/2014 01:31 53.1 23/01/2014 02:36 54.3 24/01/2014 03:34 53.4 25/01/2014 04:46 54.1 19/01/2014 23:31 58.0 21/01/2014 00:36 54.9 22/01/2014 01:31 53.1 23/01/2014 02:46 53.9 24/01/2014 03:31 53.6 25/01/2014 04:56 54.8 19/01/2014 23:31 58.0 21/01/2014 00:41 54.2 22/01/2014 01:46 57.4 23/01/2014 02:56 54.8 24/01/2014 03:56 53.3 25/01/2014 06:56 54.8 24/01/2014 03:56 53.3 25/01/2014 06:56 54.8 24/01/2014 03:56 53.3 25/01/2014 06:51 55.6 22/01/2014 00:51 55.5 22/0						
19/01/2014 23:26 57.6 21/01/2014 00:36 55.0 22/01/2014 01:36 53.1 23/01/2014 02:36 54.3 24/01/2014 03:46 53.6 25/01/2014 04:56 54.8 19/01/2014 23:36 57.3 21/01/2014 00:36 54.9 22/01/2014 01:36 53.3 23/01/2014 02:46 53.9 24/01/2014 03:56 53.3 25/01/2014 05:65 5.8 19/01/2014 23:36 56.5 21/01/2014 00:46 54.3 22/01/2014 01:46 57.4 23/01/2014 02:56 54.8 24/01/2014 03:65 53.3 25/01/2014 05:06 54.5 19/01/2014 23:36 56.5 21/01/2014 00:46 54.3 22/01/2014 01:46 57.4 23/01/2014 03:06 53.6 25/01/2014 05:06 54.5 19/01/2014 23:51 56.5 21/01/2014 00:65 55.6 22/01/2014 01:05 53.3 23/01/2014 03:06 53.9 24/01/2014 04:06 53.6 25/01/2014 05:16 55.6 19/01/2014 23:51 56.5 21/01/2014 01:01 55.0 22/01/2014 02:01 52.9 23/01/2014 03:06 53.9 24/01/2014 04:06 53.6 25/01/2014 05:16 55.6 19/01/2014 00:01 55.5 21/01/2014 01:01 55.0 22/01/2014 02:01 52.9 23/01/2014 03:06 53.9 24/01/2014 04:16 53.6 25/01/2014 05:16 55.6 20/01/2014 00:01 55.6 21/01/2014 01:01 55.0 22/01/2014 02:01 52.9 23/01/2014 03:01 53.9 24/01/2014 04:16 53.6 25/01/2014 05:16 55.6 20/01/2014 00:01 55.6 21/01/2014 01:01 55.0 22/01/2014 02:01 52.9 23/01/2014 03:16 54.7 24/01/2014 04:16 53.6 25/01/2014 05:26 55.6 20/01/2014 00:16 55.6 21/01/2014 01:11 53.7 22/01/2014 02:16 53.3 23/01/2014 03:21 54.5 24/01/2014 04:31 55.1 25/01/2014 05:31 55.8 20/01/2014 00:16 55.6 21/01/2014 01:16 53.7 22/01/2014 02:36 52.8 23/01/2014 03:31 55.8 24/01/2014 04:31 55.1 25/01/2014 05:31 55.8 20/01/2014 00:31 55.4 21/01/2014 01:16 54.5 22/01/2014 02:36 52.8 23/01/2014 03:36 53.8 24/01/2014 04:31 55.1 25/01/2014 05:31 55.8 22/01/2014 00:36 54.4 21/01/2014 01:36 53.8 22/01/2014 02:36 52.8 23/01/2014 03:36 53.8 24/01/2014 04:31 55.2 25/01/2014 05:31 55.8 22/01/2014 00:36 54.3 21/01/2014 01:36 53.8 22/01/2014 02:36 52.8 23/01/2014 03:36 53.8 24/01/2014 04:31 55.2 25/01/2014 05:36 56.9 22/01/2014 00:36 54.8 21/01/2014 01:36 53.8 22/01/2014 02:36 52.8 23/01/2014 03:36 53.7 24/01/2014 04:36 54.2 25/01/2014 06:36 55.9 22/01/2014 00:36 54.5 21/01/2014 01:36 53.8 22/01/2014 03:36 52.6 23/01/2014 03:36 54.0 2	19/01/2014 23:11 32.5	21/01/2014 00:16 55.7	22/01/2014 01:21 54.9	23/01/2014 02:26 54.2	24/01/2014 03:31 57.0	25/01/2014 04:36 54.0
19/01/2014 23:34 58.0						
19/01/2014 23:45 65.7 3						
19/01/2014 23:46 56.5						
19/01/2014 23:56 57.0	19/01/2014 23:41 56.8	21/01/2014 00:46 54.3	22/01/2014 01:51 53.0	23/01/2014 02:56 54.8	24/01/2014 04:01 53.5	25/01/2014 05:06 54.5
20/01/2014 00:01 56.4 21/01/2014 01:06 54.8 22/01/2014 02:11 54.9 23/01/2014 03:16 54.7 24/01/2014 04:21 53.8 25/01/2014 05:26 55.6 20/01/2014 00:10 55.8 21/01/2014 01:16 54.5 22/01/2014 02:21 53.2 23/01/2014 03:21 54.5 24/01/2014 04:26 54.9 25/01/2014 05:31 55.8 20/01/2014 00:16 55.6 21/01/2014 01:21 53.7 22/01/2014 02:26 53.6 23/01/2014 03:31 53.7 24/01/2014 04:36 53.8 25/01/2014 05:36 56.3 20/01/2014 00:26 54.8 21/01/2014 01:36 54.5 22/01/2014 02:26 53.6 23/01/2014 03:36 53.8 24/01/2014 04:46 54.3 25/01/2014 05:36 55.9 20/01/2014 00:36 54.8 21/01/2014 01:36 52.5 22/01/2014 02:36 52.8 23/01/2014 03:36 53.8 24/01/2014 04:46 54.3 25/01/2014 05:36 56.9 20/01/2014 00:36 54.4 21/01/2014 01:36 55.5 22/01/2014 02:46 52.9 23/01/2014 03:45 54.7 24/01/2014 04:46 54.3 25/01/2014 06:56 56.9 20/01/2014 00:46 54.6 21/01/2014 01:51 53.8 22/01/2014 02:56 52.8 23/01/2014 03:51 54.7 24/01/2014 04:56 54.2 25/01/2014 06:06 56.4 20/01/2014 00:46 54.6 21/01/2014 01:51 53.8 22/01/2014 02:56 52.6 23/01/2014 03:65 54.0 24/01/2014 05:06 54.0 25/01/2014 06:06 56.4 20/01/2014 00:56 54.5 21/01/2014 01:51 53.8 22/01/2014 03:01 52.6 23/01/2014 04:06 54.1 24/01/2014 05:06 54.0 25/01/2014 06:06 56.4 20/01/2014 00:51 54.2 21/01/2014 01:51 53.8 22/01/2014 03:01 52.6 23/01/2014 04:06 54.1 24/01/2014 05:01 54.4 25/01/2014 06:06 56.4 20/01/2014 00:56 54.5 21/01/2014 01:51 53.8 22/01/2014 03:01 52.6 23/01/2014 04:06 54.1 24/01/2014 05:01 54.4 25/01/2014 06:06 56.3 21/01/2014 01:06 53.7 21/01/2014 02:01 53.8 22/01/2014 03:11 53.1 23/01/2014 04:16 53.9 24/01/2014 05:15 55.2 25/01/2014 03:16 52.5 25/01/2014 03:16 53.5 25/01/2014 06:36 55.5						
20/01/2014 00:06 55.2						
20/01/2014 00:16 55.6						
20/01/2014 00:21 55.4 21/01/2014 01:31 52.8 22/01/2014 02:31 53.3 23/01/2014 03:36 53.8 24/01/2014 04:41 55.2 25/01/2014 05:55 59. 20/01/2014 00:36 54.8 21/01/2014 01:31 52.8 22/01/2014 02:31 53.3 23/01/2014 03:36 53.8 24/01/2014 04:41 55.2 25/01/2014 05:55 59. 20/01/2014 00:36 54.4 21/01/2014 01:41 53.1 22/01/2014 02:46 52.9 23/01/2014 03:51 54.7 24/01/2014 04:56 54.2 25/01/2014 06:01 57.0 20/01/2014 00:46 54.6 21/01/2014 01:51 53.8 22/01/2014 02:45 52.8 23/01/2014 03:55 54.0 24/01/2014 05:01 54.4 25/01/2014 06:01 57.0 20/01/2014 00:46 54.6 21/01/2014 01:51 53.8 22/01/2014 03:01 52.6 23/01/2014 03:55 54.0 24/01/2014 05:01 54.4 25/01/2014 06:01 57.0 20/01/2014 00:51 54.2 21/01/2014 01:56 52.8 22/01/2014 03:01 52.6 23/01/2014 04:05 54.1 24/01/2014 05:06 54.0 25/01/2014 06:11 56.8 20/01/2014 00:56 54.5 21/01/2014 02:05 52.6 22/01/2014 03:01 52.6 23/01/2014 04:06 54.1 24/01/2014 05:01 54.9 25/01/2014 06:11 56.8 20/01/2014 01:01 53.9 21/01/2014 02:05 52.6 22/01/2014 03:01 52.5 23/01/2014 04:11 53.7 24/01/2014 05:01 65.2 25/01/2014 06:21 55.5 20/01/2014 01:01 65.3 21/01/2014 02:01 53.8 22/01/2014 03:01 52.5 23/01/2014 04:21 53.7 24/01/2014 05:26 54.8 25/01/2014 06:31 57.2 20/01/2014 01:01 65.3 21/01/2014 02:01 53.8 22/01/2014 03:01 52.5 23/01/2014 04:21 53.7 24/01/2014 05:31 54.4 25/01/2014 06:31 57.2 20/01/2014 01:01 65.3 21/01/2014 02:26 53.8 22/01/2014 03:26 53.5 23/01/2014 04:26 53.9 24/01/2014 05:31 54.4 25/01/2014 06:31 57.2 20/01/2014 01:15 65.3 21/01/2014 02:26 53.7 22/01/2014 03:31 52.4 23/01/2014 04:36 54.9 24/01/2014 05:31 55.7 25/01/2014 06:46 58.3 25/01/2014 06:46 58.3 25/01/2014 06:46 55.8 25/01/2014 06:46 56.7 25/01/2014 06:46 55.8 25/01/2014 06:46 55.7 25/01/2014 06:46 55.7 25/01/2014 06:46 55.8 25/01/2014 06:46 55.7 25/01/2014 06:46 55.8 25/01/2014 06:46 55.7 25/01/2014 06:46 55.7 25/01/2014 06:46 55.8 25/01/2014 06:46 55.7 25/01/2014 06:46 55.8 25/01/2014 06:46 55.8 25/01/2014 06:46 55.8 25/01/2014 06:46 55.8 25/01/2014 06:46 55.8 25/01/2014 06:46 55.8 25/01/2014 06:46 55.8 25/01/2014	20/01/2014 00:11 55.8	21/01/2014 01:16 54.5	22/01/2014 02:21 53.2	23/01/2014 03:26 54.3	24/01/2014 04:31 55.1	25/01/2014 05:36 56.3
20/01/2014 00:31 55.2 21/01/2014 01:36 52.5 22/01/2014 02:41 53.3 22/01/2014 03:46 53.7 24/01/2014 04:51 54.2 25/01/2014 05:56 56.9 20/01/2014 00:45 54.1 21/01/2014 01:45 53.3 22/01/2014 02:51 52.8 23/01/2014 03:55 54.0 24/01/2014 05:01 54.4 25/01/2014 06:05 56.4 25/01/2014 00:45 54.5 21/01/2014 01:51 53.8 22/01/2014 02:56 52.6 23/01/2014 04:05 54.1 24/01/2014 05:01 54.4 25/01/2014 06:05 56.4 21/01/2014 01:51 53.8 22/01/2014 03:56 52.6 23/01/2014 04:05 54.1 24/01/2014 05:06 54.0 25/01/2014 06:01 57.0 20/01/2014 00:51 54.2 21/01/2014 01:51 53.8 22/01/2014 03:01 52.6 23/01/2014 04:05 54.1 24/01/2014 05:06 54.0 25/01/2014 06:01 56.8 20/01/2014 00:56 54.5 21/01/2014 01:55 52.8 22/01/2014 03:01 52.6 23/01/2014 04:05 54.1 24/01/2014 05:11 54.9 25/01/2014 06:11 56.8 20/01/2014 01:01 53.9 21/01/2014 02:01 53.1 22/01/2014 03:01 52.6 23/01/2014 04:11 53.7 24/01/2014 05:16 55.2 25/01/2014 06:21 55.9 20/01/2014 01:01 63.7 21/01/2014 02:01 53.6 22/01/2014 03:16 52.5 22/01/2014 04:16 53.9 24/01/2014 05:21 55.1 25/01/2014 06:21 57.5 20/01/2014 01:11 54.3 21/01/2014 02:15 53.8 22/01/2014 03:15 52.5 23/01/2014 04:21 53.7 24/01/2014 05:36 56.1 25/01/2014 06:31 57.2 20/01/2014 01:15 64.3 21/01/2014 02:21 53.8 22/01/2014 03:31 52.4 23/01/2014 04:31 53.4 24/01/2014 05:36 56.1 25/01/2014 06:41 57.2 20/01/2014 01:21 53.8 21/01/2014 02:26 53.7 22/01/2014 03:31 52.4 23/01/2014 04:31 53.4 24/01/2014 05:36 56.1 25/01/2014 06:45 57.7 20/01/2014 01:31 53.4 21/01/2014 02:31 53.3 22/01/2014 03:31 52.4 23/01/2014 04:45 64.2 24/01/2014 05:41 55.7 25/01/2014 06:45 57.7 20/01/2014 01:31 53.4 21/01/2014 02:41 53.8 22/01/2014 03:31 52.4 23/01/2014 04:45 64.2 24/01/2014 05:65 65.6 25/01/2014 06:45 57.7 20/01/2014 01:31 53.4 21/01/2014 02:41 52.8 22/01/2014 03:31 52.4 23/01/2014 04:45 64.2 24/01/2014 05:65 65.6 25/01/2014 06:45 57.7 20/01/2014 01:31 53.4 21/01/2014 02:41 52.8 22/01/2014 03:45 52.7 23/01/2014 04:45 64.2 24/01/2014 05:65 65.6 25/01/2014 06:45 57.7 20/01/2014 01:36 53.0 21/01/2014 02:41 52.8 22/01/2014 03:46 52.7 23/01/2014 04:51 56.2	20/01/2014 00:21 55.4	21/01/2014 01:26 54.1	22/01/2014 02:31 53.3	23/01/2014 03:36 53.8	24/01/2014 04:41 55.2	25/01/2014 05:46 55.9
20/01/2014 00:36 54.4 21/01/2014 01:41 53.1 22/01/2014 02:46 52.9 23/01/2014 03:51 54.7 24/01/2014 04:56 54.2 25/01/2014 06:01 57.0 20/01/2014 00:45 64.6 21/01/2014 01:51 53.8 22/01/2014 02:56 52.6 23/01/2014 03:56 54.0 24/01/2014 05:06 54.0 25/01/2014 06:15 56.8 20/01/2014 00:51 54.2 21/01/2014 01:56 52.8 22/01/2014 02:56 52.6 23/01/2014 04:01 54.1 24/01/2014 05:06 54.0 25/01/2014 06:15 56.8 20/01/2014 00:56 54.5 21/01/2014 01:56 52.8 22/01/2014 03:01 52.6 23/01/2014 04:06 54.1 24/01/2014 05:01 54.9 25/01/2014 06:16 56.3 20/01/2014 01:01 53.9 21/01/2014 02:05 65.2 6 22/01/2014 03:01 65.5 2 22/01/2014 03:01 65.5 2 25/01/2014 06:21 65.7 20/01/2014 01:01 65.3 7 21/01/2014 02:01 65.6 2 22/01/2014 03:01 65.5 2 22/01/2014 03:01 65.5 2 23/01/2014 04:11 53.7 24/01/2014 05:01 65.2 25/01/2014 06:21 65.5 2 25/01/2014 06:21 65.7 20/01/2014 01:01 65.3 7 21/01/2014 02:01 65.6 6 22/01/2014 03:01 65.5 5 23/01/2014 04:21 53.7 24/01/2014 05:26 54.8 25/01/2014 06:31 57.2 25/01/2014 01:01 65.3 2 21/01/2014 02:21 53.8 22/01/2014 03:21 65.5 2 23/01/2014 04:26 53.9 24/01/2014 05:31 64.4 25/01/2014 06:31 65.2 20/01/2014 01:16 65.3 21/01/2014 02:26 53.7 22/01/2014 03:31 52.4 23/01/2014 04:36 54.9 24/01/2014 05:31 65.1 25/01/2014 06:46 58.3 20/01/2014 01:26 63.5 21/01/2014 02:31 63.3 22/01/2014 03:31 52.4 23/01/2014 04:41 64.2 24/01/2014 05:41 55.7 25/01/2014 06:46 58.3 20/01/2014 01:36 63.0 21/01/2014 02:31 63.3 22/01/2014 03:31 62.5 23/01/2014 04:41 64.1 24/01/2014 05:66 66.6 25/01/2014 06:46 58.7 20/01/2014 01:36 63.0 21/01/2014 02:41 52.8 22/01/2014 03:46 52.7 23/01/2014 04:51 56.2 24/01/2014 05:56 66.6 25/01/2014 06:56 57.7 20/01/2014 01:36 63.0 21/01/2014 02:41 52.8 22/01/2014 03:46 52.7 23/01/2014 04:51 56.2 24/01/2014 05:56 56.6 25/01/2014 23:01 58.0 22/01/2014 03:46 52.7 23/01/2014 04:51 56.2 24/01/2014 05:56 56.6 65.6 25/01/2014 23:01 58.0 22/01/2014 03:46 52.7 23/01/2014 04:51 56.2 24/01/2014 05:56 56.6 65.6 25/01/2014 23:01 58.0 22/01/2014 03:46 52.7 23/01/2014 04:51 56.2 24/01/2014 05:56 56.6 65.0 25/01/2014 23:01 58.0 22/						
20/01/2014 00:46 54.6 21/01/2014 01:51 53.8 22/01/2014 02:56 52.6 22/01/2014 04:01 54.1 24/01/2014 05:06 54.0 25/01/2014 06:11 56.8 22/01/2014 03:06 52.6 22/01/2014 03:06 52.6 22/01/2014 03:06 52.6 22/01/2014 03:06 52.6 22/01/2014 03:06 52.6 22/01/2014 03:06 52.6 22/01/2014 03:06 52.6 22/01/2014 03:06 52.6 22/01/2014 03:06 52.6 22/01/2014 03:06 52.6 22/01/2014 03:06 52.6 22/01/2014 03:06 52.6 22/01/2014 03:06 52.6 22/01/2014 03:06 52.6 22/01/2014 03:06 52.6 22/01/2014 03:06 52.5 23/01/2014 04:06 53.9 24/01/2014 05:21 55.1 25/01/2014 06:26 57.5 20/01/2014 01:11 54.3 21/01/2014 02:16 53.6 22/01/2014 03:16 52.5 23/01/2014 04:21 53.7 24/01/2014 05:26 54.8 25/01/2014 06:26 57.8 20/01/2014 01:11 54.3 21/01/2014 02:21 53.8 22/01/2014 03:06 53.2 23/01/2014 04:26 53.9 24/01/2014 05:36 56.1 25/01/2014 06:46 57.8 20/01/2014 01:16 54.3 21/01/2014 02:26 53.7 22/01/2014 03:31 52.4 23/01/2014 04:36 54.9 24/01/2014 05:36 56.1 25/01/2014 06:46 58.3 20/01/2014 01:31 53.4 21/01/2014 02:36 53.3 22/01/2014 03:36 52.5 23/01/2014 04:46 54.9 24/01/2014 05:46 55.8 25/01/2014 06:46 57.7 20/01/2014 01:36 53.0 21/01/2014 02:41 52.8 22/01/2014 03:46 52.7 23/01/2014 04:51 56.2 24/01/2014 05:56 56.6 25/01/2014 06:56 57.7 25/01/2014 02:41 52.8 22/01/2014 03:46 52.7 23/01/2014 04:51 56.2 24/01/2014 05:56 56.6 25/01/2014 23:01 58.0	20/01/2014 00:36 54.4	21/01/2014 01:41 53.1	22/01/2014 02:46 52.9	23/01/2014 03:51 54.7	24/01/2014 04:56 54.2	25/01/2014 06:01 57.0
20/01/2014 00:51 54.2 21/01/2014 01:56 52.8 22/01/2014 03:01 52.6 22/01/2014 04:06 54.1 24/01/2014 05:11 54.9 25/01/2014 06:16 56.3 20/01/2014 01:056 54.5 21/01/2014 02:06 52.6 22/01/2014 03:11 53.1 23/01/2014 04:16 53.9 24/01/2014 05:16 55.2 25/01/2014 06:26 57.5 20/01/2014 01:06 53.7 21/01/2014 02:06 52.6 22/01/2014 03:16 52.5 23/01/2014 04:16 53.9 24/01/2014 05:26 54.8 25/01/2014 06:26 57.5 20/01/2014 01:06 53.7 21/01/2014 02:16 53.6 22/01/2014 03:16 52.5 23/01/2014 04:21 53.7 24/01/2014 05:26 54.8 25/01/2014 06:31 57.2 20/01/2014 01:16 54.3 21/01/2014 02:21 53.8 22/01/2014 03:26 53.5 23/01/2014 04:26 53.9 24/01/2014 05:31 54.4 25/01/2014 06:36 57.8 22/01/2014 01:26 54.3 21/01/2014 02:26 53.7 22/01/2014 03:31 52.4 23/01/2014 04:36 54.9 24/01/2014 05:41 55.7 25/01/2014 06:46 58.3 20/01/2014 01:36 53.4 21/01/2014 02:36 53.3 22/01/2014 03:36 52.5 23/01/2014 04:41 54.2 24/01/2014 05:41 55.7 25/01/2014 06:46 58.3 20/01/2014 01:36 53.0 21/01/2014 02:36 53.3 22/01/2014 03:46 52.7 23/01/2014 04:46 54.1 24/01/2014 05:66 56.6 25/01/2014 06:56 57.7 20/01/2014 01:36 53.0 21/01/2014 02:41 52.8 22/01/2014 03:46 52.7 23/01/2014 04:51 56.2 24/01/2014 05:56 56.6						
20/01/2014 01:01 53.9 21/01/2014 02:06 52.6 22/01/2014 03:11 53.1 23/01/2014 04:16 53.9 24/01/2014 05:21 55.1 25/01/2014 06:26 57.5 20/01/2014 01:10 653.7 21/01/2014 02:16 53.6 22/01/2014 03:16 52.5 23/01/2014 04:21 53.7 24/01/2014 05:26 54.8 25/01/2014 06:36 57.8 20/01/2014 01:11 54.3 21/01/2014 02:16 53.8 22/01/2014 03:21 52.5 23/01/2014 04:26 53.9 24/01/2014 05:36 56.1 25/01/2014 06:36 57.8 20/01/2014 01:21 53.8 21/01/2014 02:26 53.7 22/01/2014 03:31 52.4 23/01/2014 04:36 54.9 24/01/2014 05:36 56.1 25/01/2014 06:36 58.3 20/01/2014 01:31 53.4 21/01/2014 02:36 53.3 22/01/2014 03:31 52.4 23/01/2014 04:36 54.9 24/01/2014 05:41 55.7 25/01/2014 06:46 58.3 20/01/2014 01:31 53.4 21/01/2014 02:36 53.3 22/01/2014 03:41 52.6 23/01/2014 04:41 54.2 24/01/2014 05:46 55.8 25/01/2014 06:56 57.7 20/01/2014 01:36 53.0 21/01/2014 02:41 52.8 22/01/2014 03:46 52.7 23/01/2014 04:51 56.2 24/01/2014 05:66 56.6 25/01/2014 23:01 58.0	20/01/2014 00:51 54.2	21/01/2014 01:56 52.8	22/01/2014 03:01 52.6	23/01/2014 04:06 54.1	24/01/2014 05:11 54.9	25/01/2014 06:16 56.3
20/01/2014 01:06 53.7 21/01/2014 02:11 54.0 22/01/2014 03:16 52.5 23/01/2014 04:21 53.7 24/01/2014 05:26 54.8 25/01/2014 06:31 57.2 20/01/2014 01:11 54.3 21/01/2014 02:15 53.8 22/01/2014 03:26 53.2 23/01/2014 04:26 53.9 24/01/2014 05:31 54.4 25/01/2014 06:31 57.2 20/01/2014 01:16 54.3 21/01/2014 02:21 53.8 22/01/2014 03:26 53.2 23/01/2014 04:31 53.4 24/01/2014 05:36 56.1 25/01/2014 06:41 57.2 20/01/2014 01:26 53.5 21/01/2014 02:26 53.7 22/01/2014 03:31 52.4 23/01/2014 04:36 54.9 24/01/2014 05:41 55.7 25/01/2014 06:46 58.3 20/01/2014 01:31 53.4 21/01/2014 02:36 53.3 22/01/2014 03:41 52.6 23/01/2014 04:41 54.2 24/01/2014 05:46 55.8 25/01/2014 06:56 57.7 20/01/2014 01:36 53.0 21/01/2014 02:41 52.8 22/01/2014 03:46 52.7 23/01/2014 04:41 54.2 24/01/2014 05:56 56.6 25/01/2014 06:56 57.7 20/01/2014 01:36 53.0 21/01/2014 02:41 52.8 22/01/2014 03:46 52.7 23/01/2014 04:51 56.2 24/01/2014 05:56 56.6						
20/01/2014 01:16 54.3 21/01/2014 02:21 53.8 22/01/2014 03:26 53.2 23/01/2014 04:31 53.4 24/01/2014 05:36 56.1 25/01/2014 06:41 57.2 20/01/2014 01:21 53.8 21/01/2014 02:21 53.8 22/01/2014 03:31 52.4 23/01/2014 04:36 54.9 24/01/2014 05:41 55.7 25/01/2014 06:64 58.3 20/01/2014 01:36 53.5 21/01/2014 02:31 53.9 22/01/2014 03:36 52.5 23/01/2014 04:41 54.2 24/01/2014 05:46 55.8 25/01/2014 06:56 57.7 20/01/2014 01:36 53.0 21/01/2014 02:31 53.9 22/01/2014 03:41 52.6 23/01/2014 04:46 54.1 24/01/2014 05:51 55.7 25/01/2014 06:56 57.7 20/01/2014 01:36 53.0 21/01/2014 02:41 52.8 22/01/2014 03:46 52.7 23/01/2014 04:45 56.2 24/01/2014 05:56 56.6 25/01/2014 23:01 58.0	20/01/2014 01:06 53.7	21/01/2014 02:11 54.0	22/01/2014 03:16 52.5	23/01/2014 04:21 53.7	24/01/2014 05:26 54.8	25/01/2014 06:31 57.2
20/01/2014 01:21 53.8 21/01/2014 02:26 53.7 22/01/2014 03:31 52.4 23/01/2014 04:36 54.9 24/01/2014 05:41 55.7 25/01/2014 06:46 58.3 20/01/2014 01:36 53.5 21/01/2014 02:36 53.3 22/01/2014 03:36 52.5 23/01/2014 04:41 54.2 24/01/2014 05:46 55.8 25/01/2014 06:56 57.7 20/01/2014 01:36 53.0 21/01/2014 02:36 53.3 22/01/2014 03:46 52.7 23/01/2014 04:45 54.1 24/01/2014 05:56 56.6 25/01/2014 06:56 57.7 20/01/2014 01:36 53.0 21/01/2014 02:34 52.8 22/01/2014 03:46 52.7 23/01/2014 04:51 56.2 24/01/2014 05:56 56.6						
20/01/2014 01:31 53.4 21/01/2014 02:36 53.3 22/01/2014 03:41 52.6 23/01/2014 04:46 54.1 24/01/2014 05:51 55.7 25/01/2014 06:56 57.7 20/01/2014 01:36 53.0 21/01/2014 02:41 52.8 22/01/2014 03:46 52.7 23/01/2014 04:51 56.2 24/01/2014 05:56 56.6 25/01/2014 23:01 58.0	20/01/2014 01:21 53.8	21/01/2014 02:26 53.7	22/01/2014 03:31 52.4	23/01/2014 04:36 54.9	24/01/2014 05:41 55.7	25/01/2014 06:46 58.3
20/01/2014 01:36 53.0 21/01/2014 02:41 52.8 22/01/2014 03:46 52.7 23/01/2014 04:51 56.2 24/01/2014 05:56 56.6 25/01/2014 23:01 58.0						
20/01/2014 01:41 55.5 21/01/2014 02:46 52.7 22/01/2014 03:51 52.6 23/01/2014 04:56 53.4 24/01/2014 06:01 57.0 25/01/2014 23:06 56.8	20/01/2014 01:36 53.0	21/01/2014 02:41 52.8	22/01/2014 03:46 52.7	23/01/2014 04:51 56.2	24/01/2014 05:56 56.6	25/01/2014 23:01 58.0
	20/01/2014 01:41 55.5	21/01/2014 02:46 52.7	22/01/2014 03:51 52.6	23/01/2014 04:56 53.4	24/01/2014 06:01 57.0	25/01/2014 23:06 56.8

Continuous Noise Monitoring 25/01/2014 23:11 56.7	Data ACL3 (City Hall) 27/01/2014 00:16 57.9	28/01/2014 01:21 54.3	29/01/2014 02:26 56.8	30/01/2014 03:31 54.1
25/01/2014 23:16 57.1	27/01/2014 00:21 55.2	28/01/2014 01:26 54.6	29/01/2014 02:31 55.7	30/01/2014 03:36 55.5
25/01/2014 23:21 56.9 25/01/2014 23:26 57.5	27/01/2014 00:26 55.4 27/01/2014 00:31 55.1	28/01/2014 01:31 53.6 28/01/2014 01:36 53.6	29/01/2014 02:36 54.7 29/01/2014 02:41 55.0	30/01/2014 03:41 54.1 30/01/2014 03:46 54.3
25/01/2014 23:31 56.6	27/01/2014 00:36 54.9	28/01/2014 01:41 53.9	29/01/2014 02:46 54.5	30/01/2014 03:51 54.4
25/01/2014 23:36 56.7 25/01/2014 23:41 57.2	27/01/2014 00:41 55.6 27/01/2014 00:46 55.8	28/01/2014 01:46 54.7 28/01/2014 01:51 54.4	29/01/2014 02:51 54.4 29/01/2014 02:56 54.3	30/01/2014 03:56 54.2 30/01/2014 04:01 53.8
25/01/2014 23:46 56.8	27/01/2014 00:51 54.7	28/01/2014 01:56 54.6	29/01/2014 03:01 54.9	30/01/2014 04:01 53:0
25/01/2014 23:51 56.7	27/01/2014 00:56 54.4	28/01/2014 02:01 54.2	29/01/2014 03:06 54.6	30/01/2014 04:11 53.9
25/01/2014 23:56 56.8 26/01/2014 00:01 56.7	27/01/2014 01:01 54.3 27/01/2014 01:06 54.4	28/01/2014 02:06 53.7 28/01/2014 02:11 55.4	29/01/2014 03:11 55.0 29/01/2014 03:16 55.5	30/01/2014 04:16 54.7 30/01/2014 04:21 54.4
26/01/2014 00:06 56.4	27/01/2014 01:11 53.8	28/01/2014 02:16 56.1	29/01/2014 03:21 54.8	30/01/2014 04:26 54.1
26/01/2014 00:11 55.8 26/01/2014 00:16 56.7	27/01/2014 01:16 54.3 27/01/2014 01:21 54.4	28/01/2014 02:21 54.2 28/01/2014 02:26 53.8	29/01/2014 03:26 55.3 29/01/2014 03:31 54.3	30/01/2014 04:31 57.1 30/01/2014 04:36 54.5
26/01/2014 00:21 55.8	27/01/2014 01:26 53.7	28/01/2014 02:31 53.5	29/01/2014 03:36 55.1	30/01/2014 04:41 54.4
26/01/2014 00:26 55.6 26/01/2014 00:31 54.9	27/01/2014 01:31 53.3 27/01/2014 01:36 54.6	28/01/2014 02:36 53.4 28/01/2014 02:41 53.6	29/01/2014 03:41 55.3 29/01/2014 03:46 59.4	30/01/2014 04:46 54.5 30/01/2014 04:51 55.6
26/01/2014 00:36 55.4	27/01/2014 01:41 54.4	28/01/2014 02:46 53.7	29/01/2014 03:51 57.2	30/01/2014 04:56 55.5
26/01/2014 00:41 55.8 26/01/2014 00:46 55.4	27/01/2014 01:46 55.6 27/01/2014 01:51 54.1	28/01/2014 02:51 54.1 28/01/2014 02:56 53.4	29/01/2014 03:56 54.5 29/01/2014 04:01 54.1	30/01/2014 05:01 55.4 30/01/2014 05:06 55.5
26/01/2014 00:51 55.2	27/01/2014 01:56 53.8	28/01/2014 03:01 54.0	29/01/2014 04:06 54.4	30/01/2014 05:00 55:5
26/01/2014 00:56 54.7	27/01/2014 02:01 54.8	28/01/2014 03:06 54.1	29/01/2014 04:11 54.7	30/01/2014 05:16 55.9
26/01/2014 01:01 54.9 26/01/2014 01:06 55.0	27/01/2014 02:06 54.5 27/01/2014 02:11 54.6	28/01/2014 03:11 54.1 28/01/2014 03:16 53.7	29/01/2014 04:16 54.3 29/01/2014 04:21 54.8	30/01/2014 05:21 55.3 30/01/2014 05:26 55.5
26/01/2014 01:11 55.4	27/01/2014 02:16 54.3	28/01/2014 03:21 55.1	29/01/2014 04:26 55.0	30/01/2014 05:31 55.4
26/01/2014 01:16 54.6 26/01/2014 01:21 54.6	27/01/2014 02:21 54.5 27/01/2014 02:26 53.9	28/01/2014 03:26 55.4 28/01/2014 03:31 54.5	29/01/2014 04:31 54.6 29/01/2014 04:36 54.2	30/01/2014 05:36 55.3 30/01/2014 05:41 56.5
26/01/2014 01:26 54.0	27/01/2014 02:31 53.8	28/01/2014 03:36 54.6	29/01/2014 04:41 55.6	30/01/2014 05:46 56.8
26/01/2014 01:31 54.2 26/01/2014 01:36 54.2	27/01/2014 02:36 54.1 27/01/2014 02:41 54.2	28/01/2014 03:41 54.4 28/01/2014 03:46 55.0	29/01/2014 04:46 54.2 29/01/2014 04:51 54.4	30/01/2014 05:51 56.5 30/01/2014 05:56 55.7
26/01/2014 01:41 54.2	27/01/2014 02:46 54.4	28/01/2014 03:51 54.2	29/01/2014 04:56 54.2	30/01/2014 06:01 58.0
26/01/2014 01:46 54.7 26/01/2014 01:51 54.5	27/01/2014 02:51 54.6 27/01/2014 02:56 53.8	28/01/2014 03:56 54.1 28/01/2014 04:01 53.2	29/01/2014 05:01 54.9 29/01/2014 05:06 54.6	30/01/2014 06:06 57.4 30/01/2014 06:11 57.8
26/01/2014 01:56 54.9	27/01/2014 02:30 53:8	28/01/2014 04:01 33:2	29/01/2014 05:00 54:0	30/01/2014 06:11 57:0
26/01/2014 02:01 55.5	27/01/2014 03:06 54.8	28/01/2014 04:11 54.0	29/01/2014 05:16 56.1	30/01/2014 06:21 57.4
26/01/2014 02:06 54.2 26/01/2014 02:11 54.8	27/01/2014 03:11 54.1 27/01/2014 03:16 54.0	28/01/2014 04:16 54.8 28/01/2014 04:21 54.9	29/01/2014 05:21 56.5 29/01/2014 05:26 55.7	30/01/2014 06:26 57.2 30/01/2014 06:31 57.5
26/01/2014 02:16 54.4	27/01/2014 03:21 53.6	28/01/2014 04:26 56.3	29/01/2014 05:31 56.3	30/01/2014 06:36 58.0
26/01/2014 02:21 54.2 26/01/2014 02:26 54.3	27/01/2014 03:26 53.8 27/01/2014 03:31 53.8	28/01/2014 04:31 55.0 28/01/2014 04:36 54.0	29/01/2014 05:36 55.4 29/01/2014 05:41 57.0	30/01/2014 06:41 59.0 30/01/2014 06:46 58.2
26/01/2014 02:31 54.6	27/01/2014 03:36 53.3	28/01/2014 04:41 54.2	29/01/2014 05:46 56.3	30/01/2014 06:51 58.0
26/01/2014 02:36 54.0 26/01/2014 02:41 54.9	27/01/2014 03:41 53.4 27/01/2014 03:46 53.3	28/01/2014 04:46 53.7 28/01/2014 04:51 54.2	29/01/2014 05:51 55.9 29/01/2014 05:56 56.5	30/01/2014 06:56 58.9 30/01/2014 23:01 57.9
26/01/2014 02:46 54.2	27/01/2014 03:51 53.1	28/01/2014 04:56 53.5	29/01/2014 06:01 56.7	30/01/2014 23:06 57.9
26/01/2014 02:51 54.1 26/01/2014 02:56 54.7	27/01/2014 03:56 53.4	28/01/2014 05:01 54.4 28/01/2014 05:06 54.3	29/01/2014 06:06 56.2 29/01/2014 06:11 56.7	30/01/2014 23:11 57.0
26/01/2014 03:01 54.7	27/01/2014 04:01 53.8 27/01/2014 04:06 53.3	28/01/2014 05:06 54:3	29/01/2014 06:11 56:7	30/01/2014 23:16 57.3 30/01/2014 23:21 57.0
26/01/2014 03:06 53.9	27/01/2014 04:11 53.7	28/01/2014 05:16 55.0	29/01/2014 06:21 56.9	30/01/2014 23:26 57.7
26/01/2014 03:11 53.7 26/01/2014 03:16 54.0	27/01/2014 04:16 54.8 27/01/2014 04:21 54.0	28/01/2014 05:21 55.5 28/01/2014 05:26 55.3	29/01/2014 06:26 56.6 29/01/2014 06:31 57.0	30/01/2014 23:31 57.9 30/01/2014 23:36 58.4
26/01/2014 03:21 54.2	27/01/2014 04:26 54.0	28/01/2014 05:31 55.1	29/01/2014 06:36 57.7	30/01/2014 23:41 57.0
26/01/2014 03:26 56.9 26/01/2014 03:31 53.6	27/01/2014 04:31 53.9 27/01/2014 04:36 53.7	28/01/2014 05:36 55.2 28/01/2014 05:41 56.7	29/01/2014 06:41 57.3 29/01/2014 06:46 58.3	30/01/2014 23:46 57.6 30/01/2014 23:51 58.3
26/01/2014 03:36 53.6	27/01/2014 04:41 53.9	28/01/2014 05:46 55.6	29/01/2014 06:51 58.0	30/01/2014 23:56 56.3
26/01/2014 03:41 53.7 26/01/2014 03:46 54.0	27/01/2014 04:46 54.0	28/01/2014 05:51 55.7	29/01/2014 06:56 58.6 29/01/2014 23:01 58.3	31/01/2014 00:01 56.1
26/01/2014 03:40 54.0	27/01/2014 04:51 53.7 27/01/2014 04:56 54.4	28/01/2014 05:56 56.0 28/01/2014 06:01 57.1	29/01/2014 23:01 58:3	31/01/2014 00:06 56.6 31/01/2014 00:11 55.9
26/01/2014 03:56 53.6	27/01/2014 05:01 54.2	28/01/2014 06:06 56.8	29/01/2014 23:11 57.8	31/01/2014 00:16 56.5
26/01/2014 04:01 53.8 26/01/2014 04:06 54.2	27/01/2014 05:06 54.3 27/01/2014 05:11 55.3	28/01/2014 06:11 60.1 28/01/2014 06:16 57.1	29/01/2014 23:16 57.5 29/01/2014 23:21 57.1	31/01/2014 00:21 56.4 31/01/2014 00:26 57.1
26/01/2014 04:11 55.0	27/01/2014 05:16 55.4	28/01/2014 06:21 57.0	29/01/2014 23:26 57.3	31/01/2014 00:31 55.8
26/01/2014 04:16 55.5 26/01/2014 04:21 55.3	27/01/2014 05:21 54.6 27/01/2014 05:26 55.7	28/01/2014 06:26 57.1 28/01/2014 06:31 58.4	29/01/2014 23:31 56.8 29/01/2014 23:36 56.7	31/01/2014 00:36 56.2 31/01/2014 00:41 55.0
26/01/2014 04:26 54.0	27/01/2014 05:31 55.8	28/01/2014 06:36 58.3	29/01/2014 23:41 56.1	31/01/2014 00:46 55.3
26/01/2014 04:31 55.4 26/01/2014 04:36 54.3	27/01/2014 05:36 55.1 27/01/2014 05:41 56.1	28/01/2014 06:41 57.5 28/01/2014 06:46 57.6	29/01/2014 23:46 56.6 29/01/2014 23:51 56.3	31/01/2014 00:51 54.8 31/01/2014 00:56 55.0
26/01/2014 04:30 54.5	27/01/2014 05:46 56.2	28/01/2014 06:46 37:6	29/01/2014 23:51 56:5	31/01/2014 00:00 55:0
26/01/2014 04:46 54.5	27/01/2014 05:51 55.8	28/01/2014 06:56 59.0	30/01/2014 00:01 56.0	31/01/2014 01:06 55.0
26/01/2014 04:51 54.9 26/01/2014 04:56 55.3	27/01/2014 05:56 56.2 27/01/2014 06:01 55.9	28/01/2014 23:01 59.6 28/01/2014 23:06 58.4	30/01/2014 00:06 56.8 30/01/2014 00:11 55.9	31/01/2014 01:11 55.1 31/01/2014 01:16 55.6
26/01/2014 05:01 55.1	27/01/2014 06:06 56.5	28/01/2014 23:11 59.5	30/01/2014 00:16 56.5	31/01/2014 01:21 54.5
26/01/2014 05:06 55.5 26/01/2014 05:11 55.4	27/01/2014 06:11 56.1 27/01/2014 06:16 56.8	28/01/2014 23:16 57.2 28/01/2014 23:21 58.2	30/01/2014 00:21 55.3 30/01/2014 00:26 56.3	31/01/2014 01:26 54.6 31/01/2014 01:31 54.8
26/01/2014 05:16 55.5	27/01/2014 06:21 57.1	28/01/2014 23:26 53.3	30/01/2014 00:31 56.3	31/01/2014 01:36 54.6
26/01/2014 05:21 56.9 26/01/2014 05:26 55.7	27/01/2014 06:26 56.4 27/01/2014 06:31 57.0	28/01/2014 23:31 57.9 28/01/2014 23:36 57.6	30/01/2014 00:36 55.6 30/01/2014 00:41 55.5	31/01/2014 01:41 58.0 31/01/2014 01:46 55.2
26/01/2014 05:31 56.1	27/01/2014 06:31 37:0	28/01/2014 23:41 57.2	30/01/2014 00:41 53:5	31/01/2014 01:40 33:2
26/01/2014 05:36 55.6 26/01/2014 05:41 56.0	27/01/2014 06:41 57.9 27/01/2014 06:46 57.8	28/01/2014 23:46 57.0 28/01/2014 23:51 56.9	30/01/2014 00:51 55.0 30/01/2014 00:56 55.2	31/01/2014 01:56 56.9 31/01/2014 02:01 54.8
26/01/2014 05:46 55.4	27/01/2014 06:51 58.3	28/01/2014 23:56 57.5	30/01/2014 00:36 33:2	31/01/2014 02:06 55.1
26/01/2014 05:51 56.3	27/01/2014 06:56 59.2	29/01/2014 00:01 57.6	30/01/2014 01:06 55.6	31/01/2014 02:11 55.4
26/01/2014 05:56 57.1 26/01/2014 06:01 55.8	27/01/2014 23:01 57.7 27/01/2014 23:06 58.2	29/01/2014 00:06 57.0 29/01/2014 00:11 56.8	30/01/2014 01:11 54.8 30/01/2014 01:16 54.4	31/01/2014 02:16 54.8 31/01/2014 02:21 54.7
26/01/2014 06:06 57.1	27/01/2014 23:11 56.7	29/01/2014 00:16 56.5	30/01/2014 01:21 55.3	31/01/2014 02:26 54.8
26/01/2014 06:11 56.8 26/01/2014 06:16 56.6	27/01/2014 23:16 57.2 27/01/2014 23:21 58.0	29/01/2014 00:21 56.4 29/01/2014 00:26 57.4	30/01/2014 01:26 54.6 30/01/2014 01:31 54.6	31/01/2014 02:31 54.7 31/01/2014 02:36 54.8
26/01/2014 06:21 56.3	27/01/2014 23:26 58.0	29/01/2014 00:31 56.2	30/01/2014 01:36 54.6	31/01/2014 02:41 54.7
26/01/2014 06:26 55.6 26/01/2014 06:31 55.7	27/01/2014 23:31 57.9 27/01/2014 23:36 57.5	29/01/2014 00:36 55.9 29/01/2014 00:41 55.5	30/01/2014 01:41 54.9 30/01/2014 01:46 54.2	31/01/2014 02:46 54.2 31/01/2014 02:51 54.8
26/01/2014 06:36 56.1	27/01/2014 23:41 56.9	29/01/2014 00:41 33:3	30/01/2014 01:40 34:2	31/01/2014 02:56 54.3
26/01/2014 06:41 56.3	27/01/2014 23:46 57.4	29/01/2014 00:51 54.7	30/01/2014 01:56 55.0	31/01/2014 03:01 54.9 31/01/2014 03:06 54.6
26/01/2014 06:46 55.9 26/01/2014 06:51 56.3	27/01/2014 23:51 56.4 27/01/2014 23:56 55.4	29/01/2014 00:56 56.0 29/01/2014 01:01 58.0	30/01/2014 02:01 55.1 30/01/2014 02:06 55.5	31/01/2014 03:06 54.6 31/01/2014 03:11 54.8
26/01/2014 06:56 56.5	28/01/2014 00:01 56.7	29/01/2014 01:06 55.8	30/01/2014 02:11 54.4	31/01/2014 03:16 54.6
26/01/2014 23:01 57.4 26/01/2014 23:06 57.6	28/01/2014 00:06 56.2 28/01/2014 00:11 55.8	29/01/2014 01:11 55.3 29/01/2014 01:16 54.8	30/01/2014 02:16 54.5 30/01/2014 02:21 55.2	31/01/2014 03:21 55.2 31/01/2014 03:26 56.1
26/01/2014 23:11 57.1	28/01/2014 00:16 56.2	29/01/2014 01:21 55.0	30/01/2014 02:26 54.8	31/01/2014 03:31 55.1
26/01/2014 23:16 58.2 26/01/2014 23:21 57.6	28/01/2014 00:21 56.2 28/01/2014 00:26 55.1	29/01/2014 01:26 56.8 29/01/2014 01:31 54.8	30/01/2014 02:31 54.2 30/01/2014 02:36 54.3	31/01/2014 03:36 55.1 31/01/2014 03:41 55.2
26/01/2014 23:26 57.0	28/01/2014 00:31 55.5	29/01/2014 01:36 54.3	30/01/2014 02:41 54.6	31/01/2014 03:46 55.5
26/01/2014 23:31 58.8 26/01/2014 23:36 58.2	28/01/2014 00:36 55.3 28/01/2014 00:41 55.5	29/01/2014 01:41 54.8 29/01/2014 01:46 54.6	30/01/2014 02:46 54.6 30/01/2014 02:51 54.5	31/01/2014 03:51 54.2 31/01/2014 03:56 55.1
26/01/2014 23:36 58.2 26/01/2014 23:41 58.1	28/01/2014 00:41 55.5 28/01/2014 00:46 55.2	29/01/2014 01:46 54.6	30/01/2014 02:51 54.5	31/01/2014 03:56 55.1
26/01/2014 23:46 57.3	28/01/2014 00:51 54.7	29/01/2014 01:56 55.3	30/01/2014 03:01 54.2	31/01/2014 04:06 54.4
26/01/2014 23:51 58.0 26/01/2014 23:56 56.6	28/01/2014 00:56 54.6 28/01/2014 01:01 55.7	29/01/2014 02:01 55.0 29/01/2014 02:06 54.7	30/01/2014 03:06 54.8 30/01/2014 03:11 55.5	31/01/2014 04:11 54.4 31/01/2014 04:16 54.8
27/01/2014 00:01 56.2	28/01/2014 01:06 54.7	29/01/2014 02:11 55.5	30/01/2014 03:16 54.8	31/01/2014 04:21 54.7
27/01/2014 00:06 55.7 27/01/2014 00:11 55.7	28/01/2014 01:11 54.3 28/01/2014 01:16 55.0	29/01/2014 02:16 55.2 29/01/2014 02:21 54.6	30/01/2014 03:21 54.9 30/01/2014 03:26 55.0	31/01/2014 04:26 56.5 31/01/2014 04:31 57.0
	<u>-</u>		-	•

31/01/2014 04:36 54.4
31/01/2014 04:46 54.2
31/01/2014 04:46 54.2
31/01/2014 04:56 54.6
31/01/2014 05:06 54.5
31/01/2014 05:06 54.5
31/01/2014 05:06 54.5
31/01/2014 05:16 55.1
31/01/2014 05:16 55.3
31/01/2014 05:21 55.8
31/01/2014 05:21 55.8
31/01/2014 05:36 55.2
31/01/2014 05:36 55.2
31/01/2014 05:36 55.2
31/01/2014 05:36 55.2
31/01/2014 05:36 55.2
31/01/2014 05:36 55.3
31/01/2014 05:36 55.3
31/01/2014 05:41 54.5
31/01/2014 06:06 57.3
31/01/2014 06:06 57.3
31/01/2014 06:06 55.3
31/01/2014 06:06 55.3
31/01/2014 06:06 55.3
31/01/2014 06:06 55.3
31/01/2014 06:06 55.3
31/01/2014 06:06 55.3
31/01/2014 06:06 55.3
31/01/2014 06:06 55.3
31/01/2014 06:06 55.3
31/01/2014 06:06 55.3
31/01/2014 06:06 55.3
31/01/2014 06:06 55.6
31/01/2014 06:06 56.6
31/01/2014 06:06 56.6
31/01/2014 23:01 56.7
31/01/2014 23:01 56.7
31/01/2014 23:01 56.7
31/01/2014 23:11 56.7
31/01/2014 23:21 65.0
31/01/2014 23:31 56.0

31/01/2014 23:36 56.2 31/01/2014 23:41 55.7 31/01/2014 23:46 56.3 31/01/2014 23:51 56.4 31/01/2014 23:56 55.4





After checking work activities of contractor HK/2012/08, it was found that no major noisy activities were performed during the recorded period. Flag raising ceremony near the lower block of City Hall was observed on 13 Jan 2014. As the exceedances were non-continuous, they were considered as non-project related and contributed by the ceremony and nearby traffic.

After checking work activities of contractor HK/2012/08, it was found that no major noisy activities were performed during the recorded period. Lifting works for City Hall's renovation were observed during the monitoring period and the exceedance was not continuous. As such, the exceedance was not contributed by Project works and considered as non-project related.

Appendix 5.3

Air Quality Monitoring Results and Graphical Presentations



Location: ACL1 - City Hall

Report on 24-hour TSP monitoring Action Level (μ g/m3) - 163 Limit Level (μ g/m3) - 260

Date	Sampling	Weather		Filter Weigl	ht, g	Elapse Tim	Elapse Time, hr		Flo	w Rate, m ³ /	min	Total	TSP Level,
	Time	Condition	paper no.	Initial	Final	Initial	Final	Time, hr	Initial, Q _{si}	Final, Q _{sf}	Average	Volume, m ³	μg/m³
03-Jan-14	08:00	Fine	005978	2.6291	2.8566	1936.10	1960.10	24.00	1.29	1.28	1.29	1851	123
09-Jan-14	08:00	Cloudy	005995	2.6349	2.8305	1963.09	1987.09	24.00	1.29	1.30	1.30	1866	105
15-Jan-14	08:00	Fine	006001	2.6211	2.7568	1990.09	2014.09	24.00	1.30	1.30	1.30	1870	73
20-Jan-14	08:00	Fine	007426	2.6665	2.9209	2017.09	2041.09	24.00	1.34	1.34	1.34	1925	132
24-Jan-14	08:00	Fine	006372	2.6112	2.7260	2044.09	2068.09	24.00	1.33	1.33	1.33	1921	60
29-Jan-14	08:00	Fine	006335	2.6276	2.7303	2071.09	2095.09	24.00	1.25	1.25	1.25	1799	57

Report on 1-hour TSP monitoring Action Level (μ g/m3) - 460 Limit Level (μ g/m3) - 500

Date	Sampling	Weather	Filter	Filter Weig	ht, g	Elapse Tim	e, hr	Sampling	Flo	w Rate, m ³ /	min	Total	TSP Level,
	Time	Condition	paper no.	Initial	Final	Initial	Final	Time, hr	Initial, Q _{si}	Final, Q _{sf}	Average	Volume, m ³	μg/m³
04-Jan-14	08:34	Fine	006013	2.6311	2.6469	1960.10	1961.10	1.00	1.29	1.28	1.29	77	205
04-Jan-14	09:42	Fine	006012	2.6367	2.6539	1961.10	1962.10	1.00	1.29	1.28	1.29	77	223
04-Jan-14	10:50	Fine	005813	2.7783	2.7916	1962.10	1963.10	1.00	1.29	1.28	1.29	77	172
10-Jan-14	08:05	Cloudy	006006	2.6154	2.6305	1987.09	1988.09	1.00	1.30	1.30	1.30	78	194
10-Jan-14	09:12	Cloudy	006005	2.6136	2.6272	1988.09	1989.09	1.00	1.30	1.30	1.30	78	175
10-Jan-14	10:18	Cloudy	006004	2.6444	2.6592	1989.09	1990.09	1.00	1.30	1.30	1.30	78	190
16-Jan-14	10:55	Fine	006330	2.6268	2.6340	2014.09	2015.09	1.00	1.30	1.30	1.30	78	92
16-Jan-14	13:00	Fine	006322	2.6212	2.6293	2015.09	2016.09	1.00	1.30	1.30	1.30	78	104
16-Jan-14	14:13	Fine	007801	2.6062	2.6131	2016.09	2017.09	1.00	1.30	1.30	1.30	78	89
21-Jan-14	08:07	Fine	006377	2.6019	2.6159	2041.09	2042.09	1.00	1.34	1.34	1.34	80	174
21-Jan-14	09:13	Fine	006376	2.5874	2.6008	2042.09	2043.09	1.00	1.34	1.34	1.34	80	167
21-Jan-14	10:20	Fine	006375	2.5983	2.6103	2043.09	2044.09	1.00	1.34	1.34	1.34	80	150
25-Jan-14	08:07	Cloudy	006331	2.6150	2.6215	2068.09	2069.09	1.00	1.33	1.33	1.33	80	81
25-Jan-14	09:13	Cloudy	006332	2.5911	2.5981	2069.09	2070.09	1.00	1.33	1.33	1.33	80	88
25-Jan-14	10:20	Cloudy	006334	2.6023	2.6069	2070.09	2071.09	1.00	1.33	1.33	1.33	80	58
30-Jan-14	08:05	Fine	007903	2.8434	2.8495	2095.09	2096.09	1.00	1.29	1.29	1.29	77	79
30-Jan-14	09:11	Fine	007904	2.8355	2.8418	2096.09	2097.09	1.00	1.29	1.29	1.29	77	81
30-Jan-14	10:16	Fine	007905	2.8441	2.8514	2097.09	2098.09	1.00	1.29	1.29	1.29	77	94



Location: ACL2a - Contractor HK/2012/08 Site office

Report on 24-hour TSP monitoring Action Level (μ g/m3) - 187.3 Limit Level (μ g/m3) - 260

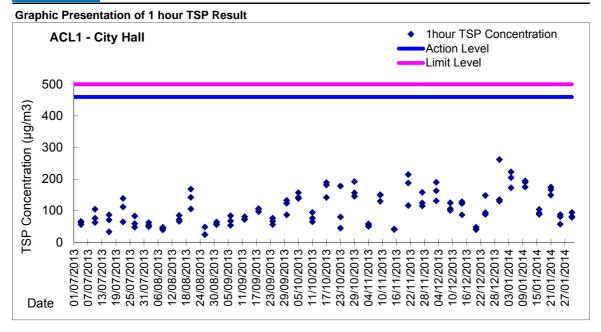
Date	Sampling	Weather		Filter Weigl	ht, g	Elapse Tim	e, hr	Sampling	Flo	w Rate, m ³ /	min	Total	TSP Level,
	Time	Condition	paper no.	Initial	Final	Initial	Final	Time, hr	Initial, Q _{si}	Final, Q _{sf}	Average	Volume, m	μg/m³
03-Jan-14	08:00	Fine	006017	2.6279	2.8749	1210.75	1234.75	24.00	1.14	1.13	1.14	1635	151
09-Jan-14	08:00	Cloudy	007420	2.6692	2.8820	1237.74	1261.74	24.00	1.15	1.15	1.15	1658	128
15-Jan-14	08:00	Fine	007603	2.6516	2.8260	1264.75	1288.75	24.00	1.16	1.15	1.16	1665	105
21-Jan-14	13:00	Fine	007739	2.6355	2.8106	1298.33	1322.33	24.00	1.15	1.15	1.15	1661	105
25-Jan-14	13:00	Cloudy	007823	2.8364	2.9728	1325.33	1349.33	24.00	1.08	1.08	1.08	1560	87
29-Jan-14	08:00	Fine	007821	2.8541	2.9900	1349.33	1373.33	24.00	1.14	1.14	1.14	1646	83

^{*} Due to lack of electricity supply, the 24hr TSP was rescheduled from 20 Jan 2014 to 21 Jan 2014 and from 24 Jan 2014 to 25 Jan 2014.

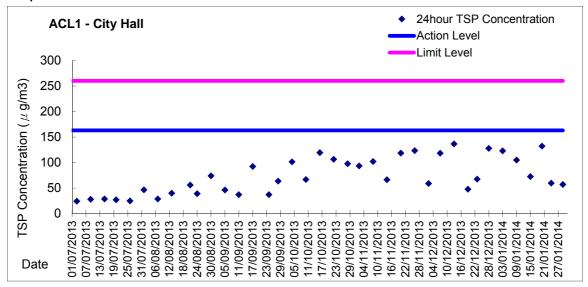
Report on 1-hour TSP monitoring Action Level (μ g/m3) - 300.1 Limit Level (μ g/m3) - 500

Date	Sampling	Weather	Filter	Filter Weig	ht, g	Elapse Tim	e, hr	Sampling	Flo	Flow Rate, m ³ /min		Total	TSP Level,
	Time	Condition	paper no.	Initial	Final	Initial	Final	Time, hr	Initial, Q _{si}	Final, Q _{sf}	Average	Volume, m ³	μ g /m³
04-Jan-14	08:30	Fine	007517	2.6327	2.6442	1234.75	1235.75	1.00	1.14	1.13	1.14	68	169
04-Jan-14	09:35	Fine	007514	2.6306	2.6423	1235.75	1236.75	1.00	1.14	1.13	1.14	68	171
04-Jan-14	10:40	Fine	006310	2.6026	2.6148	1236.75	1237.75	1.00	1.14	1.13	1.14	68	179
10-Jan-14	08:30	Cloudy	007506	2.6273	2.6310	1261.74	1262.74	1.00	1.15	1.15	1.15	69	54
10-Jan-14	09:40	Cloudy	007503	2.6426	2.6524	1262.74	1263.74	1.00	1.15	1.15	1.15	69	142
10-Jan-14	10:45	Cloudy	007500	2.6222	2.6313	1263.74	1264.74	1.00	1.15	1.15	1.15	69	132
16-Jan-14	08:35	Fine	006329	2.5960	2.6073	1288.75	1289.75	1.00	1.15	1.15	1.15	69	163
16-Jan-14	09:45	Fine	007423	2.6687	2.6808	1289.75	1290.75	1.00	1.15	1.15	1.15	69	175
16-Jan-14	10:54	Fine	007421	2.6567	2.6724	1290.75	1291.75	1.00	1.15	1.15	1.15	69	227
21-Jan-14	08:30	Fine	007496	2.6518	2.6637	1323.33	1324.33	1.00	1.15	1.15	1.15	69	172
21-Jan-14	09:36	Fine	007429	2.6831	2.6911	1324.33	1325.33	1.00	1.15	1.15	1.15	69	116
21-Jan-14	10:43	Fine	006342	2.6831	2.6942	1325.33	1326.33	1.00	1.15	1.15	1.15	69	160
25-Jan-14	08:53	Cloudy	007716	2.6381	2.6497	1322.33	1323.33	1.00	1.08	1.09	1.09	65	178
25-Jan-14	09:55	Cloudy	007687	2.6355	2.6473	1323.33	1324.33	1.00	1.08	1.09	1.09	65	181
25-Jan-14	10:58	Cloudy	007717	2.6497	2.6616	1324.33	1325.33	1.00	1.08	1.09	1.09	65	183
30-Jan-14	08:50	Fine	007741	2.6402	2.6450	1373.33	1374.33	1.00	1.14	1.14	1.14	68	70
30-Jan-14	09:52	Fine	007705	2.6370	2.6485	1374.33	1375.33	1.00	1.14	1.14	1.14	68	168
30-Jan-14	10:55	Fine	007706	2.6161	2.6275	1375.33	1376.33	1.00	1.14	1.14	1.14	68	166



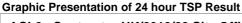


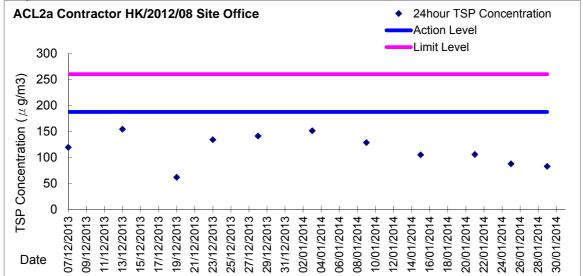
Graphic Presentation of 24 hour TSP Result





Graphic Presentation of 1 hour TSP Result 1hour TSP Concentration ACL2a - Contractor HK/2012/08 Site Office Action Level Limit Level 500 TSP Concentration (µg/m3) 400 300 200 100 07/12/2013 09/12/2013 11/12/2013 13/12/2013 15/12/2013 17/12/2013 19/12/2013 21/12/2013 23/12/2013 25/12/2013 27/12/2013 29/12/2013 31/12/2013 30/01/2014 02/01/2014 04/01/2014 06/01/2014 10/01/2014 24/01/2014 12/01/2014 16/01/2014 18/01/2014 20/01/2014 22/01/2014 26/01/2014 38/01/2014 14/01/2014 28/01/2014 Date





Appendix 6.1

Event Action Plans

Central Reclamation Phase III: Environmental Monitoring and Audit - Event and Action Plan for Air and Noise Quality

		Event and Action Plan for Air Quality								
Event	Action									
	ET Leader	IC(E)	ER	Contractor						
Action Level - Exceedance for one sample	Identify source Inform IC(E) and ER Repeat measurement to confirm finding Increase monitoring frequency to daily	Check monitoring data submitted by ET Check Contractor's working method	Notify Contractor	Rectify any unacceptable practice Amend working methods if appropriate						
Action Level - Exceedance for two or more consecutive samples	Identify source Inform IC(E) and ER Repeat measurement to confirm finding Increase monitoring frequency to daily Discuss with IC(E) and Contractor on remedial actions If exceedance continues, arrange meeting with IC(E) and ER If exceedance stops cease additional monitoring	Check monitoring data submitted by ET Check Contractor's working method Discuss with ET and Contractor on possible remedial measures Advise the ER on the effectiveness of the proposed remedial measures Supervise the implementation of remedial measures	Confirm receipt of notification of failure in writing Notify Contractor Ensure remedial measures properly implemented	Submit proposals for remedial actions to IC(E) within 3 working days of notification Implement the agreed proposals Amend proposal if appropriate						
Limit Level - Exceedance for one sample	Identify source Inform ER and EPD Repeat measurement to confirm findings Increase monitoring frequency to daily Assess effectiveness of Contractor's remedial actions and keep IC(E), EPD and ER informed of the results	Check monitoring data submitted by ET Check Contractor's working method Discuss with ET and Contractor on possible remedial measures Advise the ER on the effectiveness of the proposed remedial measures Supervise the implementation of remedial measures	Confirm receipt of notification of failure in writing Notify Contractor Ensure remedial measures properly implemented	Take immediate action to avoid further exceedance Submit proposal for remedial actions to IC(E) within 3 working days of notification Implement the agreed measures						
Limit Level - Exceedance for two or more consecutive samples	Notify IC(E), ER, Contractor and EPD Identify source Repeat measurements to confirm findings Increase monitoring frequency to daily Carry out analysis of Contractor's working procedures to determine possible mitigation to be implemented Arrange meeting with IC(E) and ER to discuss the remedial actions to be taken Assess effectiveness of Contractor's remedial actions and keep IC(E), EPD and ER informed of the results If exceedance stops, cease additional monitoring	Discuss amongst ER, ET, and Contractor on the potential remedial actions Review Contractor's remedial actions whenever necessary to assure their effectiveness and advise the ER accordingly Supervise the implementation of remedial measures	Confirm receipt of notification of failure in writing Notify Contractor In consultation with the IC(E), agree with the Contractor on the remedial measures to be implemented Ensure remedial measures properly implemented If exceedance continues, consider what portion of the work is responsible and instruct the Contractor to stop that portion of work until the exceedance is abated	Take immediate action to avoid further exceedance Submit proposals for remedial actions to IC(E) within 3 working days of notification Implement the agreed proposals Resubmit proposals if problem still not under control Stop the relevant portion of works as determined by the ER until the exceedance is abated						

<u>am</u>

Central Reclamation Phase III: Environmental Monitoring and Audit - Event and Action Plan for Air and Noise Quality

		Event and Action Plan for Noise Quality							
Event	Action								
	ET Leader	IC(E)	ER	Contractor					
Action Level is reached	Notify IC(E) and Contractor Carry out investigation Report the results of the investigation to the IC(E) and Contractor Discuss with the Contractor and formulate remedial measures	Discuss amongst ER, ET and Contractor on the potential remedial actions Review Contractor's remedial actions whenever necessary to assure their effectiveness and advise the ER accordingly Supervise the implementation of remedial measures	Confirm receipt of notification of failure in writing Notify Contractor Require Contractor to propose remedial measures for the analyzed noise problem Ensure remedial measures are properly implemented	Submit noise mitigation proposal to IC(E) Implement noise mitigation proposals					
Limit Level is reached	Notify IC(E), ER, EPD and Contractor Identify source Repeat measurement to confirm findings Carry out analysis of Contractor's working procedures to determine possible mitigation to be implemented Inform IC(E), ER and EPD the causes & actions taken for the exceedances Assess effectiveness of Contractor's remedial actions and keep IC(E), EPD and ER informed of the results If exceedance stops cease additional monitoring	Discuss amongst ER, ET and Contractor on the potential remedial actions Review Contractor's remedial actions whenever necessary to assure their effectiveness and advise the ER accordingly Supervise the implementation of remedial measures	Confirm receipt of notification of failure in writing Notify Contractor Require Contractor to propose remedial measures for the analyzed noise problem Ensure remedial measures are properly implemented If exceedance continues, consider what portion of the work is responsible and instruct the Contractor to stop that portion or work until the exceedance is abated	Take immediate action to avoid further exceedance Submit proposals for remedial actions to IC(E) within 3 working days of notification Implement the agreed proposals Resubmit proposals if problem still not under control Stop the relevant portion of works as determined by the ER until the exceedance is abated					

Appendix 6.2

Summary for Notification of Exceedance



Contract No. HK/2011/07
Wanchai Development Phase II and Central Wanchai Bypass
Sampling, Field Measurement and Testing Work (Stage 2)
Summary for Notification of Exceedance

Ref no.	Date	Tidal	Location	Parameters (Unit)	Measured	Action Level	Limit Level	Follow-up action	
		-		-					

Appendix 9.1

Complaint Log

Environmental Complaints Log

Complaint Log No.	Date of Complaint	Received From and Received By	Location of Complainant	Nature of Complaint	Outcome	Status
	-	-		•		

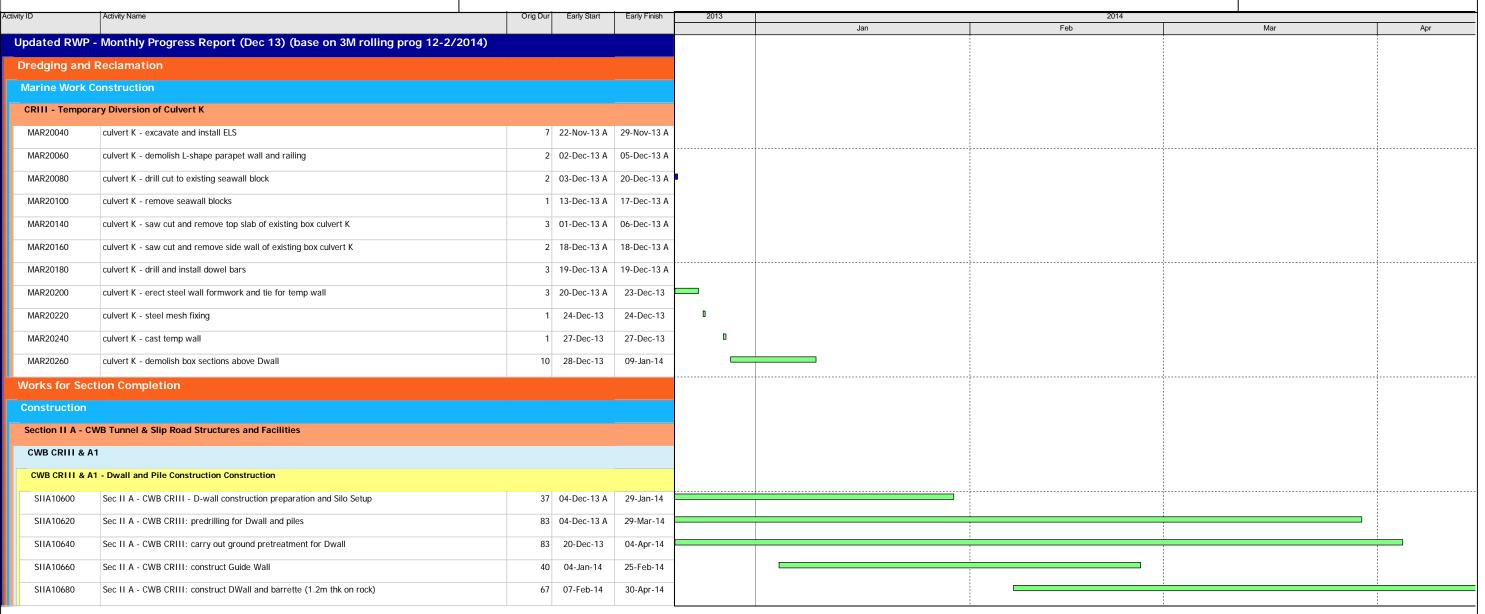
Appendix 10.1

Construction Programme of Individual Contracts



中國建築-利達聯營

CEDD Contract No. HK/2012/08 Wan Chai Development Phase II Central - Wan Chai Bypass at Wan Chai West







3 Months Rolling Programme for Works at CRIII Area (Jan 2013 to Mar 2014)

****		 11
02-Jan-14	Rev. 0	